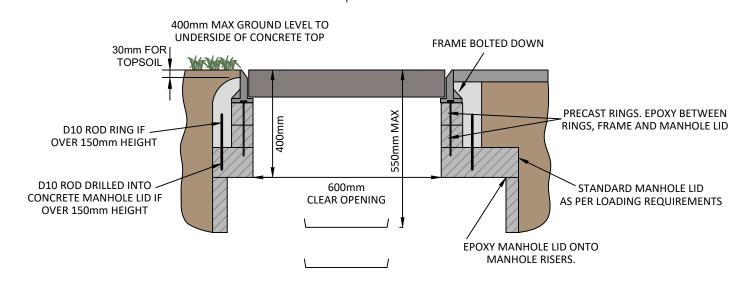
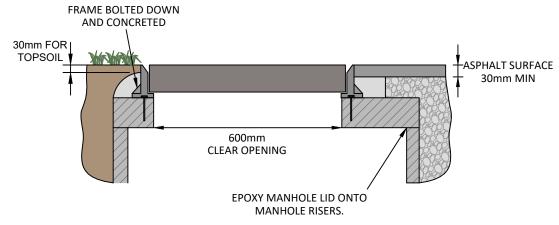


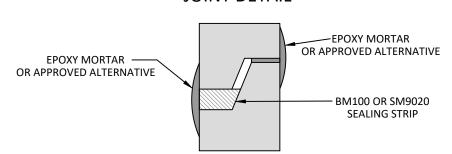
RAISED ACCESS CARRIAGEWAY

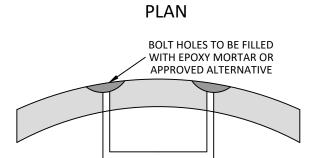
STANDARD ACCESS BERM STANDARD ACCESS CARRIAGEWAY





JOINT DETAIL





NOTE:

8-

20

- 1. MAX DISTANCE TO 1ST MANHOLE STEP FROM LID 550mm.
- 2. 300mm DISTANCE BETWEEN STEPS.
- 3. MAX DISTANCE TO STEP FROM MANHOLE BENCHING 300-450mm MAX AT BASE OF MANHOLE.
- 4. STEPS TO FINISH ABOVE BENCHING WHERE POSSIBLE.



STANDARD DETAILS

MANHOLE DETAILS

	Drawn	Designed	
	J. GOODMAN	KCDC	
	Approved	Revision Date	
	B. MAGUIRE	OCTOBER 2020	
	Scale	Drawing No.	Revision
	NOT TO SCALE	HDC-CM-008	R0

Original Sheet Size A3 [297x420]