Levin Landfill July 2021 Quarterly Groundwater, Surface Water and Leachate Monitoring Report

PREPARED FOR Horowhenua District Council | August 2021

We design with community in mind



Revision Schedule

Pov			Signature or	Typed Name (documentatio	on on file)
Rev No.	Date	Description	Prepared by	Checked by	Reviewed by	Approved by
0	18/08/2021	Draft for internal review	J. O'Brien	P. Landmark	P Heveldt	
2	26/08/2021	Final for Client	J. O'Brien	P. Landmark	P. Heveldt	R. Hulme

Quality Statement

This document has been prepared for the benefit of Horowhenua District Council. No liability is accepted by this company or any employee or sub-consultant of this company with respect to its use by any other person.

This disclaimer shall apply notwithstanding that the report may be made available to Horowhenua District Council and other persons for an application for permission or approval to fulfil a legal requirement.

PROJECT MANAGER	PROJECT TECHNICAL LEAD
R. Hulme	P. Landmark
PREPARED BY J. O'Brien	JMOMBre 18/08/2021
CHECKED BY P. Landmark (Induck 19/08/2021
P. Heveldt	20 / 08 / 2021
APPROVED FOR ISSUE BY R. Hulme	26/08/2021

PALMERSTON NORTH

118 Fitzherbert Avenue, Palmerston North 4410 PO Box 13-052, Armagh, Christchurch 8141

TEL +64 6 357 4034

STATUS Final | Project No 310101088



Table of Contents

EXE	CUTIVE SUMMARY	l
1.0	INTRODUCTION	1
2.0	GROUNDWATER AND SURFACE WATER MONITORING	1
2.1	SAMPLE ANALYSIS	1
2.2	BACKGROUND GROUNDWATER QUALITY	2
2.3	GROUNDWATER QUALITY HYDRAULICALLY DOWN-GRADIENT OF THE NEW LANDFILL	
	2.3.1 Shallow Aquifer	
2.4	IMPACT OF OLD LANDFILL ON GROUNDWATER QUALITY	7
2.4	GROUNDWATER QUALITY DOWN-GRADIENT OF THE IRRIGATION AREA	
2.6	LEACHATE EFFLUENT RESULTS	
2.0 2.7	TATANA PROPERTY DRAIN	
2.8	HOKIO STREAM	
3.0	GAS DETECTION IN MONITORING WELLS	15
4.0	DISCUSSION	16
4.1	SAMPLING QUALITY CONTROL AND ASSURANCE	16
4.2	BACKGROUND GROUNDWATER QUALITY	16
4.3	SHALLOW AQUIFER GROUNDWATER QUALITY	16
	4.3.1 Hydraulically Up-gradient from the Old Landfill16	
	4.3.2 Irrigation Area16	
	4.3.3 Hydraulically Down-gradient from the Old Landfill	
4.4	DEEP AQUIFER GROUNDWATER QUALITY	
4.5	LEACHATE EFFLUENT	
4.6	TATANA PROPERTY DRAIN	
4.7	HOKIO STREAM	
4.8	CONSENT COMPLIANCE	18
5.0	CONCLUSIONS	19
LIST	OF TABLES	
	e 2-1: Indicator Parameters	
Table	e 2-2: Background Monitoring Results for July 2021	2
	e 2-3: D-Series and E1S Monitoring Bore Results for July 2021	
	e 2-5: Results for Monitoring Bores within the Deep Aquifer for July 2021 e 2-6: Monitoring Results for Shallow Boreholes Down-Gradient from the Old	
Table	Landfill for July 2021e 2-8: Results from Monitoring Bores in the Irrigation Area for July 2021	
	e 2-9: Results from Leachate Effluent Monitoring for May, June, and July 2021	
	2-11 Tatana Drain Monitoring Results for July 2021	
	e 2-12: Hokio Stream Monitoring Results for May, June, and July 2021	

LIST OF APPENDICES



HOROWHENUA DISTRICT COUNCIL LEVIN LANDFILL JULY 2021 QUARTERLY GROUNDWATER, SURFACE WATER, AND LEACHATE MONITORING REPORT

Appendix A Site Plan

Appendix B Sampling Schedule

Appendix C Analytical Results

Appendix D Historical Results Graphs

Appendix E Gas Sampling Results at GW Bores



Executive Summary

Horowhenua District Council (HDC) is required to carry out quarterly compliance monitoring of groundwater and monthly sampling of most of the surface water monitoring locations at the Levin Landfill, as part of the conditions on Resource Consents DP6009, DP6010, DP6011 and DP102259. This report summarises the findings for the monitoring events of the period from May 2021 to July 2021, including results for:

- Background (natural) groundwater
- Landfill leachate
- Groundwater bores within the new landfill and old irrigation area
- Shallow aquifers, down-gradient of the old landfill
- The deep aquifer, and
- The Hokio Stream.

Stantec has reviewed the results of this first quarter monitoring on behalf of HDC.

Monitoring results for other aspects of the landfill operations, such as air quality/odour, stormwater and soil are reported annually, as per resource consent requirements.

Samples were collected from 26 groundwater bores, the landfill leachate at a manhole next to the leachate pond, and from five surface water sites during the period from May 2021 to July 2021 around and on the Levin Landfill. The samples were analysed for the parameters set out in Discharge Permit 6010.

The July 2021 samples were collected progressively over an 8-day period, which is just beyond the normally accepted 7 days. Meeting the sampling timeframe means that there is greater confidence in comparing results from different parts of the site.

The resource consent for the landfill (namely discharge permit 6010) contains compliance limits for the quality of deeper and shallow groundwater which are based upon the Drinking Water Standards for New Zealand – Maximum Acceptable Values (DWSNZ MAVs), Guideline Values for aesthetic determinants (DWSNZ GVs), and the ANZECC 2000 Livestock Drinking Water (ANZECC LDW) trigger values respectively. Compliance limits for surface water are based on the ANZECC 2000 Aquatic Ecosystems (ANZECC AE) 95% trigger values, as provided under the revised Resource Consent Condition approved in December 2019.

The May 2021 to July 2021 monitoring results have been assessed against these limits, where they are applicable.

Eighteen non-compliances with resource consent conditions were recorded at seven individual monitoring locations, as follows:

- For E.Coli in bore E1D (being 200 CFU/100ml, which exceeds the DWSNZ limit of Nil)
- For dissolved manganese in bore C2DD (being 0.641mg/L, which exceeds the DWSNZ MAV of 0.4mg/L)
- For dissolved lead in bore E1D (being 0.0151mg/L, which exceeds the DWSNZ Mav of 0.01mg/L)
- The dissolved aluminium concentration exceeded the ANZECC AE (95%) limit at TD1
- For TD1 the scBOD5 concentration also exceeded the ANZECC AE (95%) limit as the limit is lower than the laboratory's detection limit
- For HS1A, HS1, HS2, HS3 in all months, the Nitrate-N concentration exceeded the ANZECC AE (95%) trigger value of 0.16mg/L.
- For May 2021 at HS3, the Dissolved Aluminium concentration exceeded the ANZECC AE (95%) trigger value of 0.055mg/L.
- For June 2021 at HS1, the phenol concentration exceeded the ANZECC AE (95%) trigger value of 5mg/L.

The May 2021 to July 2021 results were also considered in the context of background water quality, both within the groundwater aquifers (shallow and deep bores) and the surface water receiving environment. For example, low pH at background bore G1S, and elevated iron concentrations in the same bore indicate that groundwater could be being impacted by up-gradient activities unrelated to the landfill operations.



HOROWHENUA DISTRICT COUNCIL LEVIN LANDFILL JULY 2021 QUARTERLY GROUNDWATER, SURFACE WATER, AND LEACHATE MONITORING REPORT

Results from a sample of leachate, taken from a manhole next to the leachate pond, were within the range of data obtained from previous monitoring events at this leachate manhole and are generally well below those recorded at typical Class 1 landfills in New Zealand. The Ammoniacal-nitrogen concentration marginally exceeded the typical range, which is slightly lower than in previous results.

Methane was detected in 16 groundwater monitoring bores in the July 2021 sampling round. This is a substantial increase compared to the last monitoring round but may be reflective of the sensitivity of the gas detection instruments being used. The highest concentration of methane was in bore D6 (0.55%) which was approximately 10% of the lower explosive limit for methane (which is 5%).

Hydrogen sulphide was detected in one groundwater monitoring bore (D5) during the July 2021 sampling round. The concentration was 0.05% (500 ppm) which is considered to be a hazardous level. This is only the second time that hydrogen sulphide has been detected in groundwater bores since measurements began in 2015. Again, this stresses the need for samplers to take precautions when sampling and to avoid inhaling gases emanating from the bores when measurements are being taken.



1.0 INTRODUCTION

Horowhenua District Council (HDC) first commissioned Stantec New Zealand (then Montgomery Watson) to carry out environmental reporting for the discharge consent monitoring undertaken at the Levin Landfill site in the early 2000s. Monitoring has been undertaken by contractors every three months at 32 locations, as required by the resource consent conditions (namely for discharge permit 6010). These sampling locations consist of 26 boreholes penetrating the sand and gravel aquifers, four surface water sampling locations within Hokio Stream, one surface sampling location along the Tatana Drain and a leachate sampling point, as shown in the Site Plan in Appendix A.

The Levin Landfill site is comprised of two landfills: one old, closed and unlined landfill and one new, lined and active landfill. The new landfill footprint is being developed in stages. The most recent stage is Stage 3C which was developed in 2017, though landfill operations are also now occurring over the top of Stages 1A, 2 and 3C.

The Levin Landfill site is located above two identified aquifers, a shallow sand aquifer and a deeper gravel aquifer. The shallow aquifer is unconfined, has a low to moderate permeability, and flows in a northerly direction. The deeper gravel aquifer is a confined to semi-confined aquifer. Horizons Regional Council hydrology staff advises that 'the general confined groundwater flow direction is towards the west'. Groundwater quality in the area is highly variable because of interaction with peat deposits that are prevalent in the area, localised effects such as from grazing activities, droppings from scavenging birds and from nitrogen-fixing plants such as gorse.

Since July 2010 groundwater has been tested for dissolved metals and nutrients, rather than for total concentrations of these parameters.

The review of the resource consent conditions was finalised in December 2019. Changes have been made to some of the surface water and groundwater monitoring conditions and HDC has acted on all of the changes. Sampling since the January 2021 sampling round has been in line with what has been done previously, but different reference parameters have been applied to assess the surface water sampling results, as required by the new consent conditions.

This report presents the results for the July 2021 quarterly monitoring round.

Please note, the laboratory detection limit for E. coli is 1 cfu/100ml; however, in the results received, results were often noted as being below detection levels at 100 cfu/100ml or 4 cfu/100ml. This is assumed to be an error and has been noted in the report as being "not detected". There were also some results reported with a concentration of 0, it is assumed this means the parameter was below the laboratory detection limit.

2.0 GROUNDWATER AND SURFACE WATER MONITORING

2.1 SAMPLE ANALYSIS

Samples were collected by Downer (a contractor to HDC) on 1 and 17 June 2021; 15,16,19, 21, and 22 July 2021.

Samples were received by the Eurofins ELS Ltd laboratory in Lower Hutt, Wellington on 23 June 2021; and 15, 16, 20, 21, 22, and 23 July 2021.

The sampling programme for April 2020 - January 2023 is summarised in the schedule in Appendix B. From July 2019, faecal coliform counts analyses have been included within the indicator and comprehensive analytical suites, as agreed by HDC with the Horizons Regional Council (HRC). This means that faecal coliform counts will be assessed more frequently throughout each year, as compared to the past monitoring regime.

Groundwater samples taken from the boreholes were analysed for the indicator suite of parameters which are outlined in Table 2-1. Surface water samples from Hokio Stream and samples of landfill leachate effluent were analysed for the indicator list of parameters. Surface water samples collected from the Tatana Property drain were analysed based on a specific parameter list that has been included in the reviewed resource consent conditions. From the April 2020 monitoring round onwards, sampling of the Tatana Drain has followed the comprehensive and indicator suites of parameters used for other surface water sampling.

Note that, following the revision of the resource consent conditions which were approved in December 2019, soluble carbonaceous BOD_5 (sc BOD_5) and soluble mercury (Hg) have each been added to the indicator and comprehensive suites of parameters, and E. coli to the comprehensive suite of parameters. The sc BOD_5 and E. coli parameters replace BOD_5 and faecal coliforms respectively. Monitoring of these additional parameters has commenced from the April 2020 sampling round.

Table 2-1: Indicator Parameters

Туре	Parameters
Characteristics	pH Electrical Conductivity (EC)
Oxygen demand	Chemical Oxygen Demand (COD), scBOD5++
Nutrients*	Nitrate nitrogen (NO₃-N), Ammoniacal- nitrogen (NH₄-N)
Metals*	Aluminium, Manganese, Mercury++, Nickel, Lead
Other elements	Boron, Chloride
Biological+	E. coli

Note:

Those chemical constituents for which concentrations were below laboratory detection limits during the reporting period have had results set at 50% of the laboratory detection limit, which is then used to calculate a median value that is used in the annual report. This is standard practice when dealing with chemical concentrations in water. However, the same rule cannot be applied for E. coli in the context of the Levin Landfill.

2.2 BACKGROUND GROUNDWATER QUALITY

The quality of the natural background water up-gradient from the landfill site is not subject to any consent conditions. However, for comparison purposes, both the ANZECC LDW trigger values and the DWSNZ guidelines were used to benchmark the quality of water up-gradient from the landfill site.

Groundwater samples are collected from the two background bores situated hydraulically up-gradient from both the new and old landfills to the southeast of the site (bores G1S and G1D, see Site Plan, Appendix A). These two bores were constructed in late 2009 to sample background water quality from the two main hydrogeological units.

The results are presented in Table 2-2.

Bore F3 is also included in the background table as it is near the southern boundary of the landfill site (and further west) and is unlikely to be impacted by landfill activities. A full laboratory report containing analytical results is presented in Appendix C.

Table 2-2: Background Monitoring Results for July 2021

Determinant	Units	DWSNZ MAV	ANZECC LDW	G1S	G1D	F3
Water level	mBGL	-	-	14.47	15	5.67
pН	-	7 to 8.5*	6 to 9	6.6	7.2	7.9
Conductivity	mS/m	-	-	53.5	28.2	21.8
COD	mg/L	-	-	63.0	18	29
scBOD5	mg/L	-	-	5.9	0.5	1.5
E. Coli	CFU/100ml	NIL	100	3.9	ND	ND
Chloride	mg/L	250*	-	119.0	32.2	19.2
Nitrate-N	mg/L	11.3	90.3	0.02	0.005	1.15

^{*}Analyses performed for nutrients and metals are for dissolved rather than total concentrations.

^{**}Selected bores as per stormwater consent 102559

⁺Faecal coliforms added from July 2019 onwards (see Appendix B)

⁺⁺Soluble carbonaceous BOD5 (scBOD5) and Soluble Mercury added as per revised consent conditions for Discharge Permit 6010, December 2019

Determinant	Units	DWSNZ MAV	ANZECC LDW	G1S	G1D	F3
Ammoniacal-N	mg/L	1.17	-	0.05	0.08	0.005
Sodium	mg/L	200*	-	80.5	n/r	25.7
Dissolved Aluminium	mg/L	0.1*	5	0.077	0.009	0.007
Dissolved Boron	mg/L	1.4	5	0.02	0.05	0.015
Dissolved Iron	mg/L	0.2*	-	2.68	n/r	0.005
Dissolved Lead	mg/L	0.01	0.1	0.0004	0.0021	0.00025
Dissolved Manganese	mg/L	0.4	-	0.0546	0.0602	0.00025
Dissolved Mercury	mg/L	0.007	0.002	0.0004	0.00025	0.00025
Dissolved Nickel	mg/L	0.08	1	0.0007	0.00025	0.00025

Notes:

All '<' values have been reported as half the detection limit for statistical purposes and are expressed in italics

'ND' indicates where E. coli were not detected

n/r - not required to be tested during this monitoring period

Values which exceeded the DWSNZ MAV are shown in bold

The results in Table 2-2 indicate that bores G1D and F3 contain groundwater that had concentrations of all monitored parameters within the ANZECC LDW trigger values and DWSNZ limits during the July 2021 monitoring round. While bore G1S also shows concentrations of the parameters within the ANZECC LDW trigger values, there are exceedances of the DWSNZ limits.

Bore G1S has concentrations of: pH below the range of DWSNZ limits; dissolved iron (2.68mg/L) which exceeds the DWSNZ limit of 0.2 mg/L; and E. coli (3.9 CFU/100ml) which exceeds the DWSNZ limit of Nil. However, these results are not considered to be an issue as they are within historical ranges and are not considered to be the result of landfill activities.

2.3 GROUNDWATER QUALITY HYDRAULICALLY DOWN-GRADIENT OF THE NEW LANDFILL

Monitoring is carried out within the two main hydrogeological units for bores hydraulically up-gradient of the old landfill and hydraulically down-gradient of the new landfill respectively.

2.3.1 Shallow Aquifer

Bores D1, D2, D3(r), D4, D5, D6, and E1S (Refer to Site Plan, Appendix A) are located hydraulically up-gradient of the old landfill, but down-gradient of the new landfill. This means they are not influenced by potential leaching from the old landfill and can act as a warning system for any leaching from the new landfill. Borehole D4 is likely to show evidence of any leaching from the new landfill. Borehole D5 is located at the south-western corner of the site and is expected to provide an indication of shallow background groundwater quality because it is unlikely to be influenced by either landfill. It is unlikely that leachate from the new landfill will significantly affect groundwater quality due to the leachate collection system which is in place at the new landfill; however, these bores would still give early warning of any potential problems.

The results from the July 2021 monitoring round for most of these bores are presented in Table 2-3. Results for Bore D3(r) were not received, most likely because the old D3(r) bore had been disestablished and a new one commissioned next to the access road and this may have been occurring when sampling was being undertaken in July. The results have been compared with the ANZECC LDW trigger values as per the consent conditions. The full laboratory report is included in Appendix C.

There were no exceedances of the resource consent conditions during the July 2021 monitoring round.

^{*}denotes guideline values for aesthetic determinants (G.V.)

[#] copper trigger values range from 0.4 mg/L for sheep, up to 5 mg/L for poultry

HOROWHENUA DISTRICT COUNCIL LEVIN LANDFILL JULY 2021 QUARTERLY GROUNDWATER, SURFACE WATER, AND LEACHATE MONITORING REPORT

Table 2-3: D-Series and E1S Monitoring Bore Results for July 2021

Determinant	Units	ANZECC LDW	D1	D2	D3(r)	D4	D5	D6	E1S
Water level	mBGL	-	17.1	21.59	Not received	8.4	10.23	16.59	11.6
pH	-	6 to 9	7.8	6.8	Not received	7.0	7.0	6.9	7.1
Conductivity	mS/m	-	44.3	41.4	Not received	29.6	30.5	40.4	25.8
COD	mg/L	-	7.5	16	Not received	16	2,820	7.5	19
scBOD5	mg/L	-	3	5.9	Not received	3	3	3	3
E-Coli	CFU/100ml	100	ND	3.9	Not received	ND	ND	ND	ND
Chloride	mg/L	-	32.4	33.5	Not received	35.6	29.4	22.6	26.6
Nitrate-N	mg/L	90.3	9.68	0.005*	Not received	0.005	1.34	17.5	0.005
Ammoniacal-N	mg/L	-	0.005	0.52	Not received	0.25	0.005	0.005	0.19
Sodium	mg/L	-	n/r	36.6	n/r	31.9	n/r	n/r	27.5
Dissolved Aluminium	mg/L	5	0.001	0.017	Not received	0.002	0.004	0.001	0.007
Dissolved Boron	mg/L	5	0.05	0.05	Not received	0.03	0.04	0.04	0.015
Dissolved Iron	mg/L	-	n/r	18	n/r	0.71	n/r	n/r	4.93
Dissolved Lead	mg/L	0.1	0.00025	0.0008	Not received	0.00025	0.00025	0.00025	0.0008
Dissolved Manganese	mg/L	-	0.00025	0.41	Not received	0.213	0.0071	0.00025	0.242
Dissolved Mercury	mg/L	0.002	0.00025	0.0004	Not received	0.00025	0.00025	0.00025	0.00025
Dissolved Nickel	mg/L	1	0.00025	0.0004	Not received	0.00025	0.00025	0.00025	0.0007

HOROWHENUA DISTRICT COUNCIL LEVIN LANDFILL JULY 2021 QUARTERLY GROUNDWATER, SURFACE WATER, AND LEACHATE MONITORING REPORT

Notes:

All `<' values have been reported as half the detection limit for statistical purposes and are expressed in italics

copper trigger values range from 0.4 mg/L for sheep, up to 5 mg/L for poultry

'ND' indicates where E. coli were not detected

n/r – not required to be tested during this monitoring period

* Value was noted as '0' in results received, however it is assumed it indicates the concentration was below the laboratory detection limit.

2.3.2 Deep Gravel Aquifer

Bores E1D, C2DD, E2D and Xd1 all penetrate the deeper gravel aquifer. Deep groundwater flow is assumed to be towards the northwest.

Boreholes E2D and C2DD are located to the north-northwest of both the landfills and are therefore considered to be hydraulically down gradient of both landfills.

Borehole E1D is located to the southwest of the old landfill and it is therefore considered that this bore would be unlikely to be affected by either landfill.

Bore Xd1 was installed in late 2020 as a requirement of the reviewed resource consent conditions (December 2019). It is located on the western boundary of the site and slightly downstream of the old landfill.

Results for the July 2021 compliance monitoring round are presented in Table 2-5. The results have been compared with the DWSNZ as per the requirements of discharge consent 6010. The full laboratory report is included in Appendix C.

Table 2-4: Results for Monitoring Bores within the Deep Aquifer for July 2021

Determinant	Units	DWSNZ MAV	E1D	C2DD	E2D	Xd1
Water level	mBGL	-	11.46	2.56	4.9	3.08
pН	-	7 to 8.5*	7.7	7.6	7.7	7.6
Conductivity	mS/m	-	43.6	55.3	44.2	53.8
COD	mg/L	-	75	18	7.5	34
scBOD5	mg/L	-	3	3	3	3
E-Coli	CFU/100ml	NIL	200	ND	ND	ND
Chloride	mg/L	250*	40.4	42.3	40.7	57.2
Nitrate-N	mg/L	11.3	0.005	0.005	0.005	0.005
Ammoniacal-N	mg/L	1.17	0.28	0.35	0.26	0.39
Sodium	mg/L	200*	36.6	n/r	n/r	n/r
Dissolved Aluminium	mg/L	0.1*	0.006	0.001	0.001	0.001
Dissolved Boron	mg/L	1.4	0.05	0.07	0.06	0.07
Dissolved Iron	mg/L	0.2*	0.19	n/r	n/r	n/r
Dissolved Lead	mg/L	0.01	0.0151	0.00025	0.00025	0.00025
Dissolved Manganese	mg/L	0.4	0.280	0.641	0.405	0.486
Dissolved Mercury	mg/L	0.007	0.00025	0.00025	0.00025	0.00025
Dissolved Nickel	mg/L	0.08	0.0007	0.00025	0.00025	0.00025

Notes:

Bold - denotes an exceedance of the relevant DWSNZ (2008) standard

All `<' values have been reported as half the detection limit for statistical purposes and are expressed in italics

n/r - not required to be tested during this monitoring period

'ND' indicates where E. coli were not detected

There were three exceedances of the DWSNZ limits in samples from the deep gravel aquifer during the July 2021 monitoring round, as follows:

- For E.Coli in bore E1D which exceeded the DWSNZ MAV of Nil. This is a significant increase from the previous monitoring round which was below the laboratory detection limit. This should be monitored in future reports to determine if this is an outlier or representative of an overall trend.
- For dissolved manganese in bore C2DD which exceeded the DWSNZ MAV of 0.4mg/L

^{*} denotes guideline values for aesthetic determinants (G.V.)

HOROWHENUA DISTRICT COUNCIL LEVIN LANDFILL JULY 2021 QUARTERLY GROUNDWATER, SURFACE WATER, AND LEACHATE MONITORING REPORT

For dissolved lead in bore E1D which exceeded the DWSNZ MAV of 0.01mg/L. While this is only a marginal
exceedance of the limits, it is a significant increase from the previous monitoring round for which the result was
below the laboratory detection limit. This should be monitored in future reports to determine if this is an outlier or
representative of an overall trend.

Please note, the manganese exceedance at bore C2DD is within the historical range of concentrations observed.

2.4 IMPACT OF OLD LANDFILL ON GROUNDWATER QUALITY

Water sampling is carried out to characterise the groundwater quality in a series of shallow bores situated hydraulically down-gradient from the old unlined landfill.

The Series B boreholes are located within 50 m of the old landfill in a line along its northern edge.

The Series C boreholes are located further down the hydraulic gradient from the old landfill towards Hokio Beach Road to detect whether leachate is moving off site.

Borehole E2S is located northwest of the old landfill to detect any leachate moving directly towards the nearest house down-stream of the site.

Bore G2S was installed in late 2009 and is located to the north of the landfill site, hydraulically down-gradient of the old landfill by Hokio Road and the entrance road to the landfill.

Bores Xs1 and Xs2 are located along Hokio Beach Road, within the road reserve. Bore Xs1 is adjacent to Tatana's property and bore Xs2 is next to the driveway leading to a Council-owned property. Bore Xs2 is considered to be hydraulically upgradient of the old landfill (See Site Plan, Appendix A).

The results from the July 2021 consent monitoring round for these bores are presented in Table 2-6 and have been compared with the ANZECC LDW trigger values as per the requirements of discharge consent 6010. The full laboratory report is included in Appendix C.

There were **no exceedances of the ANZECC LDW trigger values during the July 2021** monitoring round. Therefore, these results show full compliance with the resource consent conditions.

HOROWHENUA DISTRICT COUNCIL LEVIN LANDFILL JULY 2021 QUARTERLY GROUNDWATER, SURFACE WATER, AND LEACHATE MONITORING REPORT

Table 2-5: Monitoring Results for Shallow Boreholes Down-Gradient from the Old Landfill for July 2021

Determinant	Units	ANZECC LDW	E2S	B1	B2	В3	C1	C2	C2DS	G2S	Xs1	Xs2
Water level	mBGL	-	5.8	1.19	1.49	0.26	0.26	0.32	2.3	2.31	0.49	2.37
pН	-	6 to 9	7.8	7.0	6.9	7.5	7.0	7.3	7.2	6.7	6.6	6.8
Conductivity	mS/m	-	33.1	185	185	254	99.9	228	105	222	91.4	21.2
COD	mg/L	-	7.5	92	98	369	43	132	89	89	64	7.5
scBOD5	mg/L	-	3	3	3	3	3	3	3	3	3	3
E-Coli	CFU/100ml	100	ND	20	12							
Chloride	mg/L	-	39.8	263	122	154	128	127	66.5	481	54.6	18.0
Nitrate-N	mg/L	90.3	0.005	6.85	27.3	0.05	0.05	0.05	0.05	0.05	0.05	0.37
Ammoniacal-N	mg/L	-	0.32	10.1	33.5	174	1.97	149	1.28	0.02	10.5	0.07
Sodium	mg/L	-	30.9	n/r								
Dissolved Aluminium	mg/L	5	0.001	0.007	0.011	0.005	0.013	0.018	0.003	0.005	0.010	0.015
Dissolved Boron	mg/L	5	0.015	1.38	1.67	1.23	0.84	1.66	0.87	1.05	0.09	0.06
Dissolved Iron	mg/L	-	0.04	n/r								
Dissolved Lead	mg/L	0.1	0.00025	0.00025	0.00025	0.00025	0.00025	0.00025	0.00025	0.00025	0.00025	0.00025
Dissolved Manganese	mg/L	-	0.239	8.53	2.47	2.59	0.279	0.0411	1.52	0.272	1.60	0.107
Dissolved Mercury	mg/L	0.002	0.00025	0.00025	0.00025	0.00025	0.00025	0.00025	0.00025	0.00025	0.00025	0.00025
Dissolved Nickel	mg/L	1	0.00025	0.0041	0.0027	0.0091	0.0009	0.0043	0.0025	0.0035	0.0008	0.00025

Notes:

All '<' values have been reported as half the detection limit for statistical purposes and are expressed in italics

n/r – not required to be tested during this monitoring period

copper trigger values range from 0.4 mg/L for sheep, up to 5 mg/L for poultry

'ND' indicates where E. coli were not detected

2.5 GROUNDWATER QUALITY DOWN-GRADIENT OF THE IRRIGATION AREA

The F-series boreholes intersect the shallow aquifer down-gradient of the area that was used to irrigate leachate from 2004 to October 2008. All leachate is now pumped to the Levin Wastewater Treatment Plant. The F1 borehole is located within the area where leachate from the new landfill was irrigated. The F2 and F3 boreholes are in an area that was set aside for leachate irrigation but was never used as such. It is expected that bores F2 and F3 would therefore be representative of background groundwater quality.

The results from the F series boreholes are presented in Table 2-8 and have been compared with the ANZECC LDW trigger values, as per discharge consent 6010. The full laboratory report is included in Appendix C.

There were no exceedances of the resource consent conditions during the July 2021 monitoring round.

Table 2-6: Results from Monitoring Bores in the Irrigation Area for July 2021

Determinant	Units	ANZECC LDW	F1	F2	F3
Water level	mBGL	-	Not received	3.21	Not received
pН	-	6 to 9	6.8	7	7.9
Conductivity	mS/m	-	47.8	21.8	21.8
COD	mg/L	-	28	14.99	29
scBOD5	mg/L	-	3	5.9	1.5
E-Coli	CFU/100ml	100	ND	3.9	ND
Chloride	mg/L	-	48.2	23.3	19.2
Nitrate-N	mg/L	90.3	0.67	0.13	1.15
Ammoniacal-N	mg/L	-	0.005	0.005*	0.005
Sodium	mg/L	-	n/r	n/r	25.7
Dissolved Aluminium	mg/L	5	0.005	0.003	0.007
Dissolved Boron	mg/L	5	0.03	0.04	0.015
Dissolved Iron	mg/L	-	n/r	n/r	0.005
Dissolved Lead	mg/L	0.1	0.00025	0.0004	0.00025
Dissolved Manganese	mg/L	-	0.0161	0.0252	0.00025
Dissolved Mercury	mg/L	0.002	0.00025	0.0004	0.00025
Dissolved Nickel	mg/L	1	0.0008	0.0004	0.00025

Notes:

All `<' values have been reported as half the detection limit for statistical purposes and are expressed in italics

2.6 LEACHATE EFFLUENT RESULTS

Leachate effluent from the landfill is not subject to any water quality consent conditions. However, for comparison purposes, typical leachate characteristics for landfills, as published by the Waste Management Institute New Zealand (*Technical Guidelines for Disposal to Land*, August 2018, WasteMINZ), have been compared against the leachate quality monitoring results (Table 2-9). The full laboratory report is included in Appendix C. Table 2-9 shows that the concentrations of monitored parameters for leachate effluent samples collected in May, June, and July 2021 were mostly within the typical ranges to be expected for this type of landfill. The result for Ammonia-N in May 2021 was slightly above the maximum range value, however, they are in line with historical results and are not considered to be an issue.

n/r - not required to be tested during this monitoring period

[#] copper trigger values range from 0.4 mg/L for sheep, up to 5 mg/L for poultry

^{&#}x27;ND' indicates where E. coli were not detected

^{*} Value was noted as '0' in results received, however it is assumed it indicates the concentration was below the laboratory detection limit.

It is noted that not all parameters were reported on for July 2021, most likely because the testing instructions given to the laboratory referred only to the indicator suite of parameters, instead of the comprehensive suite required for some sampling sites, such as the leachate pond and Hokio Stream sampling sites.

It is also noted that the leachate effluent is sent to Levin WWTP for treatment.

Table 2-7: Results from Leachate Effluent Monitoring for May, June, and July 2021

Determinant	Units	Typical Leachate Characteristics* (range)	Мау	June	July
рН		5.9 - 8.5	7.9	8	7.6
Suspended Solids	mg/l	-	30	21	Not received
Phenol	mg/L	-	0.025	0.025	Not received
VFA	mg/L	-	2.5	25	Not received
TOC	mg/L	-	931	589	Not received
Alkalinity	mg CaCO ₃ /L	-	7000	5710	Not received
Conductivity	mS/m	308 – 27,900	1690	1410	930
COD	mg/L	84 – 5,090	4980	4970	1,730
scBOD5	mg/L	-	134	66	70
E-Coli	CFU/100mL	-	390	200	500
Chloride	mg/L	45 – 2,584	1350	1130	876
Nitrate-N	mg/L	-	0.5	10.4	17.1
Sulphate	mg/L	-	74.8	137	Not received
Ammonia-N	mg/L	3.4 – 1,440	1460	1200	720
Hardness	mg CaCO ₃ /L	-	520	595	Not received
Calcium	mg/L	-	109	124	Not received
Magnesium	mg/L	-	60.2	68.90	Not received
Potassium	mg/L	-	746	1200	Not received
Sodium	mg/L	50 – 4,000**	1120	1200	Not received
D.R. Phosphorus	mg/L	-	15.2	10.6	Not received
Dissolved Aluminium	mg/L	-	0.964	1.07	0.327
Dissolved Arsenic	mg/L	-	0.407	0.684	Not received
Dissolved Boron	mg/L	0.54 – 20.1	6.94	16.8	4.57
Dissolved Cadmium	mg/L	-	0.001	0.0001	Not received
Dissolved Chromium	mg/L	-	1.060	1.1	Not received
Dissolved Copper	mg/L	-	0.0176	0.0375	Not received
Dissolved Iron	mg/L	1.6 – 220	4.09	5.34	Not received
Dissolved Lead	mg/L	0.001 - 0.42	0.0025	0.0064	0.0027
Dissolved Manganese	mg/L	0.3 - 45***	1.3	1.92	1.08
Dissolved Mercury	mg/L	0.2 - 50	0.0025	0.00025	0.00025
Dissolved Nickel	mg/L	0.02 – 2.05**	0.134	0.211	0.0743
Dissolved Zinc	mg/L	-	0.086	0.21	Not received

Notes:

^{*} for Class 1-type landfills, Table 5-5, p82, Technical Guidelines for Disposal to Land, WasteMINZ August 2018 (same as Table 4.2 of the CAE Landfill Guidelines 2000, but corrections made to Table 5-5 in line with Table 4.2)

^{**}Data taken from Table 5-4, p81 of the same guideline, for parameters for which no differences in concentrations between the phases of landfill development could be observed

^{***}Data taken from Table 5-4, p81 of the same guideline, for parameters during the methanogenic phase

All '<' values have been reported as half the detection limit for statistical purposes and are expressed in italics

2.7 TATANA PROPERTY DRAIN

A drain is located on the Tatana property (see Site Plan in Appendix A). Since July 2015 HDC has agreed to sample surface water from this drain for a selection of parameters that were set by HRC. Four sampling points were selected to represent the top of the drain (SW1), middle of the drain (SW2 and SW3) and lower drain (SW4).

The revised consent conditions reduced the extent of sampling to a single location. This is known as 'TD1' and is the same sampling location as for the previously denoted 'SW3'.

Results from the July 2021 sampling round are presented in Table 2-11 and have been compared with the ANZECC AE¹ 95% trigger values, as per the revised resource consent conditions.

Table 2-8 Tatana Drain Monitoring Results for July 2021

Determinant	Units	ANZECC AE (95%)	TD1 (formerly SW3)
pН	-	-	7.1
Conductivity	mS/m	-	40.4
COD	mg/L	-	81
scBOD5	mg/L	2	3
E-Coli	CFU/100ml	-	48
Chloride	mg/L	-	61.6
Nitrate-N	mg/L	0.16	0.08
Ammoniacal-N	mg/L	2.1	0.63
Dissolved Aluminium	mg/L	0.055	0.064
Dissolved Boron	mg/L	-	0.11
Dissolved Lead	mg/L	0.0034	0.00025
Dissolved Manganese	mg/L	1.9	0.0868
Dissolved Mercury	mg/L	0.0006	0.00025
Dissolved Nickel	mg/L	0.011	0.0011

Notes:

Bold – denotes an exceedance of the ANZECC AE 95% protection level trigger values

All '<' values have been reported as half the detection limit for statistical purposes and are expressed in italics

 $\mbox{\ensuremath{n/r}}-\mbox{\ensuremath{not}}$ required to be tested during this monitoring period

There were two exceedances of the resource consent conditions in a sample from the Tatana Drain property at TD1 during the July 2021 sampling round. The dissolved aluminium concentration of 0.064mg/L was marginally above the ANZECC AE 95% trigger value of 0.055mg/L and was at the higher level of historical results.

The concentration for scBOD5 of 3mg/L also exceeded the ANZECC AE (95%) trigger value of 2mg/L. This is not considered an issue however, as the result for scBOD5 was below the detection limit of 6 and has been depicted as 3 in italics. Therefore, this apparent exceedance of the trigger value is misleading.

Previously, Ammoniacal-N was noted as exceeding the ANZECC AE (95%) limit and showing a sudden change compared to previous results. It is noted that the concentrations in the April and July 2021 sampling rounds were below the ANZECC AE (95%) limit and significantly lower than historical ranges. The cause of these significant concentration fluctuations is not known and this matter should be kept under observation in subsequent reports.

2.8 HOKIO STREAM

Surface water grab samples are obtained from Hokio Stream at sites HS1A, HS1, HS2 and HS3 (refer to Appendix A) to investigate whether groundwater containing leachate is having an adverse environmental effect on the stream. Sites

¹Australian and New Zealand Guidelines for Fresh and Marine Water Quality - Aquatic Ecosystems (AE), Australian and New Zealand Environment and Conservation Council (ANZECC), Canberra, Australia, 2000

HS1A and HS1 are situated up-stream of the old landfill, HS2 is situated alongside the old landfill and up-stream of the Tatana Property Drain discharge, and HS3 is located approximately 50m down-stream of the landfill site property boundary and the Tatana Property Drain discharge. Samples from these monitoring locations on Hokio Stream are analysed for a comprehensive suite of parameters every month (as shown in Appendix B).

Results from the May, June, and July 2021 sampling rounds are presented in Table 2-12 and have been compared with the ANZECC AE 95% trigger values, as per the revised resource consent conditions.

Monitoring for scBOD5 and soluble mercury concentrations has now been added as per the revised Resource Consent conditions.

The revised conditions have been recently implemented and monitoring of these additional parameters and at the new location commenced during the April 2020 monitoring round.

It is noted that results were only received for all indicator suite of parameters for the July surface water monitoring round, whilst the July monitoring results were not provided at all for surface water sampling site HS1.

Table 2-9: Hokio Stream Monitoring Results for May, June, and July 2021

			Consent Trigger		HS1A (new)			HS1			HS2			HS3	
Determinant	Units	ANZECC AE (95%)	Values (Table C1)	May	June	July	May	June	July	May	June	July	May	June	July
рН	-	-	-	7.5	7.7	7.4	7.6	7.7	Not received	7.5	7.7	7.3	7.5	7.7	7.4
Suspended Solids	mg/l	-	-	58	112	Not received	56	12	Not received	60	14	Not received	400	9.0	Not received
Phenol	mg/L	0.320	-	0.025	0.025	Not received	0.025	5	Not received	0.025	0.025	Not received	0.025	0.04	Not received
VFA	mg/L	-	-	2.5	2.5	Not received	2.5	2.5	Not received	2.5	2.5	Not received	2.5	4.9	Not received
TOC	mg/L	-	-	8.5	4.4	Not received	7.9	0.025	Not received	7.8	4.6	Not received	49.7	4.7	Not received
Alkalinity	mg CaCO3/L	-	-	65	53	Not received	67	56	Not received	67	56	Not received	65	57.0	Not received
Conductivity	mS/m	-	-	24.8	23.8	20.6	25	24.2	Not received	25.7	24.6	20.8	26.1	24.5	20.9
COD	mg/L	-	-	40	7.5	18	29	7.5	Not received	44	7.5	16	67	14.99	7.5
scBOD5	mg/L	2	Monthly Ave. 2	BDL	BDL	BDL	BDL	BDL	Not received	BDL	BDL	BDL	BDL	0.9	BDL
E-Coli	CFU/100ml	-	-	580	110	180	740	110	Not received	600	140	210	810	120.0	190
Chloride	mg/L	-	-	24.5	23.5	20.6	24.5	24.4	Not received	26.9	24.7	22.2	25.8	24.6	21.6
Nitrate-N	mg/L	0.16	0.16	0.420	0.66	1.25	0.42	0.65	Not received	0.5	0.78	1.27	0.5	0.76	1.27
Sulphate	mg/L	-	-	10.1	18.3	Not received	28.4	18.4	Not received	10.5	18.2	Not received	14.3	18.2	Not received
Ammoniacal-N	mg/L	2.1	Max. 2.1 Ave. 0.400	0.750	0.005	0.09	0.8	0.01	Not received	0.79	0.09	0.17	0.73	0.03	0.12
Hardness	mg CaCO3/L	-	-	65	58	Not received	65	62	Not received	69	63	Not received	72	64.0	Not received
Calcium	mg/L	-	-	13.9	12.8	Not received	14	13.7	Not received	14.9	14	Not received	16.2	14.3	Not received
Magnesium	mg/L	-	-	7.35	6.22	Not received	7.36	6.67	Not received	7.81	6.73	Not received	7.67	6.95	Not received
Potassium	mg/L	-	-	3.19	2.93	Not received	3.18	3.24	Not received	3.85	3.25	Not received	3.64	3.12	Not received
Sodium	mg/L	-	-	18.6	19	Not received	18.7	19.2	Not received	20.1	21.2	Not received	20.5	21.5	Not received
D.R. Phosphorus	mg/L	-	-	0.042	0.01	Not received	0.047	0.01	Not received	0.063	0.011	Not received	0.017	0.012	Not received
Dissolved Aluminium	mg/L	0.055	Med. 0.055	0.014	0.005	0.021	0.016	0.008	Not received	0.009	0.004	0.024	0.413	0.004	0.027
Dissolved Arsenic	mg/L	0.024	Med. 0.024	0.0005	0.0005	Not received	0.0005	0.0005	Not received	0.0005	0.0005	Not received	0.0005	0.0005*	Not received
Dissolved Boron	mg/L	0.370	-	0.06	0.05	0.05	0.06	0.05	Not received	0.06	0.05	0.05	0.06	0.06	0.05
Dissolved Cadmium	mg/L	0.0002	Med. 0.0002	0.0001	0.0001	Not received	0.0001	0.0001	Not received	0.0001	0.0001	Not received	0.0001	0.0001	Not received
Dissolved Chromium (VI)	mg/L	0.001	-	0.0005	0.0005	Not received	0.0005	0.0005	Not received	0.0005	0.0005	Not received	0.0005	0.0005*	Not received
Dissolved Copper	mg/L	0.0014	Med. 0.0014	0.001	0.001	Not received	0.0007	0.0014	Not received	0.0007	0.0009	Not received	0.0008	0.001	Not received
Dissolved Iron	mg/L	-	-	0.067	0.019	Not received	0.048	0.016	Not received	0.067	0.02	Not received	0.727	0.022	Not received
Dissolved Lead	mg/L	0.0034	Med. 0.0034	0.00025	0.00025	0.00025	0.00025	0.00025	Not received	0.00025	0.00025	0.00025	0.0006	0.0004	0.00025
Dissolved Manganese	mg/L	1.9	-	0.0265	0.0125	0.0112	0.0231	0.0165	Not received	0.0444	0.0231	0.0083	0.0586	0.0217	0.0123
Dissolved Mercury	mg/L	0.0006	Med. 0.0006	0.00025	0.00025	0.00025	0.00025	0.00025	Not received	0.00025	0.00025	0.00025	0.00025	0.0004	0.00025
Dissolved Nickel	mg/L	0.011	Med. 0.011	0.00025	0.00025	0.00025	0.00025	0.0006	Not received	0.00025	0.00025	0.00025	0.00025	0.0004	0.00025
Dissolved Zinc	mg/L	0.008	Med. 0.008	0.004	0.001	Not received	0.001	0.004	Not received	0.001	0.01	Not received	0.002	0.002	Not received

Notes:

NR = Not reported

BDL = Below detection limit

Bold – denotes an exceedance of the ANZECC AE 95% protection level trigger values

All `<' values have been reported as half the detection limit for statistical purposes and are expressed in italics

^{*} Value was noted as '0' in results received, however it is assumed it indicates the concentration was below the laboratory detection limit

There were **thirteen exceedances** of the resource consent conditions in samples from the Hokio Stream during the May, June, and July 2021 sampling rounds. These are summarised as follows:

- For all months and sampling locations, the Nitrate-N concentration exceeded the ANZECC AE (95%) trigger value of 0.16mg/L.
- For May 2021 at HS3, the Dissolved Aluminium concentration exceeded the ANZECC AE (95%) trigger value of 0.055mg/L.
- For June 2021 at HS1, phenol exceeded the ANZECC AE (95%) trigger value of 5.

Please note that using the method of halving results below detection limits, the scBOD5 concentrations for May and July 2021 at HS1A, HS2, and HS3 are 3 mg/L. By representing this result as 3mg/L it would suggest there is an exceedance of the ANZECC AE (95%) trigger value of 2 mg/L which is not accurate. Therefore, these results for scBOD5 have been represented in Table 2-12 as BDL.

Overall, the differences between the sites are marginal and there is little to no change in concentrations between upstream and downstream sites. An exception is the Nitrate-N concentration which shows an increasing trend at all the sites.

For some parameters there may be an apparent decreasing trend downstream but this is not consistent over all parameters and may even increase slightly for some parameters. Therefore, this suggests that any influence found is likely to be the result of upstream sources and not the old (closed) landfill.

3.0 GAS DETECTION IN MONITORING WELLS

Condition 4 of Discharge Permit 6011 requires that: "...groundwater monitoring wells shall be sampled for landfill gas when groundwater samples are taken from the wells. As a minimum, sampling shall be undertaken for methane, carbon dioxide and oxygen..."

In the past, gas monitoring results were reported in the Annual Report. A recommendation of the 2019-2020 Annual Report was that this should be done every quarter so that if any results are unusually high, appropriate action can be undertaken, including putting safeguards in place at bores.

Appendix E summarises the results of gas testing undertaken on 9 June, 13 July, and 14 July 2021.

Out of the 29 groundwater monitoring bores:

- Methane was detected in 14 bores. The highest recorded level was 0.55% in bore D6. This is about 10% of the lower explosive limit which is not considered to be a dangerous level but reinforces the need for people to take necessary precautions generally applicable to landfill sites when conducting sampling.
- Hydrogen sulphide was detected at one bore (D5). The concentration measured was 0.05% (500 ppm) which is considered to be a hazardous level. This is only the second time that hydrogen sulphide has been detected in groundwater bores since measurements were started in 2015. Again, this stresses the need for samplers to take precautions when sampling and to avoid inhaling gases from the bores when measurements are being taken.

This is a substantial change compared to the last quarter monitoring round where methane was reported as being detected in a single groundwater monitoring bore. It is however similar to the quarterly report prior to that one which reported methane being detected in 20 groundwater bores. This substantial change between quarters will be observed closely at the next monitoring round to see if it continues. It is possible that the difference is related to the sensitivity of the instruments used in detecting gases and it is recommended that Downer be asked to ensure that a consistent approach is applied for each sampling round.

The possibility of encountering methane in groundwater bores endorses the need for appropriate health and safety measures to be adopted during monitoring, as is the case for the landfill gas extraction wells. No smoking should be permitted by personnel who undertake the groundwater sampling when in the vicinity of the groundwater wells, or in fact anywhere else on the site.

DISCUSSION 4.0

4.1 SAMPLING QUALITY CONTROL AND ASSURANCE

The landfill extends over a significant area and there are many sampling locations. However, it is important that the time span of the sampling period is kept as short as possible because a sampling period that is too long may make comparisons of results between rounds and individual monitoring locations less valid. This current monitoring round was carried out over an 8-day period between 15 July 2021 and 22 July 2021. This is a longer timespan than the previous monitoring round which was 4 days. This monitoring period is only marginally outside the recommended timeframe (i.e., obtaining all samples within 7 days) and the results can therefore be interpreted with reasonable certainty.

4.2 BACKGROUND GROUNDWATER QUALITY

Water quality from the natural background groundwater up-gradient from the landfill site is not subject to any consent conditions.

Results since 2010 for the background bores indicate that low pH values are representative of background water quality in the shallow sand aquifer (G1S) and, during the July 2021 monitoring round, the pH level (6.6) was slightly below the guideline level of 7 prescribed by DWSNZ MAV. The deeper gravel aquifer (G1D) had a pH that was slightly higher at 7.2.

Dissolved iron concentrations have fluctuated considerably at both the G1S and G1D bores since monitoring began and are occasionally above the DWSNZ GV. During the July 2021 sampling round, the iron concentration at G1S (2.68 mg/L) exceeded the DWSNZ GV of 0.2 mg/L but was still within the historical results range recorded at these bores. Elevated iron concentrations in groundwater are likely to be related to hydrogeological conditions found at the site and this phenomenon is common in groundwater in this area.

During the July 2021 sampling round, E coli concentrations at G1S exceeded DWSNZ MAV, with a value of 3.9 CFU/100ml being recorded.

The monitoring results suggest that the quality of background groundwater may be being impacted by local ground conditions and/or activities up-gradient of the landfill. Background bore G1S consistently records elevated concentrations of a range of parameters and therefore may not be suitable to use as a yardstick of background water quality in the future.

SHALLOW AQUIFER GROUNDWATER QUALITY 4.3

4.3.1 Hydraulically Up-gradient from the Old Landfill

Sampling results from the July 2021 monitoring round show that water quality in the shallow monitoring bores hydraulically up-gradient from the old landfill complies with the discharge consent conditions.

Irrigation Area 4.3.2

Sampling results from all shallow bores located hydraulically down-gradient of the irrigation area² (F series bores) are consistent with historical results and comply with the discharge consent conditions.

Historical trends with respect to the leachate indicators chloride, boron and ammoniacal nitrogen concentrations in the F-series bores are generally stable and do not show any indications of increasing trends. Boron and ammoniacal-nitrogen concentrations at F1 and F3 have consistently been low and are sometimes below the laboratory detection limit. Ammoniacal-nitrogen concentrations have also been consistently low and sometimes below the laboratory detection limit at F2.

² Irrigation of leachate within this area ceased in October 2008

4.3.3 Hydraulically Down-gradient from the Old Landfill

During the July 2021 sampling round there were no exceedances of the resource consent conditions.

4.4 DEEP AQUIFER GROUNDWATER QUALITY

The concentration of dissolved manganese exceeded the DWSNZ MAV at C2DD (0.641 mg/L) within the deep gravel aquifer in the July 2021 monitoring round. However, it is noted that this manganese concentration at C2DD is consistent with historical results and appears to be representative of background groundwater quality in the area.

At bore E1D, the dissolved lead concentration was also recorded as marginally exceeding the DWSNZ MAV limit of 0.01mg/L, with a concentration recorded of 0.0151mg/L. In previous monitoring periods, the lead concentration has been below the laboratory detection limit and, given this, the result for this monitoring round is a significant increase. This should be monitored closely in the next sampling round.

It is also noted that an E. coli concentration of 200 CFU/100ml was detected at E1D and this exceeded the DWSNZ MAV of zero CFU/100ml. This is the highest level recorded to date; however, given previous monitoring rounds have shown results that have been below the laboratory detection limit, it is possible this is an anomaly. E. coli levels should be monitored closely in the next sampling round to confirm if this is an anomaly or a change in the trend.

4.5 LEACHATE EFFLUENT

Monitoring results from the leachate effluent samples are not required to meet either the ANZECC LDW trigger values or DWSNZ standards. Most of the results from the May, June, and July 2021 monitoring rounds were within the typical composition ranges for leachate at Class 1 landfills, as published in the WasteMINZ guidelines³. The only exception to this was for ammoniacal-nitrogen in May 2021, for which the leachate concentration (1,460mg/L) marginally exceeded the typical range of 3.4 – 1,440 mg/L, although this is not of concern.

It is also noted that results for several parameters in the July 2021 sampling round were not received.

4.6 TATANA PROPERTY DRAIN

Under the revised resource consent conditions approved in December 2019, the monitoring location 'SW3' is now re-designated as 'TD1', and sampling at locations 'SW2', 'SW3' and 'SW4' has been discontinued.

Under the revised conditions, the Tatana Property drain samples are now assessed against the ANZECC AE 95% trigger values.

There were two exceedances (for scBOD5 and dissolved aluminium concentrations respectively) of the resource consent conditions in the July 2021 sampling round. Therefore, the conditions of the consent are not met as the ANZECC AE (95%) limits were exceeded. However, it is important to note that the result for the scBOD5 concentration is below the laboratory detection limit and, as per our methodology, has been assumed to be half of the detection limit (3mg/L) for the purposes of reporting of results.

The result for scBOD5 is within historical ranges, however, the result for dissolved aluminium is the highest it has ever been to date. Given this, the dissolved aluminium concentration at TD1 should be monitored closely in the next sampling round.

4.7 HOKIO STREAM

Under the revised resource consent conditions, a new monitoring location (HS1A), upstream of HS1, was added to the Hokio Stream monitoring sites and all monitoring results for the Hokio Stream samples are now assessed against the ANZECC AE 95% trigger values.

_

³ Technical Guidelines for Disposal to Land, WasteMINZ, 2018

During the May, June, and July 2021 monitoring rounds there were thirteen exceedances of the resource consent conditions in samples from the Hokio Stream, which where:

- For all months and sampling locations, the Nitrate-N concentration exceeded the ANZECC AE (95%) trigger value of 0.16mg/L.
- For May 2021 at HS3, the Dissolved Aluminium concentration exceeded the ANZECC AE (95%) trigger value of 0.055mg/L.
- For June 2021 at HS1, the phenol concentration exceeded the ANZECC AE (95%) trigger value of 5.

4.8 CONSENT COMPLIANCE

Discharge permit 6010 states that quarterly and annual monitoring results should comply with the ANZECC LDW trigger values in the shallow groundwater aquifer (sand aquifer) and surface water bodies. Samples from the deep groundwater (gravel aquifer) should comply with the applicable DWSNZ values. Should any parameters exceed these standards, the permit holder shall report to the Regional Council as soon as practicable on the significance of the results and, where the change can be attributed to the influence of landfill leachate, consult with the Regional Council to determine if further investigations or remedial measures are required.

Shallow aquifer

There were no exceedances of the resource consent conditions during the July 2021 sampling round for samples obtained from the shallow aquifer.

Deeper gravel aquifer

There were three exceedances of the resource consent conditions in samples from the deeper gravel aquifer during the July 2021 sampling round:

- For E.Coli in bore E1D (being 200 CFU/100ml, which exceeds the DWSNZ limit of Nil)
- For dissolved manganese in bore C2DD (being 0.641mg/L, which exceeds the DWSNZ MAV of 0.4mg/L)
- For dissolved lead in bore E1D (being 0.0151mg/L, which exceeds the DWSNZ Mav of 0.01mg/L)

Irrigation area

There were no exceedances of the resource consent conditions during the July 2021 sampling round for samples obtained from the irrigation area.

Tatana Property drain

There were two exceedances of the resource consent conditions in samples from Tatana Drain during the July 2021 sampling round:

- The dissolved aluminium concentration exceeded the ANZECC AE (95%) limit
- The scBOD5 concentration also exceeded the ANZECC AE (95%) limit as the limit is lower than the laboratory detection limit

Hokio Stream

During the May, June, and July 2021 monitoring rounds there were thirteen exceedances of the resource consent conditions in samples from the Hokio Stream, which where:

- For all months and sampling locations, the Nitrate-N concentration exceeded the ANZECC AE (95%) trigger value of 0.16mg/L.
- For May 2021 at HS3, the Dissolved Aluminium concentration exceeded the ANZECC AE (95%) trigger value of 0.055mg/L.
- For June 2021 at HS1, the phenol concentration exceeded the ANZECC AE (95%) trigger value of 5.

5.0 CONCLUSIONS

Monitoring results obtained in the May to July 2021 sampling rounds suggest that the groundwater at the background monitoring sites is being impacted by local ground conditions and/or activities up-gradient of the landfill.

During the May – July 2021 monitoring period there were eighteen exceedances of the resource consent conditions; three exceedances were in samples from the deep gravel aquifer, two exceedances occurred in the sample from Tatana Drain and thirteen exceedances occurred in samples from surface water monitoring at the Hokio Stream.

There were no exceedances in samples from the shallow aquifer hydraulically down-gradient of the new landfill, the old landfill or in the leachate irrigation area (which has not been used since October 2008).

Leachate quality is typical of the composition of leachate recorded generally at Class 1 landfills in New Zealand.

Methane was detected in 16 groundwater monitoring bores in the July 2021 sampling round. This is a substantial increase compared to the last monitoring round but may be reflective of the sensitivity of the gas detection instruments being used. The highest concentration of methane was in bore D6 (0.55%) which was approximately 10% of the lower explosive limit for methane (which is 5%).

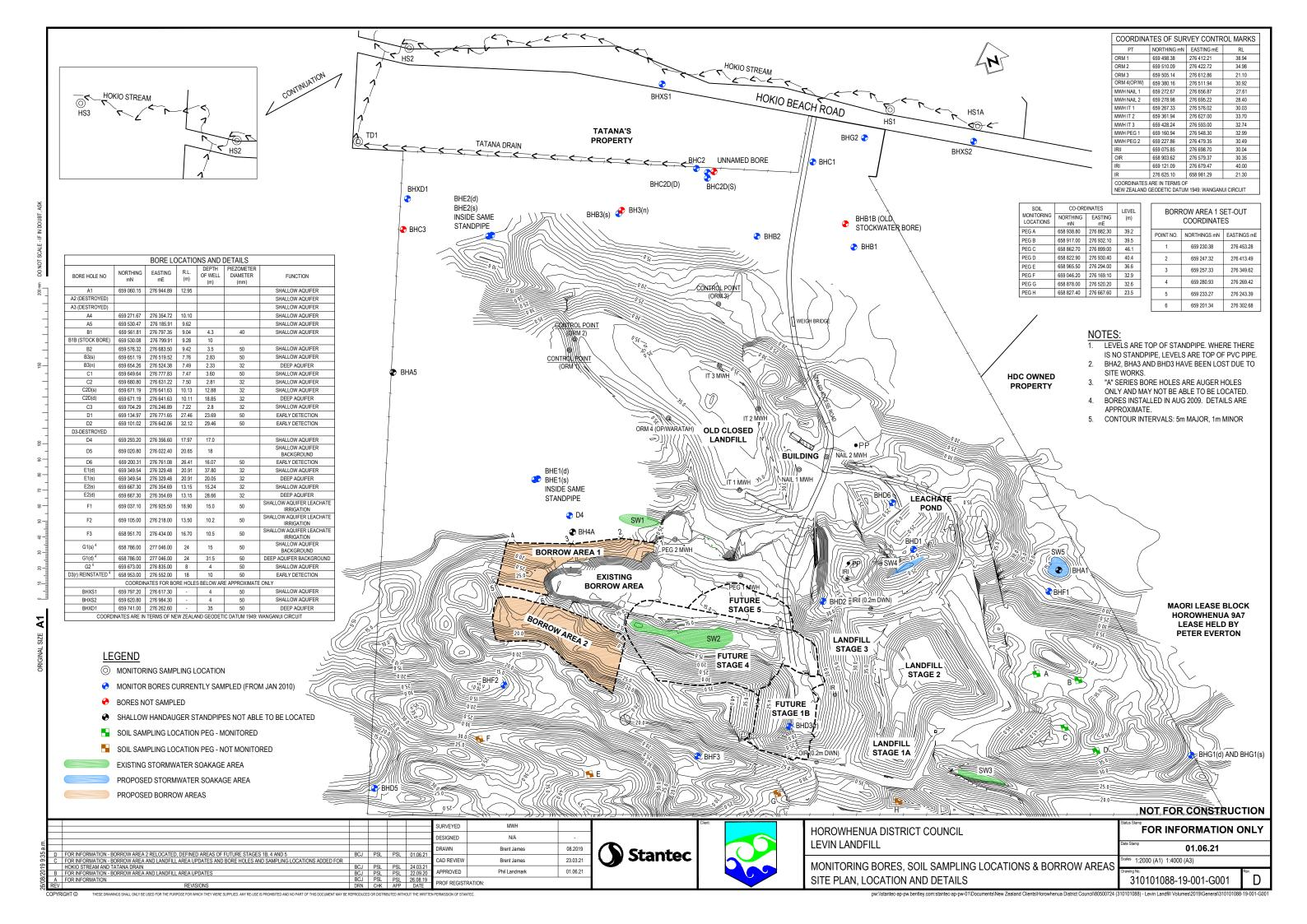
Hydrogen sulphide was detected in one groundwater monitoring bore (D5) during the July 2021 sampling round. The concentration was 0.05% (500 ppm) which is considered to be a hazardous level. This is only the second time that hydrogen sulphide has been detected in groundwater bores since measurements began in 2015. Again, this stresses the need for samplers to take precautions when sampling and to avoid inhaling gases from the bores when measurements are being taken.

Appendices

We design with community in mind

APPENDIX A SITE PLAN





APPENDIX B SAMPLING SCHEDULE



LEVIN LANDFILL - SUMMARY OF SURFACE AND GROUNDWATER MONITORING REQUIREMENTS (July 2021 - April 2024).

(The testing regime is based on Consent Conditions following the completion of the 2015 Resource Consent Review process).

				Table <i>i</i>	A (Condit	tion 3, DF	6010)										Ta	ble B (Co	ndition	3, DP 601	0)										Tabl	e C (Cond	lition 3, D	P 6010)	
Reports		Sampling Month		[Deep Aqu	uifer Bore	S									Shallo	w Aquifer	Bores									Irrigatio	n Bores			Hokio S	Stream ⁽⁴⁾		Tatana Drain	Leachate Pond ⁽⁵⁾
Annual O		Wionin	C2dd	E1d	E2d	G1d	Xd1	D3rd ⁽¹⁾	C1	C2	C2ds	D4	B1	B2	B3s	E1s	E2s	D1 ⁽²⁾	D2 ⁽²⁾	D3rs ^(1,2)	D6 ⁽²⁾	G1s	G2s	Xs1	Xs2	D5 ⁽³⁾	F1 ⁽³⁾	F2 ⁽³⁾	F3 ⁽³⁾	HS1	HS1A	HS2	HS3	TD1	Poliu
Sep-21	Aug-21	Jul-21	- 1	I + SW	I	1	С	С	- 1	I	- 1	I + SW	1	I	I	I + SW	I + SW	- 1	I + SW	C + SW	- 1	I + SW	- 1	С	С	- 1	I	- 1	I + SW	الا ك	اراد 22 دو.	الا 22 دو.	الا 22	1	è e
1	Nov-21	Oct-21	- 1	I + SW	- 1	1	С	С	- 1	- 1	I	I + SW	_	- 1	- 1	I + SW	I + SW	_	I + SW	C + SW	- 1	I + SW	_	С	С	1		- 1	I + SW	onth mp To 720	onth mp To 720	onth To To 720	onth mp To 720	С	a mb
	Feb-22	Jan-22	- 1	I + SW	- 1	1	С	С	- 1	- 1	I	I + SW	_	- 1	- 1	I + SW	I + SW	_	I + SW	C + SW	- 1	I + SW	_	С	С	1		- 1	I + SW	გ ე ფ	∑ ე 8	S C Z	2 0 €	1	≥ 8
1	May-22	Apr-22	C + A	C + A	C + A	C + A	C + A	C + A	C + A	C + A	C + A	C + A	C + A	C + A	C + A	C + A	C + A	C + A	C + A	C + A	C + A	C + A	C + A	C + A	C + A	C + A	C + A	C + A	C + A	s,	С	С	С	С	C + A
Sep-22	Aug-22	Jul-22	- 1	I + SW	I	1	I	С	- 1	I	I	I + SW		I	- 1	I + SW	I + SW		I + SW	C + SW	I	I + SW	- 1	I		- 1	- 1	- 1	I + SW	ear. 22	- 1	1	1	1	I
	Nov-22	Oct-22	ı	I + SW	ı	I	I	С	ı	I	I	I + SW	I	I	I	I + SW	I + SW	I	I + SW	C + SW	I	I + SW	I	I	I	- 1	ı	ı	I + SW	2 y 20	С	С	С	С	С
	Feb-23	Jan-23	1	I + SW	I	1	I	С	I	I	I	I + SW	- 1	I	I	I + SW	I + SW	I	I + SW	C + SW	- 1	I + SW	- 1	1	- 1	- 1	1	- 1	I + SW	rer Irch	- 1	1	1	I	I
1	May-23	Apr-23	C + A	C + A	C + A	C + A	C + A	C + A	C + A	C + A	C + A	C + A	C + A	C + A	C + A	C + A	C + A	C + A	C + A	C + A	C + A	C + A	C + A	C + A	C + A	C + A	C + A	C + A	C + A	R af	С	С	С	С	С
Sep-23	Aug-23	Jul-23	- 1	I + SW	- 1	- 1	1	- 1	1		- 1	I + SW	- 1	- 1	- 1	I + SW	I + SW	- 1	I + SW	I + SW	- 1	I + SW	- 1	- 1	- 1	- 1	- 1	- 1	I + SW	inu	- 1	1	1	1	1
	Nov-23	Oct-23	I	I + SW	I	1	I	I	Ī	I	I	I + SW	I	Ī	I	I + SW	I + SW	I	I + SW	I + SW	I	I + SW	I	I	I	I	I	I	I + SW	ont.	С	С	С	С	С
	Feb-24	Jan-24	I	I + SW	I	1	I	I	Ī	I	I	I + SW	I	Ī	I	I + SW	I + SW	I	I + SW	I + SW	I	I + SW	I	I	I	I	I	I	I + SW	isc.	1	I	I	1	I
	May-24	Apr-24	C + A	C + A	C + A	C + A	C + A	C + A	C + A	C + A	C + A	C + A	C + A	C + A	C + A	C + A	C + A	C + A	C + A	C + A	C + A	C + A	C + A	C + A	C + A	C + A	C + A	C + A	C + A	u u	С	С	С	С	C

Measure groundwater level and sample all bores for CH₄, CO₂ and O₂ each time that groundwater is sampled (Condition 4a of DP 6011)

Notes:

- (1) Replacement bore D3r consists of two nested piezometers that have been calledL D3rs and D3rd.
- (2) See table belo
- (3) If irrigation re-commences then the annual sampling is to change from comprehensive + 3 times indicator to bi-annual comprehensive + indicator (Clause D of Condition 3, DP 6010).
- (4) See table below
- (5) See table below
- C Comprehensive list (see below)
- I Indicator list (see below)
- A Pesticide and SVOC analysis
- SW Add sodium and iron analysis (for stormwater consent 102559)

A reduction in sampling frequency at any groundwater monitoring point is conditional on (Clauses A - D of Condition 3, DP 6010):

- A. Completion of the initial monitoring program;
- B. Good consistency of groundwater sample analysis results, or a clearly identified reason for inconsistent results that excludes the contaminant source being landfill operations, stored waste or leachate;
- C. No decline in groundwater quality as determined from indicator parameter trends over a period of four consecutive sampling rounds;
- D. If a well being monitored on a conditional frequency becomes non-compliant with condition C, the monitoring frequency for that well should return to the initial monitoring frequency until conditions B and C are again being fulfilled.

(2) If site management planning indicates any early detection monitoring well is likely to become buried or otherwise destroyed within the following year as a result of normal operations (Clauses E - H, Condition 3, DP 6010):

- E. This must be communicated to the regional council;
- F. A replacement well is to be constructed in a position agreed upon with Horizons Regional Council
- G. The replacement well should be installed in a position suitable to act as a early detection well and be classed as an early detection well;
- H. The replacement well should be constructed as a nested well (or two separate wells) with screens positioned in both shallow and deep aquifers.

(4) A reduction in sampling frequency at the Hokio Stream monitoring locations (HS1A, HS2 and HS3) is conditional on (Clauses I - L, Condition 3 of DP 6010):

- I. No significant increases in the concentrations between monitoring sites HS1A and HS3, for parameters exceeding the trigger values contained in Table C1 at Site HS3.
- J. A statistical analysis approach is to be used to determine if there is a significant increase in contaminant levels between HS1A and HS3.
- K. Following the 24 month monitoring period, there shall be no significant increases in concentrations between monitoring sites HS1A and HS3.
- L. If the Hokio Stream monitoring locations are being sampled on a conditional frequency and do not meet condition K, the monitoring frequency for all three monitoring locations (HS1A, HS2 and HS3) shall return to the base case intensive monitoring until conditions J and K are again being fulfilled.

(5) A reduction in sampling frequency at the <u>leachate pond outlet</u> is conditional on (Clauses M - P, Condition 3, DP 6010):

- M. Completion of the initial 2 year monitoring program;
- N. Good consistency of water sample analysis results, or a clearly identified reason for inconsistent results;
- O. No decline in water quality over a period of four consecutive sampling rounds;
- P. If the leachate pond outlet is being sampled on a conditional frequency and becomes non-compliant with condition O, the monitoring frequency should return to the base case intensive monitoring until conditions N and O are again being fulfilled.

COMPREHENSIVE PARAMETER LIST (Table E of Condition 3, DP 6010)

	рН
Characterising	electrical conductivity (EC)
Characterising parameters	alkalinity
parameters	total hardness
	suspended solids
Oxygen demand	COD and scBOD _S
Nutrients*	NO3-N, NH4-N, DRP and SO ₄
Metals*	Al, As, Cd, Cr, Cu, Fe, Mg, Mn, Ni, Pb, Zn and Hg
Other elements	B, Ca, Cl, K and Na
Organics	Total organic carbon, total phenols, volatile acids
Biological	E. coli

^{*} Analyses performed for nutrients and metals are for dissolved rather than total concentrations

INDICATOR PARAMETER LIST (Table F, Condition 3, DP 6010)

Characterising	pH
parameters	electrical conductivity (EC)
Oxygen demand	COD and scBOD ₅
Nutrients*	NO3-N and NH4-N
Metals*	AL, Mn, Ni, Pb and Hg
Other elements	B and Cl
Biological [†]	E. coli

^{*} Analyses performed for nutrients and metals are for dissolved rather than total concentrations

⁺ E. coli added from April 2019 sampling onwards

APPENDIX C ANALYTICAL RESULTS





P O Box 642

LEVIN 5540

Downer EDI Levin - Landfill

Attention: Bruce Marshall

Eurofins ELS Limited

Analytical Report

Report Number: 21/13721 Issue: 1 13 July 2021

Commis	Cita		Man Daf	Data Campulad	Dete F	Na a a live al	Order No.
Sample 21/13721	-01 Site Levin Leachate P	ond	Map Ref.	Date Sampled 17/06/2021 00:00		Received 2021 08:25	Order No.
Notes: 21	3697-0 Levin Landfill Sample						
	Test	Result	Units		Test Date	Signatory	
0001	рН	8.0			24/06/2021	Jennifer Mo	nt KTP
0002	Suspended Solids - Total	21	g/m³		23/06/2021	Gordon McA	Arthur KTP
0040	Total (NP) Organic Carbon	589	g/m³		25/06/2021	Sharon van	Soest KTP
0052	Alkalinity - Total	5,710	g CaCO3/m³		25/06/2021	Gordon McA	Arthur KTP
0055	Conductivity at 25°C	1,410	mS/m		24/06/2021	Jennifer Mo	nt KTP
0081	Chemical Oxygen Demand	4,970	g/m³		23/06/2021	Gordon McA	Arthur KTP
0180	BOD5 - Soluble Carbonaceous	66	g/m³		23/06/2021	Marylou Cal	oral KTP
0602	Chloride	1,130	g/m³		25/06/2021	Divina Laga	zon KTP
0605	Nitrate - Nitrogen	10.4	g/m³		25/06/2021	Divina Laga	zon KTP
0607	Sulphate	137	g/m³		25/06/2021	Divina Laga	zon KTP
0760	Ammonia Nitrogen	1,200	g/m³		23/06/2021	Divina Laga	zon KTP
1642	Total Hardness	595	g CaCO3/m³		26/06/2021	Edwin Lowe	KTP
1810	Calcium - Dissolved	124	g/m³		26/06/2021	Edwin Lowe	KTP
1819	Iron - Dissolved	5.34	g/m³		26/06/2021	Edwin Lowe	KTP
1822	Magnesium - Dissolved	68.9	g/m³		26/06/2021	Edwin Lowe	KTP
1834	Sodium - Dissolved	1,200	g/m³		26/06/2021	Edwin Lowe	KTP
2088	Dissolved Reactive Phosphoru	s10.6	g/m³		23/06/2021	Divina Laga	zon KTP
6701	Aluminium - Dissolved	1.07	g/m³		26/06/2021	Sharon van	Soest KTP
6703	Arsenic - Dissolved	0.684	g/m³		26/06/2021	Sharon van	Soest KTP
6707	Boron - Dissolved	16.8	g/m³		26/06/2021	Sharon van	Soest KTP
6708	Cadmium - Dissolved	< 0.0002	g/m³		26/06/2021	Sharon van	Soest KTP
6711	Chromium - Dissolved	1.10	g/m³		26/06/2021	Sharon van	Soest KTP
6713	Copper - Dissolved	0.0375	g/m³		26/06/2021	Sharon van	Soest KTP
6718	Lead - Dissolved	0.0064	g/m³		26/06/2021	Sharon van	Soest KTP
6721	Manganese - Dissolved	1.92	g/m³		26/06/2021	Sharon van	Soest KTP
6722	Mercury - Dissolved	< 0.0005	g/m³		26/06/2021	Sharon van	Soest KTP
6724	Nickel - Dissolved	0.211	g/m³		26/06/2021	Sharon van	Soest KTP
6726	Potassium - Dissolved	1,200	g/m³		26/06/2021	Sharon van	Soest KTP
6738	Zinc - Dissolved	0.210	g/m³		26/06/2021	Sharon van	Soest KTP
M0104	E. coli	200	cfu/100mL		23/06/2021	Yuemei Yu	KTP
MO-5001	Volatile Fatty Acids	< 50 *	g/m³			Prashilla Sir	ngh Transcribed
						by	
MO-5002	Total Halogenated Phenolics	< 0.05	g/m³			Prashilla Sir	ngh Transcribed
						by	
P1859	Sample Filtration	Completed			23/06/2021	Harsimran D	Dhanoa .

Comments:

Sampled by customer using ELS approved containers.

All samples analysed as we receive them. Delivery was within the correct time and temperature conditions.

Test Methodology:

	·	1
Test	Methodology	Detection Limit
рН	Dedicated pH meter following APHA Online Edition Method 4500-H B.	0.1
Suspended Solids - Total	APHA Online Edition Method 2540 D	3 g/m³
Total (NP) Organic Carbon	Total Non-Purgeable Organic Carbon using TOC analyser. APHA Online Edition 5310 B.	0.1 g/m³
Alkalinity - Total	APHA Online Edition Method 2320 B	1 g CaCO3/m³
Conductivity at 25°C	APHA Online Edition Method 2510 B.	0.1 mS/m
Chemical Oxygen Demand	APHA Online Edition Method 5220 D.	15 g/m³
BOD5 - Soluble Carbonaceous	APHA Online Edition Method 5210 B. The sample is filtered through Whatman GFC and treated with nitrification	1 g/m³
	inhibitor.	





Wellington 85 Port Road, Seaview Lower Hutt 5045 Phone: (04) 576-5016

Rolleston 43 Detroit Drive Rolleston 7675 Phone: (03) 343-5227 16 Lorne Street South Dunedin 9012 Phone: (03) 972-7963

Page 1 of 2 Report Number: 21/13721-1 ELS

13 July 2021 19:30:31

^{*} Not an accredited test.

Test	Methodology	Detection Limit
Chloride	Ion Chromatography following APHA 4110B.	0.02 g/m³
Nitrate - Nitrogen	Ion Chromatography following APHA 4110B.	0.01 g/m³
Sulphate	Ion Chromatography following APHA 4110B.	0.02 g/m³
Ammonia Nitrogen	Flow Injection Autoanalyser following APHA Online Edition Method 4500 NH3-H.	0.01 g/m³
Total Hardness	ICP-OES following APHA Online Edition Method 3120 B (modified).	1 g CaCO3/m³
Calcium - Dissolved	ICP-OES following APHA Online Edition Method 3120 B (modified).	0.01 g/m³
Iron - Dissolved	ICP-OES following APHA Online Edition Method 3120 B (modified).	0.005 g/m³
Magnesium - Dissolved	ICP-OES following APHA Online Edition Method 3120 B (modified).	0.01 g/m³
Sodium - Dissolved	ICP-OES following APHA Online Edition Method 3120 B (modified).	0.02 g/m³
Dissolved Reactive Phosphorus	Flow Injection Autoanalyser following APHA Online Edition Method 4500-P G.	0.005 g/m³
Aluminium - Dissolved	ICP-MS following APHA Online Edition method 3125 (modified).	0.002 g/m³
Arsenic - Dissolved	ICP-MS following APHA Online Edition method 3125 (modified).	0.001 g/m³
Boron - Dissolved	ICP-MS following APHA Online Edition method 3125 (modified).	0.03 g/m³
Cadmium - Dissolved	ICP-MS following APHA Online Edition method 3125 (modified).	0.0002 g/m ³
Chromium - Dissolved	ICP-MS following APHA Online Edition method 3125 (modified).	0.001 g/m³
Copper - Dissolved	ICP-MS following APHA Online Edition method 3125 (modified).	0.0005 g/m³
Lead - Dissolved	ICP-MS following APHA Online Edition method 3125 (modified).	0.0005 g/m³
Manganese - Dissolved	ICP-MS following APHA Online Edition method 3125 (modified).	0.0005 g/m³
Mercury - Dissolved	ICP-MS following APHA Online Edition method 3125 (modified).	0.0005 g/m³
Nickel - Dissolved	ICP-MS following APHA Online Edition method 3125 (modified).	0.0005 g/m³
Potassium - Dissolved	ICP-MS following APHA Online Edition method 3125 (modified)	0.01 g/m³
Zinc - Dissolved	ICP-MS following APHA Online Edition method 3125 (modified).	0.002 g/m³
E. coli	APHA 9222I:Online Edition	1 cfu/100mL
Volatile Fatty Acids	Performed by Eurofins Melbourne following Method: LTM-ORG-2360 Determination of Volatile Fatty Acids in	5 g/m³
	Water by GC-MS. Results are reported as acetic acid equivalent.	
Total Halogenated Phenolics	Analyses at Eurofins Melbourne following Method LTM-INO-4050 Total Phenolics in Waters and solids by CFA	0.05 g/m³
Sample Filtration	Sample filtered through 0.45 micron filter following APHA Online Edition Method 3030B.	n/a

Unless otherwise stated, all tests are performed in Wellington.

The laboratory is not responsible for the information provided by the customer which can affect the validity of the results, for example: sampling information such as date/time, field data etc.

"<" means that no analyte was found in the sample at the level of detection shown. Detection limits are based on a clean matrix and may vary according to individual sample.

For liquid samples g/m3 is the equivalent to mg/L and ppm, solid samples are reported as mg/kg which is equivalent to ppm.

Samples will be retained for a period of time, in suitable conditions appropriate to the analyses requested.

This laboratory is accredited by International Accreditation New Zealand and its reports are recognised in all countries affiliated to the International Laboratory Accreditation Co-operation Mutual Recognition Arrangement (ILAC-MRA). The tests reported have been performed in accordance with our terms of accreditation, with the exception of tests marked "not an accredited test", which are outside the scope of this laboratory's accreditation.

This report may not be reproduced except in full without the written approval of this laboratory.





Report Released By

Rob Deacon

Page 2 of 2



Eurofins ELS Limited

Analytical Report

Downer EDI Levin - Landfill P O Box 642 LEVIN 5540

Attention: Bruce Marshall

Report Number: 21/13722 Issue: 1 07 July 2021

Sample 21/13722 Notes: 21	Site -01 Levin HS1 3698-0 Levin Landfill Sample		Map Ref.	Date Sampled 01/06/2021 00:00		Received 2021 08:25	Order No.
	Test	Result	Units		Test Date	Signatory	
0001	pH	7.7			24/06/2021	Jennifer Mor	nt KTP
0002	Suspended Solids - Total	12	g/m³		23/06/2021	Gordon McA	rthur KTP
0040	Total (NP) Organic Carbon	5.0	g/m³		25/06/2021	Sharon van	Soest KTP
0052	Alkalinity - Total	56	g CaCO3/m³		24/06/2021	Jennifer Mor	nt KTP
0055	Conductivity at 25°C	24.2	mS/m		24/06/2021	Jennifer Mor	nt KTP
0081	Chemical Oxygen Demand	< 15	g/m³		23/06/2021	Gordon McA	rthur KTP
0180	BOD5 - Soluble Carbonaceous	< 1	g/m³		23/06/2021	Marylou Cab	oral KTP
0602	Chloride	24.4	g/m³		25/06/2021	Divina Laga:	zon KTP
0605	Nitrate - Nitrogen	0.65	g/m³		25/06/2021	Divina Laga:	
0607	Sulphate	18.4	g/m³		25/06/2021	Divina Laga:	zon KTP
0760	Ammonia Nitrogen	0.01	g/m³		23/06/2021	Divina Laga:	zon KTP
1642	Total Hardness	62	g CaCO3/m³		23/06/2021	Edwin Lowe	KTP
1810	Calcium - Dissolved	13.7	g/m³		23/06/2021	Edwin Lowe	KTP
1819	Iron - Dissolved	0.016	g/m³		23/06/2021	Edwin Lowe	KTP
1822	Magnesium - Dissolved	6.67	g/m³		23/06/2021	Edwin Lowe	KTP
1834	Sodium - Dissolved	19.2	g/m³		23/06/2021	Edwin Lowe	KTP
2088	Dissolved Reactive Phosphorus	s0.010	g/m³		23/06/2021	Divina Lagaz	zon KTP
6701	Aluminium - Dissolved	0.008	g/m³		23/06/2021	Sharon van	Soest KTP
6703	Arsenic - Dissolved	< 0.001	g/m³		23/06/2021	Sharon van	Soest KTP
6707	Boron - Dissolved	0.05	g/m³		23/06/2021	Sharon van	Soest KTP
6708	Cadmium - Dissolved	< 0.0002	g/m³		23/06/2021	Sharon van	Soest KTP
6711	Chromium - Dissolved	< 0.001	g/m³		23/06/2021	Sharon van	Soest KTP
6713	Copper - Dissolved	0.0014	g/m³		23/06/2021	Sharon van	Soest KTP
6718	Lead - Dissolved	< 0.0005	g/m³		23/06/2021	Sharon van	Soest KTP
6721	Manganese - Dissolved	0.0165	g/m³		23/06/2021	Sharon van	Soest KTP
6722	Mercury - Dissolved	< 0.0005	g/m³		23/06/2021	Sharon van	Soest KTP
6724	Nickel - Dissolved	0.0006	g/m³		23/06/2021	Sharon van	Soest KTP
6726	Potassium - Dissolved	3.24	g/m³		23/06/2021	Sharon van	Soest KTP
6738	Zinc - Dissolved	0.004	g/m³		23/06/2021	Sharon van	Soest KTP
M0104	E. coli	110	cfu/100mL		23/06/2021	Yuemei Yu l	KTP
MO-5001	Volatile Fatty Acids	< 5 *	g/m³			Prashilla Sin	gh Transcribed
						by	
MO-5002	Total Halogenated Phenolics	< 0.05	g/m³			Prashilla Sin	gh Transcribed
						by	
P1859	Sample Filtration	Completed			23/06/2021	Harsimran D	hanoa .

Comments:

Sampled by customer using ELS approved containers.

All samples analysed as we receive them. Delivery was within the correct time and temperature conditions.

Test Methodology:

0,	<u>.</u>	_
Test	Methodology	Detection Limit
рН	Dedicated pH meter following APHA Online Edition Method 4500-H B.	0.1
Suspended Solids - Total	APHA Online Edition Method 2540 D	3 g/m³
Total (NP) Organic Carbon	Total Non-Purgeable Organic Carbon using TOC analyser. APHA Online Edition 5310 B.	0.1 g/m³
Alkalinity - Total	APHA Online Edition Method 2320 B	1 g CaCO3/m³
Conductivity at 25°C	APHA Online Edition Method 2510 B.	0.1 mS/m
Chemical Oxygen Demand	APHA Online Edition Method 5220 D.	15 g/m³
BOD5 - Soluble Carbonaceous	APHA Online Edition Method 5210 B. The sample is filtered through Whatman GFC and treated with nitrification	1 g/m³
	inhibitor.	





Wellington 85 Port Road, Seaview Lower Hutt 5045 Phone: (04) 576-5016

Rolleston 43 Detroit Drive Rolleston 7675 Phone: (03) 343-5227 Dunedin 16 Lorne Street South Dunedin 9012 Phone: (03) 972-7963 Page 1 of 2 Report Number: 21/13722-1 ELS

07 July 2021 19:30:14

^{*} Not an accredited test.

Test	Methodology	Detection Limit
Chloride	Ion Chromatography following APHA 4110B.	0.02 g/m³
Nitrate - Nitrogen	Ion Chromatography following APHA 4110B.	0.01 g/m³
Sulphate	Ion Chromatography following APHA 4110B.	0.02 g/m³
Ammonia Nitrogen	Flow Injection Autoanalyser following APHA Online Edition Method 4500 NH3-H.	0.01 g/m³
Total Hardness	ICP-OES following APHA Online Edition Method 3120 B (modified).	1 g CaCO3/m³
Calcium - Dissolved	ICP-OES following APHA Online Edition Method 3120 B (modified).	0.01 g/m³
Iron - Dissolved	ICP-OES following APHA Online Edition Method 3120 B (modified).	0.005 g/m³
Magnesium - Dissolved	ICP-OES following APHA Online Edition Method 3120 B (modified).	0.01 g/m³
Sodium - Dissolved	ICP-OES following APHA Online Edition Method 3120 B (modified).	0.02 g/m³
Dissolved Reactive Phosphorus	Flow Injection Autoanalyser following APHA Online Edition Method 4500-P G.	0.005 g/m³
Aluminium - Dissolved	ICP-MS following APHA Online Edition method 3125 (modified).	0.002 g/m³
Arsenic - Dissolved	ICP-MS following APHA Online Edition method 3125 (modified).	0.001 g/m³
Boron - Dissolved	ICP-MS following APHA Online Edition method 3125 (modified).	0.03 g/m³
Cadmium - Dissolved	ICP-MS following APHA Online Edition method 3125 (modified).	0.0002 g/m ³
Chromium - Dissolved	ICP-MS following APHA Online Edition method 3125 (modified).	0.001 g/m³
Copper - Dissolved	ICP-MS following APHA Online Edition method 3125 (modified).	0.0005 g/m³
Lead - Dissolved	ICP-MS following APHA Online Edition method 3125 (modified).	0.0005 g/m³
Manganese - Dissolved	ICP-MS following APHA Online Edition method 3125 (modified).	0.0005 g/m³
Mercury - Dissolved	ICP-MS following APHA Online Edition method 3125 (modified).	0.0005 g/m³
Nickel - Dissolved	ICP-MS following APHA Online Edition method 3125 (modified).	0.0005 g/m³
Potassium - Dissolved	ICP-MS following APHA Online Edition method 3125 (modified)	0.01 g/m³
Zinc - Dissolved	ICP-MS following APHA Online Edition method 3125 (modified).	0.002 g/m³
E. coli	APHA 9222I:Online Edition	1 cfu/100mL
Volatile Fatty Acids	Performed by Eurofins Melbourne following APHA 22nd Edition Method 5560C. Results are reported as acetic acid	5 g/m³
Total Halamanatad Dhanalias	equivalent.	0.0F m/m3
Total Halogenated Phenolics	Analyses at Eurofins Melbourne following Method LTM-INO-4050 Total Phenolics in Waters and solids by CFA	0.05 g/m³
Sample Filtration	Sample filtered through 0.45 micron filter following APHA Online Edition Method 3030B.	n/a

Unless otherwise stated, all tests are performed in Wellington.

The laboratory is not responsible for the information provided by the customer which can affect the validity of the results, for example: sampling information such as date/time, field data etc.

"<" means that no analyte was found in the sample at the level of detection shown. Detection limits are based on a clean matrix and may vary according to individual sample.

For liquid samples g/m3 is the equivalent to mg/L and ppm, solid samples are reported as mg/kg which is equivalent to ppm.

Samples will be retained for a period of time, in suitable conditions appropriate to the analyses requested.

This laboratory is accredited by International Accreditation New Zealand and its reports are recognised in all countries affiliated to the International Laboratory Accreditation Co-operation Mutual Recognition Arrangement (ILAC-MRA). The tests reported have been performed in accordance with our terms of accreditation, with the exception of tests marked "not an accredited test", which are outside the scope of this laboratory's accreditation.

This report may not be reproduced except in full without the written approval of this laboratory.





Report Released By

Rob Deacon

Page 2 of 2



Eurofins ELS Limited

Analytical Report

rt Report Number: 21/13723

Issue: 1 07 July 2021

P O Box 642 LEVIN 5540 Attention: Bruce Marshall

Downer EDI Levin - Landfill

Sample 21/13723 Notes: 21	Site I-01 Levin HS1A I 3699-0 Levin Landfill Sample		Map Ref.	Date Sampled 01/06/2021 00:00			Order No.
	Test	Result	Units		Test Date	Signatory	
0001	pH	7.7	· · · · · · · · · · · · · · · · · · ·		24/06/2021	Jennifer Mont k	KTP
0002	Suspended Solids - Total	112	g/m³		23/06/2021	Marylou Cabra	
0040	Total (NP) Organic Carbon	4.4	g/m³		25/06/2021	Sharon van So	est KTP
0052	Alkalinity - Total	53	g CaCO3/m³		24/06/2021	Jennifer Mont I	KTP
0055	Conductivity at 25°C	23.8	mS/m		24/06/2021	Jennifer Mont I	KTP
0081	Chemical Oxygen Demand	< 15	g/m³		23/06/2021	Gordon McArth	nur KTP
0180	BOD5 - Soluble Carbonaceous	< 1	g/m³		23/06/2021	Gordon McArth	nur KTP
0602	Chloride	23.5	g/m³		25/06/2021	Divina Lagazor	n KTP
0605	Nitrate - Nitrogen	0.66	g/m³		25/06/2021	Divina Lagazor	n KTP
0607	Sulphate	18.3	g/m³		25/06/2021	Divina Lagazor	n KTP
0760	Ammonia Nitrogen	< 0.01	g/m³		23/06/2021	Divina Lagazor	n KTP
1642	Total Hardness	58	g CaCO3/m³		23/06/2021	Edwin Lowe K	ГР
1810	Calcium - Dissolved	12.8	g/m³		23/06/2021	Edwin Lowe K	ГР
1819	Iron - Dissolved	0.019	g/m³		23/06/2021	Edwin Lowe K	ГР
1822	Magnesium - Dissolved	6.22	g/m³		23/06/2021	Edwin Lowe K	ГР
1834	Sodium - Dissolved	19.0	g/m³		23/06/2021	Edwin Lowe K	ГР
2088	Dissolved Reactive Phosphoru	s0.010	g/m³		23/06/2021	Divina Lagazor	n KTP
6701	Aluminium - Dissolved	0.005	g/m³		23/06/2021	Sharon van So	est KTP
6703	Arsenic - Dissolved	< 0.001	g/m³		23/06/2021	Sharon van So	est KTP
6707	Boron - Dissolved	0.05	g/m³		23/06/2021	Sharon van So	est KTP
6708	Cadmium - Dissolved	< 0.0002	g/m³		23/06/2021	Sharon van So	est KTP
6711	Chromium - Dissolved	< 0.001	g/m³		23/06/2021	Sharon van So	est KTP
6713	Copper - Dissolved	0.0010	g/m³		23/06/2021	Sharon van So	est KTP
6718	Lead - Dissolved	< 0.0005	g/m³		23/06/2021	Sharon van So	est KTP
6721	Manganese - Dissolved	0.0125	g/m³		23/06/2021	Sharon van So	est KTP
6722	Mercury - Dissolved	< 0.0005	g/m³		23/06/2021	Sharon van So	est KTP
6724	Nickel - Dissolved	< 0.0005	g/m³		23/06/2021	Sharon van So	est KTP
6726	Potassium - Dissolved	2.93	g/m³		23/06/2021	Sharon van So	est KTP
6738	Zinc - Dissolved	< 0.002	g/m³		23/06/2021	Sharon van So	est KTP
M0104	E. coli	110	cfu/100mL		23/06/2021	Yuemei Yu KTI	P
MO-5001	Volatile Fatty Acids	< 5 *	g/m³			Prashilla Singh	Transcribed
						by	
MO-5002	Total Halogenated Phenolics	< 0.05	g/m³			Prashilla Singh	Transcribed
						by	
P1859	Sample Filtration	Completed			23/06/2021	Harsimran Dha	inoa .

Comments:

Sampled by customer using ELS approved containers.

All samples analysed as we receive them. Delivery was within the correct time and temperature conditions.

Test Methodology:

Test	Methodology	Detection Limit
рН	Dedicated pH meter following APHA Online Edition Method 4500-H B.	0.1
Suspended Solids - Total	APHA Online Edition Method 2540 D	3 g/m³
Total (NP) Organic Carbon	Total Non-Purgeable Organic Carbon using TOC analyser. APHA Online Edition 5310 B.	0.1 g/m³
Alkalinity - Total	APHA Online Edition Method 2320 B	1 g CaCO3/m³
Conductivity at 25°C	APHA Online Edition Method 2510 B.	0.1 mS/m
Chemical Oxygen Demand	APHA Online Edition Method 5220 D.	15 g/m³
BOD5 - Soluble Carbonaceous	APHA Online Edition Method 5210 B. The sample is filtered through Whatman GFC and treated with nitrification	1 g/m³
	inhibitor.	





Wellington 85 Port Road, Seaview Lower Hutt 5045 Phone: (04) 576-5016 Rolleston 43 Detroit Drive Rolleston 7675 Phone: (03) 343-5227

Dunedin 16 Lorne Street South Dunedin 9012 Phone: (03) 972-7963 Page 1 of 2 Report Number: 21/13723-1 ELS 07 July 2021 19:30:15

Email: reportselsnz@eurofins.com Website: http://www.eurofins.co.nz

^{*} Not an accredited test.

Test	Methodology	Detection Limit
Chloride	Ion Chromatography following APHA 4110B.	0.02 g/m³
Nitrate - Nitrogen	Ion Chromatography following APHA 4110B.	0.01 g/m³
Sulphate	Ion Chromatography following APHA 4110B.	0.02 g/m³
Ammonia Nitrogen	Flow Injection Autoanalyser following APHA Online Edition Method 4500 NH3-H.	0.01 g/m³
Total Hardness	ICP-OES following APHA Online Edition Method 3120 B (modified).	1 g CaCO3/m³
Calcium - Dissolved	ICP-OES following APHA Online Edition Method 3120 B (modified).	0.01 g/m³
Iron - Dissolved	ICP-OES following APHA Online Edition Method 3120 B (modified).	0.005 g/m³
Magnesium - Dissolved	ICP-OES following APHA Online Edition Method 3120 B (modified).	0.01 g/m³
Sodium - Dissolved	ICP-OES following APHA Online Edition Method 3120 B (modified).	0.02 g/m³
Dissolved Reactive Phosphorus	Flow Injection Autoanalyser following APHA Online Edition Method 4500-P G.	0.005 g/m³
Aluminium - Dissolved	ICP-MS following APHA Online Edition method 3125 (modified).	0.002 g/m³
Arsenic - Dissolved	ICP-MS following APHA Online Edition method 3125 (modified).	0.001 g/m³
Boron - Dissolved	ICP-MS following APHA Online Edition method 3125 (modified).	0.03 g/m³
Cadmium - Dissolved	ICP-MS following APHA Online Edition method 3125 (modified).	0.0002 g/m ³
Chromium - Dissolved	ICP-MS following APHA Online Edition method 3125 (modified).	0.001 g/m³
Copper - Dissolved	ICP-MS following APHA Online Edition method 3125 (modified).	0.0005 g/m³
Lead - Dissolved	ICP-MS following APHA Online Edition method 3125 (modified).	0.0005 g/m³
Manganese - Dissolved	ICP-MS following APHA Online Edition method 3125 (modified).	0.0005 g/m³
Mercury - Dissolved	ICP-MS following APHA Online Edition method 3125 (modified).	0.0005 g/m³
Nickel - Dissolved	ICP-MS following APHA Online Edition method 3125 (modified).	0.0005 g/m³
Potassium - Dissolved	ICP-MS following APHA Online Edition method 3125 (modified)	0.01 g/m³
Zinc - Dissolved	ICP-MS following APHA Online Edition method 3125 (modified).	0.002 g/m³
E. coli	APHA 9222I:Online Edition	1 cfu/100mL
Volatile Fatty Acids	Performed by Eurofins Melbourne following APHA 22nd Edition Method 5560C. Results are reported as acetic acid	5 g/m³
Total Halamanatad Dhanalias	equivalent.	0.0F m/m3
Total Halogenated Phenolics	Analyses at Eurofins Melbourne following Method LTM-INO-4050 Total Phenolics in Waters and solids by CFA	0.05 g/m³
Sample Filtration	Sample filtered through 0.45 micron filter following APHA Online Edition Method 3030B.	n/a

Unless otherwise stated, all tests are performed in Wellington.

The laboratory is not responsible for the information provided by the customer which can affect the validity of the results, for example: sampling information such as date/time, field data etc.

"<" means that no analyte was found in the sample at the level of detection shown. Detection limits are based on a clean matrix and may vary according to individual sample.

For liquid samples g/m3 is the equivalent to mg/L and ppm, solid samples are reported as mg/kg which is equivalent to ppm.

Samples will be retained for a period of time, in suitable conditions appropriate to the analyses requested.

This laboratory is accredited by International Accreditation New Zealand and its reports are recognised in all countries affiliated to the International Laboratory Accreditation Co-operation Mutual Recognition Arrangement (ILAC-MRA). The tests reported have been performed in accordance with our terms of accreditation, with the exception of tests marked "not an accredited test", which are outside the scope of this laboratory's accreditation.

This report may not be reproduced except in full without the written approval of this laboratory.





Report Released By

Rob Deacon



Analytical Report

Report Number: 21/13724 Issue: 1

07 July 2021

P O Box 642 LEVIN 5540 Attention: Bruce Marshall

Downer EDI Levin - Landfill

Sample 21/13724			Map Ref.	Date Sampled 01/06/2021 00:00		Received 2021 08:25	Order No.
Notes: 21	3700-0 Levin Landfill Sample						
	Test	Result	Units		Test Date	Signatory	
0001	pH	7.7			24/06/2021	Jennifer Mor	
0002	Suspended Solids - Total	14	g/m³		23/06/2021	Gordon McA	
0040	Total (NP) Organic Carbon	4.6	g/m³		25/06/2021	Sharon van	Soest KTP
0052	Alkalinity - Total	56	g CaCO3/m³		24/06/2021	Jennifer Mor	nt KTP
0055	Conductivity at 25°C	24.6	mS/m		24/06/2021	Jennifer Mor	nt KTP
0081	Chemical Oxygen Demand	< 15	g/m³		23/06/2021	Gordon McA	rthur KTP
0180	BOD5 - Soluble Carbonaceous	< 1	g/m³		23/06/2021	Marylou Cab	ral KTP
0602	Chloride	24.7	g/m³		25/06/2021	Divina Lagaz	on KTP
0605	Nitrate - Nitrogen	0.78	g/m³		25/06/2021	Divina Lagaz	on KTP
0607	Sulphate	18.2	g/m³		25/06/2021	Divina Lagaz	on KTP
0760	Ammonia Nitrogen	0.09	g/m³		23/06/2021	Divina Lagaz	on KTP
1642	Total Hardness	63	g CaCO3/m³		23/06/2021	Edwin Lowe	KTP
1810	Calcium - Dissolved	14.0	g/m³		23/06/2021	Edwin Lowe	KTP
1819	Iron - Dissolved	0.020	g/m³		23/06/2021	Edwin Lowe	KTP
1822	Magnesium - Dissolved	6.73	g/m³		23/06/2021	Edwin Lowe	KTP
1834	Sodium - Dissolved	21.2	g/m³		23/06/2021	Edwin Lowe	KTP
2088	Dissolved Reactive Phosphorus	s0.011	g/m³		23/06/2021	Divina Lagaz	on KTP
6701	Aluminium - Dissolved	0.004	g/m³		23/06/2021	Sharon van	Soest KTP
6703	Arsenic - Dissolved	< 0.001	g/m³		23/06/2021	Sharon van	Soest KTP
6707	Boron - Dissolved	0.05	g/m³		23/06/2021	Sharon van	Soest KTP
6708	Cadmium - Dissolved	< 0.0002	g/m³		23/06/2021	Sharon van	Soest KTP
6711	Chromium - Dissolved	< 0.001	g/m³		23/06/2021	Sharon van	Soest KTP
6713	Copper - Dissolved	0.0009	g/m³		23/06/2021	Sharon van	Soest KTP
6718	Lead - Dissolved	< 0.0005	g/m³		23/06/2021	Sharon van	
6721	Manganese - Dissolved	0.0231	g/m³		23/06/2021	Sharon van	Soest KTP
6722	Mercury - Dissolved	< 0.0005	g/m³		23/06/2021	Sharon van	Soest KTP
6724	Nickel - Dissolved	< 0.0005	g/m³		23/06/2021	Sharon van	Soest KTP
6726	Potassium - Dissolved	3.25	g/m³		23/06/2021	Sharon van	Soest KTP
6738	Zinc - Dissolved	0.010	g/m³		23/06/2021	Sharon van	Soest KTP
M0104	E. coli	140	cfu/100mL		23/06/2021	Yuemei Yu k	
	Volatile Fatty Acids	< 5 *	g/m³				gh Transcribed
	relation and relati		9,			by	ga
MO-5002	Total Halogenated Phenolics	< 0.05	g/m³			•	gh Transcribed
0002		. 0.00	∌,…			by	J
P1859	Sample Filtration	Completed			23/06/2021	Harsimran D	hanoa .

Comments:

Sampled by customer using ELS approved containers.

All samples analysed as we receive them. Delivery was within the correct time and temperature conditions.

Test Methodology:

0,	<u>.</u>	_
Test	Methodology	Detection Limit
рН	Dedicated pH meter following APHA Online Edition Method 4500-H B.	0.1
Suspended Solids - Total	APHA Online Edition Method 2540 D	3 g/m³
Total (NP) Organic Carbon	Total Non-Purgeable Organic Carbon using TOC analyser. APHA Online Edition 5310 B.	0.1 g/m³
Alkalinity - Total	APHA Online Edition Method 2320 B	1 g CaCO3/m³
Conductivity at 25°C	APHA Online Edition Method 2510 B.	0.1 mS/m
Chemical Oxygen Demand	APHA Online Edition Method 5220 D.	15 g/m³
BOD5 - Soluble Carbonaceous	APHA Online Edition Method 5210 B. The sample is filtered through Whatman GFC and treated with nitrification	1 g/m³
	inhibitor.	





Wellington 85 Port Road, Seaview Lower Hutt 5045 Phone: (04) 576-5016

Rolleston 43 Detroit Drive Rolleston 7675 Phone: (03) 343-5227 Dunedin 16 Lorne Street South Dunedin 9012 Phone: (03) 972-7963 Page 1 of 2 Report Number: 21/13724-1 ELS 07 July 2021 19:30:16

^{*} Not an accredited test.

Test	Methodology	Detection Limit
Chloride	Ion Chromatography following APHA 4110B.	0.02 g/m³
Nitrate - Nitrogen	Ion Chromatography following APHA 4110B.	0.01 g/m³
Sulphate	Ion Chromatography following APHA 4110B.	0.02 g/m³
Ammonia Nitrogen	Flow Injection Autoanalyser following APHA Online Edition Method 4500 NH3-H.	0.01 g/m³
Total Hardness	ICP-OES following APHA Online Edition Method 3120 B (modified).	1 g CaCO3/m³
Calcium - Dissolved	ICP-OES following APHA Online Edition Method 3120 B (modified).	0.01 g/m³
Iron - Dissolved	ICP-OES following APHA Online Edition Method 3120 B (modified).	0.005 g/m³
Magnesium - Dissolved	ICP-OES following APHA Online Edition Method 3120 B (modified).	0.01 g/m³
Sodium - Dissolved	ICP-OES following APHA Online Edition Method 3120 B (modified).	0.02 g/m³
Dissolved Reactive Phosphorus	Flow Injection Autoanalyser following APHA Online Edition Method 4500-P G.	0.005 g/m³
Aluminium - Dissolved	ICP-MS following APHA Online Edition method 3125 (modified).	0.002 g/m³
Arsenic - Dissolved	ICP-MS following APHA Online Edition method 3125 (modified).	0.001 g/m³
Boron - Dissolved	ICP-MS following APHA Online Edition method 3125 (modified).	0.03 g/m³
Cadmium - Dissolved	ICP-MS following APHA Online Edition method 3125 (modified).	0.0002 g/m ³
Chromium - Dissolved	ICP-MS following APHA Online Edition method 3125 (modified).	0.001 g/m³
Copper - Dissolved	ICP-MS following APHA Online Edition method 3125 (modified).	0.0005 g/m³
Lead - Dissolved	ICP-MS following APHA Online Edition method 3125 (modified).	0.0005 g/m³
Manganese - Dissolved	ICP-MS following APHA Online Edition method 3125 (modified).	0.0005 g/m³
Mercury - Dissolved	ICP-MS following APHA Online Edition method 3125 (modified).	0.0005 g/m³
Nickel - Dissolved	ICP-MS following APHA Online Edition method 3125 (modified).	0.0005 g/m³
Potassium - Dissolved	ICP-MS following APHA Online Edition method 3125 (modified)	0.01 g/m³
Zinc - Dissolved	ICP-MS following APHA Online Edition method 3125 (modified).	0.002 g/m³
E. coli	APHA 9222I:Online Edition	1 cfu/100mL
Volatile Fatty Acids	Performed by Eurofins Melbourne following APHA 22nd Edition Method 5560C. Results are reported as acetic acid	5 g/m³
Total Halamanatad Dhanalias	equivalent.	0.0F m/m3
Total Halogenated Phenolics	Analyses at Eurofins Melbourne following Method LTM-INO-4050 Total Phenolics in Waters and solids by CFA	0.05 g/m³
Sample Filtration	Sample filtered through 0.45 micron filter following APHA Online Edition Method 3030B.	n/a

Unless otherwise stated, all tests are performed in Wellington.

The laboratory is not responsible for the information provided by the customer which can affect the validity of the results, for example: sampling information such as date/time, field data etc.

"<" means that no analyte was found in the sample at the level of detection shown. Detection limits are based on a clean matrix and may vary according to individual sample.

For liquid samples g/m3 is the equivalent to mg/L and ppm, solid samples are reported as mg/kg which is equivalent to ppm.

Samples will be retained for a period of time, in suitable conditions appropriate to the analyses requested.

This laboratory is accredited by International Accreditation New Zealand and its reports are recognised in all countries affiliated to the International Laboratory Accreditation Co-operation Mutual Recognition Arrangement (ILAC-MRA). The tests reported have been performed in accordance with our terms of accreditation, with the exception of tests marked "not an accredited test", which are outside the scope of this laboratory's accreditation.

This report may not be reproduced except in full without the written approval of this laboratory.





Report Released By

Rob Deacon



Analytical Report Interim

Downer EDI Levin - Landfill

P O Box 642 LEVIN 5540

Attention: Bruce Marshall

Issue: 1

01 June 2021

Report Number: 21/13725

Sample 21/13725 Notes: 21	Site -01 Levin HS3 3701-0 Levin Landfill Sample		Map Ref.	Date Sampled 01/06/2021 00:00	Date F	Received	Order No.
	Test	Result	Units		Test Date	Signatory	
0001	Hq	Not Available				,	
0002	Suspended Solids - Total	Not Available	g/m³				
0040	Total (NP) Organic Carbon	Not Available	g/m³				
0052	Alkalinity - Total	Not Available	g CaCO3/m³				
0055	Conductivity at 25°C	Not Available	mS/m				
0081	Chemical Oxygen Demand	Not Available	g/m³				
0180	BOD5 - Soluble Carbonaceous	Not Available	g/m³				
0602	Chloride	Not Available	g/m³				
0605	Nitrate - Nitrogen	Not Available	g/m³				
0607	Sulphate	Not Available	g/m³				
0760	Ammonia Nitrogen	Not Available	g/m³				
1642	Total Hardness	Not Available	g CaCO3/m³				
1810	Calcium - Dissolved	Not Available	g/m³				
1819	Iron - Dissolved	Not Available	g/m³				
1822	Magnesium - Dissolved	Not Available	g/m³				
1834	Sodium - Dissolved	Not Available	g/m³				
2088	Dissolved Reactive Phosphorus	Not Available	g/m³				
6701	Aluminium - Dissolved	Not Available	g/m³				
6703	Arsenic - Dissolved	Not Available	g/m³				
6707	Boron - Dissolved	Not Available	g/m³				
6708	Cadmium - Dissolved	Not Available	g/m³				
6711	Chromium - Dissolved	Not Available	g/m³				
6713	Copper - Dissolved	Not Available	g/m³				
6718	Lead - Dissolved	Not Available	g/m³				
6721	Manganese - Dissolved	Not Available	g/m³				
6722	Mercury - Dissolved	Not Available	g/m³				
6724	Nickel - Dissolved	Not Available	g/m³				
6726	Potassium - Dissolved	Not Available	g/m³				
6738	Zinc - Dissolved	Not Available	g/m³				
M0104	E. coli	Not Available	cfu/100mL				
	Volatile Fatty Acids	Not Available *	g/m³				
	Total Halogenated Phenolics	Not Available	g/m³				
P1859	Sample Filtration	Not Available					

Comments:

Sampled by customer using ELS approved containers.

All samples analysed as we receive them. Delivery was within the correct time and temperature conditions.

Test Methodology:

	·	1
Test	Methodology	Detection Limit
рН	Dedicated pH meter following APHA Online Edition Method 4500-H B.	0.1
Suspended Solids - Total	APHA Online Edition Method 2540 D	3 g/m³
Total (NP) Organic Carbon	Total Non-Purgeable Organic Carbon using TOC analyser. APHA Online Edition 5310 B.	0.1 g/m³
Alkalinity - Total	APHA Online Edition Method 2320 B	1 g CaCO3/m³
Conductivity at 25°C	APHA Online Edition Method 2510 B.	0.1 mS/m
Chemical Oxygen Demand	APHA Online Edition Method 5220 D.	15 g/m³
BOD5 - Soluble Carbonaceous	APHA Online Edition Method 5210 B. The sample is filtered through Whatman GFC and treated with nitrification	1 g/m³
	inhibitor.	

Wellington 85 Port Road, Seaview Lower Hutt 5045 Phone: (04) 576-5016

Rolleston 43 Detroit Drive Rolleston 7675 Phone: (03) 343-5227 Dunedin 16 Lorne Street South Dunedin 9012 Phone: (03) 972-7963 Page 1 of 2 Report Number: 21/13725-1 ELS

01 June 2021 16:51:12

^{*} Not an accredited test.

Test	Methodology	Detection Limit
Chloride	Ion Chromatography following APHA 4110B.	0.02 g/m ³
Nitrate - Nitrogen	Ion Chromatography following APHA 4110B.	0.01 g/m³
Sulphate	Ion Chromatography following APHA 4110B.	0.02 g/m³
Ammonia Nitrogen	Flow Injection Autoanalyser following APHA Online Edition Method 4500 NH3-H.	0.01 g/m³
Total Hardness	ICP-OES following APHA Online Edition Method 3120 B (modified).	1 g CaCO3/m³
Calcium - Dissolved	ICP-OES following APHA Online Edition Method 3120 B (modified).	0.01 g/m³
Iron - Dissolved	ICP-OES following APHA Online Edition Method 3120 B (modified).	0.005 g/m³
Magnesium - Dissolved	ICP-OES following APHA Online Edition Method 3120 B (modified).	0.01 g/m³
Sodium - Dissolved	ICP-OES following APHA Online Edition Method 3120 B (modified).	0.02 g/m ³
Dissolved Reactive Phosphorus	Flow Injection Autoanalyser following APHA Online Edition Method 4500-P G.	0.005 g/m³
Aluminium - Dissolved	ICP-MS following APHA Online Edition method 3125 (modified).	0.002 g/m³
Arsenic - Dissolved	ICP-MS following APHA Online Edition method 3125 (modified).	0.001 g/m³
Boron - Dissolved	ICP-MS following APHA Online Edition method 3125 (modified).	0.03 g/m³
Cadmium - Dissolved	ICP-MS following APHA Online Edition method 3125 (modified).	0.0002 g/m³
Chromium - Dissolved	ICP-MS following APHA Online Edition method 3125 (modified).	0.001 g/m³
Copper - Dissolved	ICP-MS following APHA Online Edition method 3125 (modified).	0.0005 g/m³
Lead - Dissolved	ICP-MS following APHA Online Edition method 3125 (modified).	0.0005 g/m³
Manganese - Dissolved	ICP-MS following APHA Online Edition method 3125 (modified).	0.0005 g/m³
Mercury - Dissolved	ICP-MS following APHA Online Edition method 3125 (modified).	0.0005 g/m³
Nickel - Dissolved	ICP-MS following APHA Online Edition method 3125 (modified).	0.0005 g/m³
Potassium - Dissolved	ICP-MS following APHA Online Edition method 3125 (modified)	0.01 g/m³
Zinc - Dissolved	ICP-MS following APHA Online Edition method 3125 (modified).	0.002 g/m³
E. coli	APHA 9222I:Online Edition	1 cfu/100mL
Volatile Fatty Acids	Performed by Eurofins Melbourne following APHA 22nd Edition Method 5560C. Results are reported as acetic acid equivalent.	5 g/m³
Total Halogenated Phenolics	Analyses at Eurofins Melbourne following Method LTM-INO-4050 Total Phenolics in Waters and solids by CFA	0.05 g/m³
Sample Filtration	Sample filtered through 0.45 micron filter following APHA Online Edition Method 3030B.	n/a

Unless otherwise stated, all tests are performed in Wellington.

The laboratory is not responsible for the information provided by the customer which can affect the validity of the results, for example: sampling information such as date/time, field data etc.

"<" means that no analyte was found in the sample at the level of detection shown. Detection limits are based on a clean matrix and may vary according to individual sample.

For liquid samples g/m3 is the equivalent to mg/L and ppm, solid samples are reported as mg/kg which is equivalent to ppm.

Samples will be retained for a period of time, in suitable conditions appropriate to the analyses requested.

Report Released By Rob Deacon



Eurofins ELS Limited

Analytical Report

Report Number: 21/17686 Issue: 1

22 July 2021

LEVIN 5540 Attention: Bruce Marshall

Downer EDI Levin - Landfill

Sample 21/17686 Notes: 21	Site G-01 Levin C2dd I7257-0 Levin Landfill		Map Ref.	Date Sampled 16/07/2021 00:00		eceived 2021 14:17	Order No.
	Test	Result	Units		Test Date	Signatory	
0001	рН	7.6			16/07/2021	Jennifer Mont	KTP
0055	Conductivity at 25°C	55.3	mS/m		16/07/2021	Jennifer Mont	KTP
0081	Chemical Oxygen Demand	18	g/m³		20/07/2021	Gordon McAr	thur KTP
0180	BOD5 - Soluble Carbonaceous	s < 6	g/m³		17/07/2021	Marylou Cabr	al KTP
0602	Chloride	42.3	g/m³		19/07/2021	Divina Lagazo	on KTP
0605	Nitrate - Nitrogen	< 0.01	g/m³		19/07/2021	Divina Lagazo	on KTP
0760	Ammonia Nitrogen	0.35	g/m³		20/07/2021	Divina Lagazo	on KTP
6701	Aluminium - Dissolved	< 0.002	g/m³		17/07/2021	Sharon van S	oest KTP
6707	Boron - Dissolved	0.07	g/m³		17/07/2021	Sharon van S	oest KTP
6718	Lead - Dissolved	< 0.0005	g/m³		17/07/2021	Sharon van S	oest KTP
6721	Manganese - Dissolved	0.641	g/m³		17/07/2021	Sharon van S	oest KTP
6722	Mercury - Dissolved	< 0.0005	g/m³		17/07/2021	Sharon van S	oest KTP
6724	Nickel - Dissolved	< 0.0005	g/m³		17/07/2021	Sharon van S	oest KTP
M0104	E. coli	< 4	cfu/100mL		16/07/2021	Sunita Raju K	TP
P1859	Sample Filtration	Completed			17/07/2021	Emily Couper	

Comments:

Sampled by customer using ELS approved containers.

All samples analysed as we receive them. Delivery was within the correct time and temperature conditions.

Test Methodology:

Test	Methodology	Detection Limit
рН	Dedicated pH meter following APHA Online Edition Method 4500-H B.	0.1
Conductivity at 25°C	APHA Online Edition Method 2510 B.	0.1 mS/m
Chemical Oxygen Demand	APHA Online Edition Method 5220 D.	15 g/m³
BOD5 - Soluble Carbonaceous	APHA Online Edition Method 5210 B. The sample is filtered through Whatman GFC and treated with nitrification inhibitor.	1 g/m³
Chloride	Ion Chromatography following APHA 4110B.	0.02 g/m³
Nitrate - Nitrogen	Ion Chromatography following APHA 4110B.	0.01 g/m³
Ammonia Nitrogen	Flow Injection Autoanalyser following APHA Online Edition Method 4500 NH3-H.	0.01 g/m³
Aluminium - Dissolved	ICP-MS following APHA Online Edition method 3125 (modified).	0.002 g/m³
Boron - Dissolved	ICP-MS following APHA Online Edition method 3125 (modified).	0.03 g/m³
Lead - Dissolved	ICP-MS following APHA Online Edition method 3125 (modified).	0.0005 g/m³
Manganese - Dissolved	ICP-MS following APHA Online Edition method 3125 (modified).	0.0005 g/m³
Mercury - Dissolved	ICP-MS following APHA Online Edition method 3125 (modified).	0.0005 g/m³
Nickel - Dissolved	ICP-MS following APHA Online Edition method 3125 (modified).	0.0005 g/m³
E. coli	APHA 9222I:Online Edition	1 cfu/100mL
Sample Filtration	Sample filtered through 0.45 micron filter following APHA Online Edition Method 3030B.	n/a

Unless otherwise stated, all tests are performed in Wellington.

The laboratory is not responsible for the information provided by the customer which can affect the validity of the results, for example: sampling information such as date/time, field data etc.

"<" means that no analyte was found in the sample at the level of detection shown. Detection limits are based on a clean matrix and may vary according to individual sample.

For liquid samples g/m3 is the equivalent to mg/L and ppm, solid samples are reported as mg/kg which is equivalent to nom

Samples will be retained for a period of time, in suitable conditions appropriate to the analyses requested.

This laboratory is accredited by International Accreditation New Zealand and its reports are recognised in all countries affiliated to the International Laboratory Accreditation Co-operation Mutual Recognition Arrangement (ILAC-MRA). The tests reported have been performed in accordance with our terms of accreditation, with the exception of tests marked "not an accredited test", which are outside the scope of this laboratory's accreditation.

This report may not be reproduced except in full without the written approval of this laboratory.





Wellington 85 Port Road, Seaview Lower Hutt 5045 Phone: (04) 576-5016

Rolleston 43 Detroit Drive Rolleston 7675 Phone: (03) 343-5227 Dunedin 16 Lorne Street South Dunedin 9012 Phone: (03) 972-7963

Page 1 of 1
Report Number: 21/17686-1 ELS
22 July 2021 16:00:17

Report Released By

Rob Deacon



Eurofins ELS Limited

Analytical Report

al ReportReport Number: 21/17687

Issue: 1

27 July 2021

LEVIN 5540 Attention: Bruce Marshall

Downer EDI Levin - Landfill

Sample 21/17687 Notes: 21	Site 7-01 Levin E1d 17258-0 Levin Landfill		Map Ref.	Date Sampled 19/07/2021 00:00		eceived Order No. 2021 07:46 0
	Test	Result	Units		Test Date	Signatory
0001	рН	7.7			20/07/2021	Gordon McArthur KTP
0055	Conductivity at 25°C	43.6	mS/m		20/07/2021	Gordon McArthur KTP
0081	Chemical Oxygen Demand	75	g/m³		20/07/2021	Gordon McArthur KTP
0180	BOD5 - Soluble Carbonaceous	< 6	g/m³		21/07/2021	Gordon McArthur KTP
0602	Chloride	40.4	g/m³		22/07/2021	Divina Lagazon KTP
0605	Nitrate - Nitrogen	< 0.01	g/m³		22/07/2021	Divina Lagazon KTP
0760	Ammonia Nitrogen	0.28	g/m³		20/07/2021	Divina Lagazon KTP
6701	Aluminium - Dissolved	0.006	g/m³		21/07/2021	Sharon van Soest KTP
6707	Boron - Dissolved	0.05	g/m³		21/07/2021	Sharon van Soest KTP
6717	Iron - Dissolved	0.19	g/m³		21/07/2021	Sharon van Soest KTP
6718	Lead - Dissolved	0.0151	g/m³		21/07/2021	Sharon van Soest KTP
6721	Manganese - Dissolved	0.280	g/m³		21/07/2021	Sharon van Soest KTP
6722	Mercury - Dissolved	< 0.0005	g/m³		21/07/2021	Sharon van Soest KTP
6724	Nickel - Dissolved	0.0007	g/m³		21/07/2021	Sharon van Soest KTP
6731	Sodium - Dissolved	36.6	g/m³		24/07/2021	Sharon van Soest KTP
M0104	E. coli	200	cfu/100mL		20/07/2021	Maria Norris KTP
P1859	Sample Filtration	Completed			20/07/2021	Emily Couper .

Comments:

Sampled by customer using ELS approved containers.

All samples analysed as we receive them. Delivery was within the correct time and temperature conditions.

Test Methodology:

Test	Methodology	Detection Limit
рН	Dedicated pH meter following APHA Online Edition Method 4500-H B.	0.1
Conductivity at 25°C	APHA Online Edition Method 2510 B.	0.1 mS/m
Chemical Oxygen Demand	APHA Online Edition Method 5220 D.	15 g/m³
BOD5 - Soluble Carbonaceous	APHA Online Edition Method 5210 B. The sample is filtered through Whatman GFC and treated with nitrification	1 g/m³
	inhibitor.	
Chloride	Ion Chromatography following APHA 4110B.	0.02 g/m³
Nitrate - Nitrogen	Ion Chromatography following APHA 4110B.	0.01 g/m³
Ammonia Nitrogen	Flow Injection Autoanalyser following APHA Online Edition Method 4500 NH3-H.	0.01 g/m³
Aluminium - Dissolved	ICP-MS following APHA Online Edition method 3125 (modified).	0.002 g/m³
Boron - Dissolved	ICP-MS following APHA Online Edition method 3125 (modified).	0.03 g/m³
Iron - Dissolved	ICP-MS following APHA Online Edition method 3125 (modified).	0.01 g/m³
Lead - Dissolved	ICP-MS following APHA Online Edition method 3125 (modified).	0.0005 g/m³
Manganese - Dissolved	ICP-MS following APHA Online Edition method 3125 (modified).	0.0005 g/m³
Mercury - Dissolved	ICP-MS following APHA Online Edition method 3125 (modified).	0.0005 g/m³
Nickel - Dissolved	ICP-MS following APHA Online Edition method 3125 (modified).	0.0005 g/m³
Sodium - Dissolved	ICP-MS following APHA Online Edition method 3125 (modified)	0.01 g/m³
E. coli	APHA 9222I:Online Edition	1 cfu/100mL
Sample Filtration	Sample filtered through 0.45 micron filter following APHA Online Edition Method 3030B.	n/a

Unless otherwise stated, all tests are performed in Wellington.

The laboratory is not responsible for the information provided by the customer which can affect the validity of the results, for example: sampling information such as date/time, field data etc.

"<" means that no analyte was found in the sample at the level of detection shown. Detection limits are based on a clean matrix and may vary according to individual sample.

For liquid samples g/m3 is the equivalent to mg/L and ppm, solid samples are reported as mg/kg which is equivalent to ppm.

Samples will be retained for a period of time, in suitable conditions appropriate to the analyses requested.





Wellington 85 Port Road, Seaview Lower Hutt 5045 Phone: (04) 576-5016

Rolleston 43 Detroit Drive Rolleston 7675 Phone: (03) 343-5227 Dunedin 16 Lorne Street South Dunedin 9012 Phone: (03) 972-7963

Page 1 of 2 Report Number: 21/17687-1 ELS 27 July 2021 19:30:12

Report Released By

Rob Deacon

This laboratory is accredited by International Accreditation New Zealand and its reports are recognised in all countries affiliated to the International Laboratory Accreditation Co-operation Mutual Recognition Arrangement (ILAC-MRA). The tests reported have been performed in accordance with our terms of accreditation, with the exception of tests marked "not an accredited test", which are outside the scope of this laboratory's accreditation.

This report may not be reproduced except in full without the written approval of this laboratory.







Eurofins ELS Limited

Analytical Report

Report Number: 21/17688 Issue: 1

27 July 2021

LEVIN 5540 Attention: Bruce Marshall

Downer EDI Levin - Landfill

Sample 21/17688 Notes: 21	Site -01 Levin E2d 7259-0 Levin Landfill		Map Ref.	Date Sampled 19/07/2021 00:00		eceived 021 07:46	Order No. 0
	Test	Result	Units		Test Date	Signatory	
0001	pН	7.7			20/07/2021	Gordon McArt	thur KTP
0055	Conductivity at 25°C	44.2	mS/m		20/07/2021	Gordon McArt	thur KTP
0081	Chemical Oxygen Demand	< 15	g/m³		20/07/2021	Gordon McArt	thur KTP
0180	BOD5 - Soluble Carbonaceous	< 6	g/m³		21/07/2021	Gordon McArt	thur KTP
0602	Chloride	40.7	g/m³		22/07/2021	Divina Lagazo	on KTP
0605	Nitrate - Nitrogen	< 0.01	g/m³		22/07/2021	Divina Lagazo	on KTP
0760	Ammonia Nitrogen	0.26	g/m³		20/07/2021	Divina Lagazo	on KTP
6701	Aluminium - Dissolved	< 0.002	g/m³		21/07/2021	Sharon van S	oest KTP
6707	Boron - Dissolved	0.06	g/m³		21/07/2021	Sharon van S	oest KTP
6718	Lead - Dissolved	< 0.0005	g/m³		21/07/2021	Sharon van S	oest KTP
6721	Manganese - Dissolved	0.405	g/m³		21/07/2021	Sharon van S	oest KTP
6722	Mercury - Dissolved	< 0.0005	g/m³		21/07/2021	Sharon van S	oest KTP
6724	Nickel - Dissolved	< 0.0005	g/m³		21/07/2021	Sharon van S	oest KTP
M0104	E. coli	< 4	cfu/100mL		20/07/2021	Yuemei Yu K	ГР
P1859	Sample Filtration	Completed			20/07/2021	Emily Couper	

Comments:

Sampled by customer using ELS approved containers.

All samples analysed as we receive them. Delivery was within the correct time and temperature conditions.

Test Methodology:

Test	Test Methodology	
рН	Dedicated pH meter following APHA Online Edition Method 4500-H B.	0.1
Conductivity at 25°C	APHA Online Edition Method 2510 B.	0.1 mS/m
Chemical Oxygen Demand	APHA Online Edition Method 5220 D.	15 g/m³
BOD5 - Soluble Carbonaceous	APHA Online Edition Method 5210 B. The sample is filtered through Whatman GFC and treated with nitrification	1 g/m³
	inhibitor.	
Chloride	Ion Chromatography following APHA 4110B.	0.02 g/m³
Nitrate - Nitrogen	Ion Chromatography following APHA 4110B.	0.01 g/m³
Ammonia Nitrogen	Flow Injection Autoanalyser following APHA Online Edition Method 4500 NH3-H.	0.01 g/m³
Aluminium - Dissolved	ICP-MS following APHA Online Edition method 3125 (modified).	0.002 g/m³
Boron - Dissolved	ICP-MS following APHA Online Edition method 3125 (modified).	0.03 g/m³
Lead - Dissolved	ICP-MS following APHA Online Edition method 3125 (modified).	0.0005 g/m³
Manganese - Dissolved	ICP-MS following APHA Online Edition method 3125 (modified).	0.0005 g/m³
Mercury - Dissolved	ICP-MS following APHA Online Edition method 3125 (modified).	0.0005 g/m³
Nickel - Dissolved	ICP-MS following APHA Online Edition method 3125 (modified).	0.0005 g/m³
E. coli	APHA 9222I:Online Edition	1 cfu/100mL
Sample Filtration	Sample filtered through 0.45 micron filter following APHA Online Edition Method 3030B.	n/a

Unless otherwise stated, all tests are performed in Wellington.

The laboratory is not responsible for the information provided by the customer which can affect the validity of the results, for example: sampling information such as date/time, field data etc.

"<" means that no analyte was found in the sample at the level of detection shown. Detection limits are based on a clean matrix and may vary according to individual sample.

For liquid samples g/m3 is the equivalent to mg/L and ppm, solid samples are reported as mg/kg which is equivalent to nom

Samples will be retained for a period of time, in suitable conditions appropriate to the analyses requested.

This laboratory is accredited by International Accreditation New Zealand and its reports are recognised in all countries affiliated to the International Laboratory Accreditation Co-operation Mutual Recognition Arrangement (ILAC-MRA). The tests reported have been performed in accordance with our terms of accreditation, with the exception of tests marked "not an accredited test", which are outside the scope of this laboratory's accreditation.

This report may not be reproduced except in full without the written approval of this laboratory.





Wellington 85 Port Road, Seaview Lower Hutt 5045 Phone: (04) 576-5016 Rolleston 43 Detroit Drive Rolleston 7675 Phone: (03) 343-5227 Dunedin 16 Lorne Street South Dunedin 9012 Phone: (03) 972-7963

Page 1 of 1
Report Number: 21/17688-1 ELS
27 July 2021 19:30:12

Report Released By

Rob Deacon



LEVIN 5540

Eurofins ELS Limited

Analytical Report

Report Number: 21/17689 Issue: 1

21 July 2021

Attention: Bruce Marshall

Downer EDI Levin - Landfill

Sample 21/17689 Notes: 21	Site 0-01 Levin G1D 17260-0 Levin Landfill		Map Ref.	Date Sampled 15/07/2021 00:00		eceived 021 14:00	Order No.
	Test	Result	Units		Test Date	Signatory	
0001	рН	7.2			16/07/2021	Jennifer Mont	KTP
0055	Conductivity at 25°C	28.2	mS/m		16/07/2021	Jennifer Mont	KTP
0081	Chemical Oxygen Demand	18	g/m³		16/07/2021	Gordon McArt	hur KTP
0180	BOD5 - Soluble Carbonaceous	< 1	g/m³		16/07/2021	Gordon McArt	hur KTP
0602	Chloride	32.2	g/m³		19/07/2021	Divina Lagazo	n KTP
0605	Nitrate - Nitrogen	< 0.01	g/m³		19/07/2021	Divina Lagazo	n KTP
0760	Ammonia Nitrogen	0.08	g/m³		16/07/2021	Divina Lagazo	n KTP
6701	Aluminium - Dissolved	0.009	g/m³		17/07/2021	Sharon van So	est KTP
6707	Boron - Dissolved	0.05	g/m³		17/07/2021	Sharon van So	est KTP
6718	Lead - Dissolved	0.0021	g/m³		17/07/2021	Sharon van So	est KTP
6721	Manganese - Dissolved	0.0602	g/m³		17/07/2021	Sharon van So	est KTP
6722	Mercury - Dissolved	< 0.0005	g/m³		17/07/2021	Sharon van So	est KTP
6724	Nickel - Dissolved	< 0.0005	g/m³		17/07/2021	Sharon van So	est KTP
M0104	E. coli	< 4	cfu/100mL		15/07/2021	Sunita Raju K	ГР
P1859	Sample Filtration	Completed			15/07/2021	Emily Couper	

Comments:

Sampled by customer using ELS approved containers.

All samples analysed as we receive them. Delivery was within the correct time and temperature conditions.

Test Methodology:

Test	Methodology	Detection Limit		
pH	Dedicated pH meter following APHA Online Edition Method 4500-H B.	0.1		
Conductivity at 25°C	APHA Online Edition Method 2510 B.	0.1 mS/m		
Chemical Oxygen Demand	gen Demand APHA Online Edition Method 5220 D.			
BOD5 - Soluble Carbonaceous	APHA Online Edition Method 5210 B. The sample is filtered through Whatman GFC and treated with nitrification	1 g/m³		
	inhibitor.			
Chloride	Ion Chromatography following APHA 4110B.	0.02 g/m ³		
Nitrate - Nitrogen	Ion Chromatography following APHA 4110B.	0.01 g/m³		
Ammonia Nitrogen	Flow Injection Autoanalyser following APHA Online Edition Method 4500 NH3-H.	0.01 g/m³		
Aluminium - Dissolved	ICP-MS following APHA Online Edition method 3125 (modified).	0.002 g/m ³		
Boron - Dissolved	ICP-MS following APHA Online Edition method 3125 (modified).	0.03 g/m³		
Lead - Dissolved	ICP-MS following APHA Online Edition method 3125 (modified).	0.0005 g/m³		
Manganese - Dissolved	ICP-MS following APHA Online Edition method 3125 (modified).	0.0005 g/m³		
Mercury - Dissolved	ICP-MS following APHA Online Edition method 3125 (modified).	0.0005 g/m³		
Nickel - Dissolved	ICP-MS following APHA Online Edition method 3125 (modified).	0.0005 g/m³		
E. coli	APHA 9222I:Online Edition	1 cfu/100mL		
Sample Filtration	Sample filtered through 0.45 micron filter following APHA Online Edition Method 3030B.	n/a		

Unless otherwise stated, all tests are performed in Wellington.

The laboratory is not responsible for the information provided by the customer which can affect the validity of the results, for example: sampling information such as date/time, field data etc.

"<" means that no analyte was found in the sample at the level of detection shown. Detection limits are based on a clean matrix and may vary according to individual sample.

For liquid samples g/m3 is the equivalent to mg/L and ppm, solid samples are reported as mg/kg which is equivalent to nom

Samples will be retained for a period of time, in suitable conditions appropriate to the analyses requested.

This laboratory is accredited by International Accreditation New Zealand and its reports are recognised in all countries affiliated to the International Laboratory Accreditation Co-operation Mutual Recognition Arrangement (ILAC-MRA). The tests reported have been performed in accordance with our terms of accreditation, with the exception of tests marked "not an accredited test", which are outside the scope of this laboratory's accreditation.

This report may not be reproduced except in full without the written approval of this laboratory.





Wellington 85 Port Road, Seaview Lower Hutt 5045 Phone: (04) 576-5016 Rolleston 43 Detroit Drive Rolleston 7675 Phone: (03) 343-5227 Dunedin 16 Lorne Street South Dunedin 9012 Phone: (03) 972-7963

Page 1 of 1
Report Number: 21/17689-1 ELS
21 July 2021 19:30:12

Report Released By

Rob Deacon



Analytical Report

Report Number: 21/17690 Issue: 1

27 July 2021

P O Box 642 **LEVIN 5540** Attention: Bruce Marshall

Downer EDI Levin - Landfill

Sample 21/17690 Notes: 21	Site -01 Levin Xd1 7261-0 Levin Landfill		Map Ref.	Date Sampled 21/07/2021 00:00		eceived 2021 08:41	Order No.
	Test	Result	Units		Test Date	Signatory	
0001	pH	7.6			22/07/2021	Gordon McA	rthur KTP
0055	Conductivity at 25°C	53.8	mS/m		22/07/2021	Gordon McA	rthur KTP
0081	Chemical Oxygen Demand	34	g/m³		22/07/2021	Marylou Cab	ral KTP
0180	BOD5 - Soluble Carbonaceous	< 6	g/m³		22/07/2021	Gordon McA	rthur KTP
0602	Chloride	57.2	g/m³		23/07/2021	Divina Lagaz	on KTP
0605	Nitrate - Nitrogen	< 0.01	g/m³		23/07/2021	Divina Lagaz	on KTP
0760	Ammonia Nitrogen	0.39	g/m³		22/07/2021	Divina Lagaz	on KTP
6701	Aluminium - Dissolved	< 0.002	g/m³		23/07/2021	Sharon van	Soest KTP
6707	Boron - Dissolved	0.07	g/m³		23/07/2021	Sharon van	Soest KTP
6718	Lead - Dissolved	< 0.0005	g/m³		23/07/2021	Sharon van	Soest KTP
6721	Manganese - Dissolved	0.486	g/m³		23/07/2021	Sharon van	Soest KTP
6722	Mercury - Dissolved	< 0.0005	g/m³		23/07/2021	Sharon van	Soest KTP
6724	Nickel - Dissolved	< 0.0005	g/m³		23/07/2021	Sharon van	Soest KTP
M0104	E. coli	< 4	cfu/100mL		22/07/2021	Maria Norris	KTP
P1859	Sample Filtration	Completed			22/07/2021	Emily Coupe	r.

Comments:

Sampled by customer using ELS approved containers.

All samples analysed as we receive them. Delivery was within the correct time and temperature conditions.

Test Methodology:

Test	Methodology	Detection Limit		
pH	Dedicated pH meter following APHA Online Edition Method 4500-H B.	0.1		
Conductivity at 25°C	APHA Online Edition Method 2510 B.	0.1 mS/m		
Chemical Oxygen Demand	gen Demand APHA Online Edition Method 5220 D.			
BOD5 - Soluble Carbonaceous	APHA Online Edition Method 5210 B. The sample is filtered through Whatman GFC and treated with nitrification	1 g/m³		
	inhibitor.			
Chloride	Ion Chromatography following APHA 4110B.	0.02 g/m ³		
Nitrate - Nitrogen	Ion Chromatography following APHA 4110B.	0.01 g/m³		
Ammonia Nitrogen	Flow Injection Autoanalyser following APHA Online Edition Method 4500 NH3-H.	0.01 g/m³		
Aluminium - Dissolved	ICP-MS following APHA Online Edition method 3125 (modified).	0.002 g/m ³		
Boron - Dissolved	ICP-MS following APHA Online Edition method 3125 (modified).	0.03 g/m³		
Lead - Dissolved	ICP-MS following APHA Online Edition method 3125 (modified).	0.0005 g/m³		
Manganese - Dissolved	ICP-MS following APHA Online Edition method 3125 (modified).	0.0005 g/m³		
Mercury - Dissolved	ICP-MS following APHA Online Edition method 3125 (modified).	0.0005 g/m³		
Nickel - Dissolved	ICP-MS following APHA Online Edition method 3125 (modified).	0.0005 g/m³		
E. coli	APHA 9222I:Online Edition	1 cfu/100mL		
Sample Filtration	Sample filtered through 0.45 micron filter following APHA Online Edition Method 3030B.	n/a		

Unless otherwise stated, all tests are performed in Wellington.

The laboratory is not responsible for the information provided by the customer which can affect the validity of the results, for example: sampling information such as date/time, field data etc.

"<" means that no analyte was found in the sample at the level of detection shown. Detection limits are based on a clean matrix and may vary according to individual sample.

For liquid samples g/m3 is the equivalent to mg/L and ppm, solid samples are reported as mg/kg which is equivalent to

Samples will be retained for a period of time, in suitable conditions appropriate to the analyses requested.

This laboratory is accredited by International Accreditation New Zealand and its reports are recognised in all countries affiliated to the International Laboratory Accreditation Co-operation Mutual Recognition Arrangement (ILAC-MRA). The tests reported have been performed in accordance with our terms of accreditation, with the exception of tests marked "not an accredited test", which are outside the scope of this laboratory's accreditation.

This report may not be reproduced except in full without the written approval of this laboratory.





Wellington 85 Port Road, Seaview Lower Hutt 5045 Phone: (04) 576-5016

43 Detroit Drive Rolleston 7675 Phone: (03) 343-5227

16 Lorne Street South Dunedin 9012 Phone: (03) 972-7963

Page 1 of 1 Report Number: 21/17690-1 ELS 27 July 2021 19:30:12

Report Released By

Rob Deacon



Analytical Report

Report Number: 21/17691

Issue: 1 27 July 2021

P O Box 642 LEVIN 5540 Attention: Bruce Marshall

Downer EDI Levin - Landfill

Sample 21/17691 Notes: 21	Site -01 Levin C1 7262-0 Levin Landfill		Map Ref.	Date Sampled 21/07/2021 00:00		eceived 1021 13:51	Order No.
	Test	Result	Units		Test Date	Signatory	
0001	pH	7.0			22/07/2021	Marylou Cabr	al KTP
0055	Conductivity at 25°C	99.9	mS/m		22/07/2021	Marylou Cabr	al KTP
0081	Chemical Oxygen Demand	43	g/m³		22/07/2021	Marylou Cabr	al KTP
0180	BOD5 - Soluble Carbonaceous	< 6	g/m³		22/07/2021	Gordon McAr	thur KTP
0602	Chloride	128	g/m³		23/07/2021	Divina Lagazo	on KTP
0605	Nitrate - Nitrogen	< 0.10	g/m³		23/07/2021	Divina Lagazo	on KTP
0760	Ammonia Nitrogen	1.97	g/m³		22/07/2021	Divina Lagazo	on KTP
6701	Aluminium - Dissolved	0.013	g/m³		22/07/2021	Sharon van S	oest KTP
6707	Boron - Dissolved	0.84	g/m³		22/07/2021	Sharon van S	oest KTP
6718	Lead - Dissolved	< 0.0005	g/m³		22/07/2021	Sharon van S	oest KTP
6721	Manganese - Dissolved	0.279	g/m³		22/07/2021	Sharon van S	oest KTP
6722	Mercury - Dissolved	< 0.0005	g/m³		22/07/2021	Sharon van S	oest KTP
6724	Nickel - Dissolved	0.0009	g/m³		22/07/2021	Sharon van S	oest KTP
M0104	E. coli	< 4	cfu/100mL		21/07/2021	Maria Norris h	KTP
P1859	Sample Filtration	Completed			21/07/2021	Emily Couper	

Comments:

Sampled by customer using ELS approved containers.

All samples analysed as we receive them. Delivery was within the correct time and temperature conditions.

Test Methodology:

Test	Methodology	Detection Limit		
pH	Dedicated pH meter following APHA Online Edition Method 4500-H B.	0.1		
Conductivity at 25°C	APHA Online Edition Method 2510 B.	0.1 mS/m		
Chemical Oxygen Demand	gen Demand APHA Online Edition Method 5220 D.			
BOD5 - Soluble Carbonaceous	APHA Online Edition Method 5210 B. The sample is filtered through Whatman GFC and treated with nitrification	1 g/m³		
	inhibitor.			
Chloride	Ion Chromatography following APHA 4110B.	0.02 g/m ³		
Nitrate - Nitrogen	Ion Chromatography following APHA 4110B.	0.01 g/m³		
Ammonia Nitrogen	Flow Injection Autoanalyser following APHA Online Edition Method 4500 NH3-H.	0.01 g/m³		
Aluminium - Dissolved	ICP-MS following APHA Online Edition method 3125 (modified).	0.002 g/m ³		
Boron - Dissolved	ICP-MS following APHA Online Edition method 3125 (modified).	0.03 g/m³		
Lead - Dissolved	ICP-MS following APHA Online Edition method 3125 (modified).	0.0005 g/m³		
Manganese - Dissolved	ICP-MS following APHA Online Edition method 3125 (modified).	0.0005 g/m³		
Mercury - Dissolved	ICP-MS following APHA Online Edition method 3125 (modified).	0.0005 g/m³		
Nickel - Dissolved	ICP-MS following APHA Online Edition method 3125 (modified).	0.0005 g/m³		
E. coli	APHA 9222I:Online Edition	1 cfu/100mL		
Sample Filtration	Sample filtered through 0.45 micron filter following APHA Online Edition Method 3030B.	n/a		

Unless otherwise stated, all tests are performed in Wellington.

The laboratory is not responsible for the information provided by the customer which can affect the validity of the results, for example: sampling information such as date/time, field data etc.

"<" means that no analyte was found in the sample at the level of detection shown. Detection limits are based on a clean matrix and may vary according to individual sample.

For liquid samples g/m3 is the equivalent to mg/L and ppm, solid samples are reported as mg/kg which is equivalent to nom

Samples will be retained for a period of time, in suitable conditions appropriate to the analyses requested.

This laboratory is accredited by International Accreditation New Zealand and its reports are recognised in all countries affiliated to the International Laboratory Accreditation Co-operation Mutual Recognition Arrangement (ILAC-MRA). The tests reported have been performed in accordance with our terms of accreditation, with the exception of tests marked "not an accredited test", which are outside the scope of this laboratory's accreditation.

This report may not be reproduced except in full without the written approval of this laboratory.





Wellington 85 Port Road, Seaview Lower Hutt 5045 Phone: (04) 576-5016

Rolleston 43 Detroit Drive Rolleston 7675 Phone: (03) 343-5227 Dunedin 16 Lorne Street South Dunedin 9012 Phone: (03) 972-7963

Page 1 of 1

Report Number: 21/17691-1 ELS

27 July 2021 19:30:13

Report Released By

Rob Deacon

Email: reportselsnz@eurofins.com Website: http://www.eurofins.co.nz

Page 1 of 1



LEVIN 5540

Downer EDI Levin - Landfill

Attention: Bruce Marshall

Eurofins ELS Limited

Analytical Report

Report Number: 21/17692 Issue: 1

27 July 2021

Sample 21/17692-01 Notes: 217263-0 Le	Site Levin C2		Map Ref.	Date Sampled 21/07/2021 00:00	Date Received 21/07/2021 13:51	Order No.
Test	- · · · · · · · · · · · · · · · · ·	Result	Units		Test Date Signatory	

Notes. 21	7203-0 Levin Landilli				
	Test	Result	Units	Test Date	Signatory
0001	рН	7.3		22/07/2021	Marylou Cabral KTP
0055	Conductivity at 25°C	228	mS/m	22/07/2021	Marylou Cabral KTP
0081	Chemical Oxygen Demand	132	g/m³	22/07/2021	Marylou Cabral KTP
0180	BOD5 - Soluble Carbonaceous	< 6	g/m³	22/07/2021	Gordon McArthur KTP
0602	Chloride	127	g/m³	23/07/2021	Divina Lagazon KTP
0605	Nitrate - Nitrogen	< 0.10	g/m³	23/07/2021	Divina Lagazon KTP
0760	Ammonia Nitrogen	149	g/m³	22/07/2021	Divina Lagazon KTP
6701	Aluminium - Dissolved	0.018	g/m³	22/07/2021	Sharon van Soest KTP
6707	Boron - Dissolved	1.66	g/m³	22/07/2021	Sharon van Soest KTP
6718	Lead - Dissolved	< 0.0005	g/m³	22/07/2021	Sharon van Soest KTP
6721	Manganese - Dissolved	0.0411	g/m³	22/07/2021	Sharon van Soest KTP
6722	Mercury - Dissolved	< 0.0005	g/m³	22/07/2021	Sharon van Soest KTP
6724	Nickel - Dissolved	0.0043	g/m³	22/07/2021	Sharon van Soest KTP
M0104	E. coli	< 4	cfu/100mL	21/07/2021	Maria Norris KTP
P1859	Sample Filtration	Completed		21/07/2021	Emily Couper .

Comments:

Sampled by customer using ELS approved containers.

All samples analysed as we receive them. Delivery was within the correct time and temperature conditions.

Test Methodology:

Test	Methodology	Detection Limit		
рН	Dedicated pH meter following APHA Online Edition Method 4500-H B.	0.1		
Conductivity at 25°C	APHA Online Edition Method 2510 B.	0.1 mS/m		
Chemical Oxygen Demand	APHA Online Edition Method 5220 D.			
BOD5 - Soluble Carbonaceous	APHA Online Edition Method 5210 B. The sample is filtered through Whatman GFC and treated with nitrification	1 g/m³		
	inhibitor.			
Chloride	Ion Chromatography following APHA 4110B.	0.02 g/m³		
Nitrate - Nitrogen	Ion Chromatography following APHA 4110B.	0.01 g/m³		
Ammonia Nitrogen	Flow Injection Autoanalyser following APHA Online Edition Method 4500 NH3-H.	0.01 g/m³		
Aluminium - Dissolved	ICP-MS following APHA Online Edition method 3125 (modified).	0.002 g/m³		
Boron - Dissolved	ICP-MS following APHA Online Edition method 3125 (modified).	0.03 g/m³		
Lead - Dissolved	ICP-MS following APHA Online Edition method 3125 (modified).	0.0005 g/m³		
Manganese - Dissolved	ICP-MS following APHA Online Edition method 3125 (modified).	0.0005 g/m³		
Mercury - Dissolved	ICP-MS following APHA Online Edition method 3125 (modified).	0.0005 g/m³		
Nickel - Dissolved	ICP-MS following APHA Online Edition method 3125 (modified).	0.0005 g/m³		
E. coli	APHA 9222I:Online Edition	1 cfu/100mL		
Sample Filtration	Sample filtered through 0.45 micron filter following APHA Online Edition Method 3030B.	n/a		

Unless otherwise stated, all tests are performed in Wellington.

The laboratory is not responsible for the information provided by the customer which can affect the validity of the results, for example: sampling information such as date/time, field data etc.

"<" means that no analyte was found in the sample at the level of detection shown. Detection limits are based on a clean matrix and may vary according to individual sample.

For liquid samples g/m3 is the equivalent to mg/L and ppm, solid samples are reported as mg/kg which is equivalent to nom

Samples will be retained for a period of time, in suitable conditions appropriate to the analyses requested.

This laboratory is accredited by International Accreditation New Zealand and its reports are recognised in all countries affiliated to the International Laboratory Accreditation Co-operation Mutual Recognition Arrangement (ILAC-MRA). The tests reported have been performed in accordance with our terms of accreditation, with the exception of tests marked "not an accredited test", which are outside the scope of this laboratory's accreditation.

This report may not be reproduced except in full without the written approval of this laboratory.





Wellington 85 Port Road, Seaview Lower Hutt 5045 Phone: (04) 576-5016 Rolleston 43 Detroit Drive Rolleston 7675 Phone: (03) 343-5227 Dunedin 16 Lorne Street South Dunedin 9012 Phone: (03) 972-7963

Page 1 of 1
Report Number: 21/17692-1 ELS
27 July 2021 19:30:15

Report Released By

Rob Deacon



Analytical Report

Report Number: 21/17693 Issue: 1

27 July 2021

P O Box 642 LEVIN 5540 Attention: Bruce Marshall

Downer EDI Levin - Landfill

Sample 21/17693 Notes: 21	Site -01 Levin C2ds 7264-0 Levin Landfill		Map Ref.	Date Sampled 21/07/2021 00:00		eceived 021 13:51	Order No.
	Test	Result	Units		Test Date	Signatory	
0001	рН	7.2			23/07/2021	Marylou Cabra	al KTP
0055	Conductivity at 25°C	105	mS/m		23/07/2021	Marylou Cabra	al KTP
0081	Chemical Oxygen Demand	89	g/m³		22/07/2021	Marylou Cabra	al KTP
0180	BOD5 - Soluble Carbonaceous	< 6	g/m³		22/07/2021	Gordon McArt	hur KTP
0602	Chloride	66.5	g/m³		23/07/2021	Divina Lagazo	n KTP
0605	Nitrate - Nitrogen	< 0.10	g/m³		23/07/2021	Divina Lagazo	n KTP
0760	Ammonia Nitrogen	1.28	g/m³		22/07/2021	Divina Lagazo	n KTP
6701	Aluminium - Dissolved	0.003	g/m³		22/07/2021	Sharon van So	est KTP
6707	Boron - Dissolved	0.87	g/m³		22/07/2021	Sharon van So	est KTP
6718	Lead - Dissolved	< 0.0005	g/m³		22/07/2021	Sharon van So	est KTP
6721	Manganese - Dissolved	1.52	g/m³		22/07/2021	Sharon van So	est KTP
6722	Mercury - Dissolved	< 0.0005	g/m³		22/07/2021	Sharon van So	est KTP
6724	Nickel - Dissolved	0.0025	g/m³		22/07/2021	Sharon van So	est KTP
M0104	E. coli	< 4	cfu/100mL		21/07/2021	Maria Norris K	TP
P1859	Sample Filtration	Completed			21/07/2021	Emily Couper	

Comments:

Sampled by customer using ELS approved containers.

All samples analysed as we receive them. Delivery was within the correct time and temperature conditions.

Test Methodology:

Test	Methodology	Detection Limit		
рН	Dedicated pH meter following APHA Online Edition Method 4500-H B.	0.1		
Conductivity at 25°C	APHA Online Edition Method 2510 B.	0.1 mS/m		
Chemical Oxygen Demand	APHA Online Edition Method 5220 D.			
BOD5 - Soluble Carbonaceous	APHA Online Edition Method 5210 B. The sample is filtered through Whatman GFC and treated with nitrification	1 g/m³		
	inhibitor.			
Chloride	Ion Chromatography following APHA 4110B.	0.02 g/m³		
Nitrate - Nitrogen	Ion Chromatography following APHA 4110B.	0.01 g/m³		
Ammonia Nitrogen	Flow Injection Autoanalyser following APHA Online Edition Method 4500 NH3-H.	0.01 g/m³		
Aluminium - Dissolved	ICP-MS following APHA Online Edition method 3125 (modified).	0.002 g/m³		
Boron - Dissolved	ICP-MS following APHA Online Edition method 3125 (modified).	0.03 g/m³		
Lead - Dissolved	ICP-MS following APHA Online Edition method 3125 (modified).	0.0005 g/m³		
Manganese - Dissolved	ICP-MS following APHA Online Edition method 3125 (modified).	0.0005 g/m³		
Mercury - Dissolved	ICP-MS following APHA Online Edition method 3125 (modified).	0.0005 g/m³		
Nickel - Dissolved	ICP-MS following APHA Online Edition method 3125 (modified).	0.0005 g/m³		
E. coli	APHA 9222I:Online Edition	1 cfu/100mL		
Sample Filtration	Sample filtered through 0.45 micron filter following APHA Online Edition Method 3030B.	n/a		

Unless otherwise stated, all tests are performed in Wellington.

The laboratory is not responsible for the information provided by the customer which can affect the validity of the results, for example: sampling information such as date/time, field data etc.

"<" means that no analyte was found in the sample at the level of detection shown. Detection limits are based on a clean matrix and may vary according to individual sample.

For liquid samples g/m3 is the equivalent to mg/L and ppm, solid samples are reported as mg/kg which is equivalent to nom

Samples will be retained for a period of time, in suitable conditions appropriate to the analyses requested.

This laboratory is accredited by International Accreditation New Zealand and its reports are recognised in all countries affiliated to the International Laboratory Accreditation Co-operation Mutual Recognition Arrangement (ILAC-MRA). The tests reported have been performed in accordance with our terms of accreditation, with the exception of tests marked "not an accredited test", which are outside the scope of this laboratory's accreditation.

This report may not be reproduced except in full without the written approval of this laboratory.





Wellington 85 Port Road, Seaview Lower Hutt 5045 Phone: (04) 576-5016 Rolleston 43 Detroit Drive Rolleston 7675 Phone: (03) 343-5227 Dunedin 16 Lorne Street South Dunedin 9012 Phone: (03) 972-7963

Page 1 of 1
Report Number: 21/17693-1 ELS

Report Released By

Rob Deacon

Email: reportselsnz@eurofins.com Website: http://www.eurofins.co.nz

27 July 2021 19:30:16



Eurofins ELS Limited

Analytical Report

Report Number: 21/17694

Issue: 1 27 July 2021

LEVIN 5540 Attention: Bruce Marshall

Downer EDI Levin - Landfill

Sample 21/17694	Site -01 Levin D4 17265-0 Levin Landfill	l	Map Ref.	Date Sampled 19/07/2021 00:00		eceived 021 07:46	Order No.
	Test	Result	Units		Test Date	Signatory	
0001	рН	7.0			20/07/2021	Gordon McAr	thur KTP
0055	Conductivity at 25°C	29.6	mS/m		20/07/2021	Gordon McAr	thur KTP
0081	Chemical Oxygen Demand	16	g/m³		20/07/2021	Gordon McAr	thur KTP
0180	BOD5 - Soluble Carbonaceous	< 6	g/m³		21/07/2021	Gordon McAr	thur KTP
0602	Chloride	35.6	g/m³		22/07/2021	Divina Lagazo	n KTP
0605	Nitrate - Nitrogen	< 0.01	g/m³		22/07/2021	Divina Lagazo	n KTP
0760	Ammonia Nitrogen	0.25	g/m³		20/07/2021	Divina Lagazo	n KTP
6701	Aluminium - Dissolved	0.002	g/m³		21/07/2021	Sharon van S	oest KTP
6707	Boron - Dissolved	0.03	g/m³		21/07/2021	Sharon van S	oest KTP
6717	Iron - Dissolved	0.71	g/m³		21/07/2021	Sharon van S	oest KTP
6718	Lead - Dissolved	< 0.0005	g/m³		21/07/2021	Sharon van S	oest KTP
6721	Manganese - Dissolved	0.213	g/m³		21/07/2021	Sharon van S	oest KTP
6722	Mercury - Dissolved	< 0.0005	g/m³		21/07/2021	Sharon van S	oest KTP
6724	Nickel - Dissolved	< 0.0005	g/m³		21/07/2021	Sharon van S	oest KTP
6731	Sodium - Dissolved	31.9	g/m³		24/07/2021	Sharon van S	oest KTP
M0104	E. coli	< 4	cfu/100mL		20/07/2021	Yuemei Yu K	ГР
P1859	Sample Filtration	Completed			20/07/2021	Emily Couper	•

Comments:

Sampled by customer using ELS approved containers.

All samples analysed as we receive them. Delivery was within the correct time and temperature conditions.

Test Methodology:

Test	Methodology	Detection Limit
рН	Dedicated pH meter following APHA Online Edition Method 4500-H B.	0.1
Conductivity at 25°C	APHA Online Edition Method 2510 B.	0.1 mS/m
Chemical Oxygen Demand	APHA Online Edition Method 5220 D.	15 g/m³
BOD5 - Soluble Carbonaceous	APHA Online Edition Method 5210 B. The sample is filtered through Whatman GFC and treated with nitrification inhibitor.	1 g/m³
Chloride	Ion Chromatography following APHA 4110B.	0.02 g/m³
Nitrate - Nitrogen	Ion Chromatography following APHA 4110B.	0.01 g/m³
Ammonia Nitrogen	Flow Injection Autoanalyser following APHA Online Edition Method 4500 NH3-H.	0.01 g/m³
Aluminium - Dissolved	ICP-MS following APHA Online Edition method 3125 (modified).	0.002 g/m ³
Boron - Dissolved	ICP-MS following APHA Online Edition method 3125 (modified).	0.03 g/m³
Iron - Dissolved	ICP-MS following APHA Online Edition method 3125 (modified).	0.01 g/m³
Lead - Dissolved	ICP-MS following APHA Online Edition method 3125 (modified).	0.0005 g/m³
Manganese - Dissolved	ICP-MS following APHA Online Edition method 3125 (modified).	0.0005 g/m³
Mercury - Dissolved	ICP-MS following APHA Online Edition method 3125 (modified).	0.0005 g/m³
Nickel - Dissolved	ICP-MS following APHA Online Edition method 3125 (modified).	0.0005 g/m³
Sodium - Dissolved	ICP-MS following APHA Online Edition method 3125 (modified)	0.01 g/m³
E. coli	APHA 9222I:Online Edition	1 cfu/100mL
Sample Filtration	Sample filtered through 0.45 micron filter following APHA Online Edition Method 3030B.	n/a

Unless otherwise stated, all tests are performed in Wellington.

The laboratory is not responsible for the information provided by the customer which can affect the validity of the results, for example: sampling information such as date/time, field data etc.

"<" means that no analyte was found in the sample at the level of detection shown. Detection limits are based on a clean matrix and may vary according to individual sample.

For liquid samples g/m3 is the equivalent to mg/L and ppm, solid samples are reported as mg/kg which is equivalent to ppm.

Samples will be retained for a period of time, in suitable conditions appropriate to the analyses requested.





Wellington 85 Port Road, Seaview Lower Hutt 5045 Phone: (04) 576-5016

Rolleston 43 Detroit Drive Rolleston 7675 Phone: (03) 343-5227 Dunedin 16 Lorne Street South Dunedin 9012 Phone: (03) 972-7963

Page 1 of 2 Report Number: 21/17694-1 ELS 27 July 2021 19:30:17

This laboratory is accredited by International Accreditation New Zealand and its reports are recognised in all countries affiliated to the International Laboratory Accreditation Co-operation Mutual Recognition Arrangement (ILAC-MRA). The tests reported have been performed in accordance with our terms of accreditation, with the exception of tests marked "not an accredited test", which are outside the scope of this laboratory's accreditation.

This report may not be reproduced except in full without the written approval of this laboratory.







Eurofins ELS Limited

Analytical Report

Report Number: 21/17695

Issue: 1 30 July 2021

LEVIN 5540 Attention: Bruce Marshall

Downer EDI Levin - Landfill

Sample 21/17695 Notes: 21	Site -01 Levin B1 7266-0 Levin Landfill		Map Ref.	Date Sampled 21/07/2021 00:00		eceived 2021 08:41	Order No.
	Test	Result	Units		Test Date	Signatory	
0001	pH	7.0			22/07/2021	Gordon McAr	thur KTP
0055	Conductivity at 25°C	185	mS/m		22/07/2021	Gordon McAr	thur KTP
0081	Chemical Oxygen Demand	92	g/m³		22/07/2021	Marylou Cabi	ral KTP
0180	BOD5 - Soluble Carbonaceous	< 6	g/m³		22/07/2021	Gordon McAr	thur KTP
0602	Chloride	263	g/m³		23/07/2021	Divina Lagaz	on KTP
0605	Nitrate - Nitrogen	6.85	g/m³		23/07/2021	Divina Lagaz	on KTP
0760	Ammonia Nitrogen	10.1	g/m³		22/07/2021	Divina Lagaz	on KTP
6701	Aluminium - Dissolved	0.007	g/m³		23/07/2021	Sharon van S	Soest KTP
6707	Boron - Dissolved	1.38	g/m³		23/07/2021	Sharon van S	Soest KTP
6718	Lead - Dissolved	< 0.0005	g/m³		23/07/2021	Sharon van S	Soest KTP
6721	Manganese - Dissolved	8.53	g/m³		28/07/2021	Sharon van S	Soest KTP
6722	Mercury - Dissolved	< 0.0005	g/m³		23/07/2021	Sharon van S	Soest KTP
6724	Nickel - Dissolved	0.0041	g/m³		23/07/2021	Sharon van S	Soest KTP
M0104	E. coli	< 4	cfu/100mL		22/07/2021	Maria Norris	KTP
P1859	Sample Filtration	Completed			22/07/2021	Emily Couper	r.

Comments:

Sampled by customer using ELS approved containers.

All samples analysed as we receive them. Delivery was within the correct time and temperature conditions.

Test Methodology:

Test	Methodology	Detection Limit
pH	Dedicated pH meter following APHA Online Edition Method 4500-H B.	0.1
Conductivity at 25°C	APHA Online Edition Method 2510 B.	0.1 mS/m
Chemical Oxygen Demand	APHA Online Edition Method 5220 D.	15 g/m³
BOD5 - Soluble Carbonaceous	APHA Online Edition Method 5210 B. The sample is filtered through Whatman GFC and treated with nitrification	1 g/m³
	inhibitor.	
Chloride	Ion Chromatography following APHA 4110B.	0.02 g/m ³
Nitrate - Nitrogen	Ion Chromatography following APHA 4110B.	0.01 g/m³
Ammonia Nitrogen	Flow Injection Autoanalyser following APHA Online Edition Method 4500 NH3-H.	0.01 g/m³
Aluminium - Dissolved	ICP-MS following APHA Online Edition method 3125 (modified).	0.002 g/m ³
Boron - Dissolved	ICP-MS following APHA Online Edition method 3125 (modified).	0.03 g/m³
Lead - Dissolved	ICP-MS following APHA Online Edition method 3125 (modified).	0.0005 g/m³
Manganese - Dissolved	ICP-MS following APHA Online Edition method 3125 (modified).	0.0005 g/m³
Mercury - Dissolved	ICP-MS following APHA Online Edition method 3125 (modified).	0.0005 g/m³
Nickel - Dissolved	ICP-MS following APHA Online Edition method 3125 (modified).	0.0005 g/m³
E. coli	APHA 9222I:Online Edition	1 cfu/100mL
Sample Filtration	Sample filtered through 0.45 micron filter following APHA Online Edition Method 3030B.	n/a

Unless otherwise stated, all tests are performed in Wellington.

The laboratory is not responsible for the information provided by the customer which can affect the validity of the results, for example: sampling information such as date/time, field data etc.

"<" means that no analyte was found in the sample at the level of detection shown. Detection limits are based on a clean matrix and may vary according to individual sample.

For liquid samples g/m3 is the equivalent to mg/L and ppm, solid samples are reported as mg/kg which is equivalent to

Samples will be retained for a period of time, in suitable conditions appropriate to the analyses requested.

This laboratory is accredited by International Accreditation New Zealand and its reports are recognised in all countries affiliated to the International Laboratory Accreditation Co-operation Mutual Recognition Arrangement (ILAC-MRA). The tests reported have been performed in accordance with our terms of accreditation, with the exception of tests marked "not an accredited test", which are outside the scope of this laboratory's accreditation.

This report may not be reproduced except in full without the written approval of this laboratory.





Wellington 85 Port Road, Seaview Lower Hutt 5045 Phone: (04) 576-5016

43 Detroit Drive Rolleston 7675 Phone: (03) 343-5227

16 Lorne Street South Dunedin 9012 Phone: (03) 972-7963

Page 1 of 1 Report Number: 21/17695-1 ELS 30 July 2021 16:00:33

Email: reportselsnz@eurofins.com Website: http://www.eurofins.co.nz

Report Released By Rob Deacon



LEVIN 5540

Downer EDI Levin - Landfill

Attention: Bruce Marshall

Eurofins ELS Limited

Analytical Report

Report Number: 21/17696 Issue: 1

30 July 2021

Sample 21/17696 Notes: 21	Site 6-01 Levin B2 17267-0 Levin Landfill		Map Ref.	Date Sampled 21/07/2021 00:00		eceived 021 08:41	Order No.
	Test	Result	Units		Test Date	Signatory	
0001	рН	6.9			22/07/2021	Marylou Cabr	al KTP
0055	Conductivity at 25°C	185	mS/m		22/07/2021	Gordon McArt	thur KTP
0081	Chemical Oxygen Demand	98	g/m³		22/07/2021	Marylou Cabr	al KTP
0180	BOD5 - Soluble Carbonaceous	< 6	g/m³		22/07/2021	Gordon McArt	thur KTP
0602	Chloride	122	g/m³		23/07/2021	Divina Lagazo	n KTP
0605	Nitrate - Nitrogen	27.3	g/m³		23/07/2021	Divina Lagazo	n KTP
0760	Ammonia Nitrogen	33.5	g/m³		22/07/2021	Divina Lagazo	n KTP
6701	Aluminium - Dissolved	0.011	g/m³		23/07/2021	Sharon van S	oest KTP
6707	Boron - Dissolved	1.67	g/m³		23/07/2021	Sharon van S	oest KTP
6718	Lead - Dissolved	< 0.0005	g/m³		23/07/2021	Sharon van S	oest KTP
6721	Manganese - Dissolved	2.47	g/m³		28/07/2021	Sharon van S	oest KTP
6722	Mercury - Dissolved	< 0.0005	g/m³		23/07/2021	Sharon van S	oest KTP
6724	Nickel - Dissolved	0.0027	g/m³		23/07/2021	Sharon van S	oest KTP
M0104	E. coli	< 4	cfu/100mL		22/07/2021	Maria Norris k	(TP
P1859	Sample Filtration	Completed			22/07/2021	Emily Couper	

Comments:

Sampled by customer using ELS approved containers.

All samples analysed as we receive them. Delivery was within the correct time and temperature conditions.

Test Methodology:

Test	Methodology	Detection Limit
рН	Dedicated pH meter following APHA Online Edition Method 4500-H B.	0.1
Conductivity at 25°C	APHA Online Edition Method 2510 B.	0.1 mS/m
Chemical Oxygen Demand	APHA Online Edition Method 5220 D.	15 g/m³
BOD5 - Soluble Carbonaceous	APHA Online Edition Method 5210 B. The sample is filtered through Whatman GFC and treated with nitrification	1 g/m³
	inhibitor.	
Chloride	Ion Chromatography following APHA 4110B.	0.02 g/m³
Nitrate - Nitrogen	Ion Chromatography following APHA 4110B.	0.01 g/m³
Ammonia Nitrogen	Flow Injection Autoanalyser following APHA Online Edition Method 4500 NH3-H.	0.01 g/m³
Aluminium - Dissolved	ICP-MS following APHA Online Edition method 3125 (modified).	0.002 g/m³
Boron - Dissolved	ICP-MS following APHA Online Edition method 3125 (modified).	0.03 g/m³
Lead - Dissolved	ICP-MS following APHA Online Edition method 3125 (modified).	0.0005 g/m³
Manganese - Dissolved	ICP-MS following APHA Online Edition method 3125 (modified).	0.0005 g/m³
Mercury - Dissolved	ICP-MS following APHA Online Edition method 3125 (modified).	0.0005 g/m³
Nickel - Dissolved	ICP-MS following APHA Online Edition method 3125 (modified).	0.0005 g/m³
E. coli	APHA 9222I:Online Edition	1 cfu/100mL
Sample Filtration	Sample filtered through 0.45 micron filter following APHA Online Edition Method 3030B.	n/a

Unless otherwise stated, all tests are performed in Wellington.

The laboratory is not responsible for the information provided by the customer which can affect the validity of the results, for example: sampling information such as date/time, field data etc.

"<" means that no analyte was found in the sample at the level of detection shown. Detection limits are based on a clean matrix and may vary according to individual sample.

For liquid samples g/m3 is the equivalent to mg/L and ppm, solid samples are reported as mg/kg which is equivalent to

Samples will be retained for a period of time, in suitable conditions appropriate to the analyses requested.

This laboratory is accredited by International Accreditation New Zealand and its reports are recognised in all countries affiliated to the International Laboratory Accreditation Co-operation Mutual Recognition Arrangement (ILAC-MRA). The tests reported have been performed in accordance with our terms of accreditation, with the exception of tests marked "not an accredited test", which are outside the scope of this laboratory's accreditation.

This report may not be reproduced except in full without the written approval of this laboratory.





Wellington 85 Port Road, Seaview Lower Hutt 5045 Phone: (04) 576-5016

43 Detroit Drive Rolleston 7675 Phone: (03) 343-5227

16 Lorne Street South Dunedin 9012 Phone: (03) 972-7963

Page 1 of 1 Report Number: 21/17696-1 ELS 30 July 2021 16:00:34

Email: reportselsnz@eurofins.com Website: http://www.eurofins.co.nz

Rob Deacon

Report Released By



LEVIN 5540

Eurofins ELS Limited

Analytical Report

Issue: 1 30 July 2021

Report Number: 21/17697

Attention: Bruce Marshall

Downer EDI Levin - Landfill

Sample 21/17697 Notes: 21	Site 7-01 Levin B3s 7268-0 Levin Landfill		Map Ref.	Date Sampled 21/07/2021 00:00	Date Re 22/07/2	eceived 021 08:41	Order No.
	Test	Result	Units		Test Date	Signatory	
0001	рН	7.5			22/07/2021	Marylou Cabra	l KTP
0055	Conductivity at 25°C	254	mS/m		22/07/2021	Marylou Cabra	l KTP
0081	Chemical Oxygen Demand	369	g/m³		22/07/2021	Marylou Cabra	l KTP
0180	BOD5 - Soluble Carbonaceous	< 6	g/m³		22/07/2021	Gordon McArtl	hur KTP
0602	Chloride	154	g/m³		23/07/2021	Divina Lagazo	n KTP
0605	Nitrate - Nitrogen	< 0.10	g/m³		23/07/2021	Divina Lagazo	n KTP
0760	Ammonia Nitrogen	174	g/m³		22/07/2021	Divina Lagazo	n KTP
6701	Aluminium - Dissolved	0.005	g/m³		23/07/2021	Sharon van So	est KTP
6707	Boron - Dissolved	1.23	g/m³		23/07/2021	Sharon van So	est KTP
6718	Lead - Dissolved	< 0.0005	g/m³		23/07/2021	Sharon van So	est KTP
6721	Manganese - Dissolved	2.59	g/m³		28/07/2021	Sharon van So	est KTP
6722	Mercury - Dissolved	< 0.0005	g/m³		23/07/2021	Sharon van So	est KTP
6724	Nickel - Dissolved	0.0091	g/m³		23/07/2021	Sharon van So	est KTP
M0104	E. coli	< 4	cfu/100mL		22/07/2021	Maria Norris K	TP
P1859	Sample Filtration	Completed			22/07/2021	Emily Couper	

Comments:

Sampled by customer using ELS approved containers.

All samples analysed as we receive them. Delivery was within the correct time and temperature conditions.

Test Methodology:

Test	Methodology	Detection Limit
рН	Dedicated pH meter following APHA Online Edition Method 4500-H B.	0.1
Conductivity at 25°C	APHA Online Edition Method 2510 B.	0.1 mS/m
Chemical Oxygen Demand	APHA Online Edition Method 5220 D.	15 g/m³
BOD5 - Soluble Carbonaceous	APHA Online Edition Method 5210 B. The sample is filtered through Whatman GFC and treated with nitrification	1 g/m³
	inhibitor.	
Chloride	Ion Chromatography following APHA 4110B.	0.02 g/m³
Nitrate - Nitrogen	Ion Chromatography following APHA 4110B.	0.01 g/m³
Ammonia Nitrogen	Flow Injection Autoanalyser following APHA Online Edition Method 4500 NH3-H.	0.01 g/m³
Aluminium - Dissolved	ICP-MS following APHA Online Edition method 3125 (modified).	0.002 g/m³
Boron - Dissolved	ICP-MS following APHA Online Edition method 3125 (modified).	0.03 g/m³
Lead - Dissolved	ICP-MS following APHA Online Edition method 3125 (modified).	0.0005 g/m³
Manganese - Dissolved	ICP-MS following APHA Online Edition method 3125 (modified).	0.0005 g/m³
Mercury - Dissolved	ICP-MS following APHA Online Edition method 3125 (modified).	0.0005 g/m³
Nickel - Dissolved	ICP-MS following APHA Online Edition method 3125 (modified).	0.0005 g/m³
E. coli	APHA 9222I:Online Edition	1 cfu/100mL
Sample Filtration	Sample filtered through 0.45 micron filter following APHA Online Edition Method 3030B.	n/a

Unless otherwise stated, all tests are performed in Wellington.

The laboratory is not responsible for the information provided by the customer which can affect the validity of the results, for example: sampling information such as date/time, field data etc.

"<" means that no analyte was found in the sample at the level of detection shown. Detection limits are based on a clean matrix and may vary according to individual sample.

For liquid samples g/m3 is the equivalent to mg/L and ppm, solid samples are reported as mg/kg which is equivalent to nom

Samples will be retained for a period of time, in suitable conditions appropriate to the analyses requested.

This laboratory is accredited by International Accreditation New Zealand and its reports are recognised in all countries affiliated to the International Laboratory Accreditation Co-operation Mutual Recognition Arrangement (ILAC-MRA). The tests reported have been performed in accordance with our terms of accreditation, with the exception of tests marked "not an accredited test", which are outside the scope of this laboratory's accreditation.

This report may not be reproduced except in full without the written approval of this laboratory.





Wellington 85 Port Road, Seaview Lower Hutt 5045 Phone: (04) 576-5016

Rolleston 43 Detroit Drive Rolleston 7675 Phone: (03) 343-5227 Dunedin 16 Lorne Street South Dunedin 9012 Phone: (03) 972-7963

Page 1 of 1 Report Number: 21/17697-1 ELS 30 July 2021 16:00:35

Email: reportselsnz@eurofins.com Website: http://www.eurofins.co.nz

Report Released By Rob Deacon



Analytical Report

Report Number: 21/17698 Issue: 1

27 July 2021

F O BOX 042	
LEVIN 5540	
Attention: Bruce Marshall	

Downer EDI Levin - Landfill

Sample 21/17698 Notes: 21	Site 3-01 Levin E1s 17269-0 Levin Landfill		Map Ref.	Date Sampled 19/07/2021 00:00		Received 2021 07:46	Order No.
	Test	Result	Units		Test Date	Signatory	
0001	рН	7.1			20/07/2021	Gordon McAi	thur KTP
0055	Conductivity at 25°C	25.8	mS/m		20/07/2021	Gordon McAi	thur KTP
0081	Chemical Oxygen Demand	19	g/m³		20/07/2021	Gordon McAi	thur KTP
0180	BOD5 - Soluble Carbonaceous	< 6	g/m³		21/07/2021	Gordon McAi	thur KTP
0602	Chloride	26.6	g/m³		22/07/2021	Divina Lagaz	on KTP
0605	Nitrate - Nitrogen	< 0.01	g/m³		22/07/2021	Divina Lagaz	on KTP
0760	Ammonia Nitrogen	0.19	g/m³		20/07/2021	Divina Lagaz	on KTP
6701	Aluminium - Dissolved	0.007	g/m³		21/07/2021	Sharon van S	Soest KTP
6707	Boron - Dissolved	< 0.03	g/m³		21/07/2021	Sharon van S	Soest KTP
6717	Iron - Dissolved	4.93	g/m³		21/07/2021	Sharon van S	Soest KTP
6718	Lead - Dissolved	0.0008	g/m³		21/07/2021	Sharon van S	Soest KTP
6721	Manganese - Dissolved	0.242	g/m³		21/07/2021	Sharon van S	Soest KTP
6722	Mercury - Dissolved	< 0.0005	g/m³		21/07/2021	Sharon van S	Soest KTP
6724	Nickel - Dissolved	0.0007	g/m³		21/07/2021	Sharon van S	Soest KTP
6731	Sodium - Dissolved	27.5	g/m³		24/07/2021	Sharon van S	Soest KTP
M0104	E. coli	< 4	cfu/100mL		20/07/2021	Yuemei Yu K	TP
P1859	Sample Filtration	Completed			20/07/2021	Emily Coupe	٠.

Comments:

Sampled by customer using ELS approved containers.

All samples analysed as we receive them. Delivery was within the correct time and temperature conditions.

Test Methodology:

Test	Methodology	Detection Limit
рН	Dedicated pH meter following APHA Online Edition Method 4500-H B.	0.1
Conductivity at 25°C	APHA Online Edition Method 2510 B.	0.1 mS/m
Chemical Oxygen Demand	APHA Online Edition Method 5220 D.	15 g/m³
BOD5 - Soluble Carbonaceous	APHA Online Edition Method 5210 B. The sample is filtered through Whatman GFC and treated with nitrification inhibitor.	1 g/m³
Chloride	Ion Chromatography following APHA 4110B.	0.02 g/m ³
Nitrate - Nitrogen	Ion Chromatography following APHA 4110B.	0.01 g/m³
Ammonia Nitrogen	Flow Injection Autoanalyser following APHA Online Edition Method 4500 NH3-H.	0.01 g/m³
Aluminium - Dissolved	ICP-MS following APHA Online Edition method 3125 (modified).	0.002 g/m³
Boron - Dissolved	ICP-MS following APHA Online Edition method 3125 (modified).	0.03 g/m³
Iron - Dissolved	ICP-MS following APHA Online Edition method 3125 (modified).	0.01 g/m³
Lead - Dissolved	ICP-MS following APHA Online Edition method 3125 (modified).	0.0005 g/m³
Manganese - Dissolved	ICP-MS following APHA Online Edition method 3125 (modified).	0.0005 g/m³
Mercury - Dissolved	ICP-MS following APHA Online Edition method 3125 (modified).	0.0005 g/m³
Nickel - Dissolved	ICP-MS following APHA Online Edition method 3125 (modified).	0.0005 g/m³
Sodium - Dissolved	ICP-MS following APHA Online Edition method 3125 (modified)	0.01 g/m³
E. coli	APHA 9222I:Online Edition	1 cfu/100mL
Sample Filtration	Sample filtered through 0.45 micron filter following APHA Online Edition Method 3030B.	n/a

Unless otherwise stated, all tests are performed in Wellington.

The laboratory is not responsible for the information provided by the customer which can affect the validity of the results, for example: sampling information such as date/time, field data etc.

"<" means that no analyte was found in the sample at the level of detection shown. Detection limits are based on a clean matrix and may vary according to individual sample.

For liquid samples g/m3 is the equivalent to mg/L and ppm, solid samples are reported as mg/kg which is equivalent to

Samples will be retained for a period of time, in suitable conditions appropriate to the analyses requested.





Wellington 85 Port Road, Seaview Lower Hutt 5045 Phone: (04) 576-5016

43 Detroit Drive Rolleston 7675 Phone: (03) 343-5227

16 Lorne Street South Dunedin 9012 Phone: (03) 972-7963

Page 1 of 2 Report Number: 21/17698-1 ELS 27 July 2021 19:30:18

This laboratory is accredited by International Accreditation New Zealand and its reports are recognised in all countries affiliated to the International Laboratory Accreditation Co-operation Mutual Recognition Arrangement (ILAC-MRA). The tests reported have been performed in accordance with our terms of accreditation, with the exception of tests marked "not an accredited test", which are outside the scope of this laboratory's accreditation.

This report may not be reproduced except in full without the written approval of this laboratory.







Analytical Report

Report Number: 21/17699 Issue: 1

27 July 2021

P O Box 642 LEVIN 5540 Attention: Bruce Marshall

Downer EDI Levin - Landfill

Sample 21/17699 Notes: 21	Site -01 Levin E2s 7270-0 Levin Landfill		Map Ref.	Date Sampled 19/07/2021 00:00		eceived 021 07:46	Order No.
	Test	Result	Units		Test Date	Signatory	
0001	pH	7.8			20/07/2021	Gordon McAr	thur KTP
0055	Conductivity at 25°C	33.1	mS/m		20/07/2021	Gordon McAr	thur KTP
0081	Chemical Oxygen Demand	< 15	g/m³		20/07/2021	Gordon McAr	thur KTP
0180	BOD5 - Soluble Carbonaceous	< 6	g/m³		21/07/2021	Gordon McAr	thur KTP
0602	Chloride	39.8	g/m³		22/07/2021	Divina Lagazo	n KTP
0605	Nitrate - Nitrogen	< 0.01	g/m³		22/07/2021	Divina Lagazo	on KTP
0760	Ammonia Nitrogen	0.32	g/m³		20/07/2021	Divina Lagazo	on KTP
6701	Aluminium - Dissolved	< 0.002	g/m³		21/07/2021	Sharon van S	oest KTP
6707	Boron - Dissolved	< 0.03	g/m³		21/07/2021	Sharon van S	oest KTP
6717	Iron - Dissolved	0.04	g/m³		21/07/2021	Sharon van S	oest KTP
6718	Lead - Dissolved	< 0.0005	g/m³		21/07/2021	Sharon van S	oest KTP
6721	Manganese - Dissolved	0.239	g/m³		21/07/2021	Sharon van S	oest KTP
6722	Mercury - Dissolved	< 0.0005	g/m³		21/07/2021	Sharon van S	oest KTP
6724	Nickel - Dissolved	< 0.0005	g/m³		21/07/2021	Sharon van S	oest KTP
6731	Sodium - Dissolved	30.9	g/m³		24/07/2021	Sharon van S	oest KTP
M0104	E. coli	< 4	cfu/100mL		20/07/2021	Yuemei Yu K	ГР
P1859	Sample Filtration	Completed			20/07/2021	Emily Couper	

Comments:

Sampled by customer using ELS approved containers.

All samples analysed as we receive them. Delivery was within the correct time and temperature conditions.

Test Methodology:

Test	Methodology	Detection Limit
рН	Dedicated pH meter following APHA Online Edition Method 4500-H B.	0.1
Conductivity at 25°C	APHA Online Edition Method 2510 B.	0.1 mS/m
Chemical Oxygen Demand	APHA Online Edition Method 5220 D.	15 g/m³
BOD5 - Soluble Carbonaceous	APHA Online Edition Method 5210 B. The sample is filtered through Whatman GFC and treated with nitrification inhibitor.	1 g/m³
Chloride	Ion Chromatography following APHA 4110B.	0.02 g/m ³
Nitrate - Nitrogen	Ion Chromatography following APHA 4110B.	0.01 g/m³
Ammonia Nitrogen	Flow Injection Autoanalyser following APHA Online Edition Method 4500 NH3-H.	0.01 g/m³
Aluminium - Dissolved	ICP-MS following APHA Online Edition method 3125 (modified).	0.002 g/m³
Boron - Dissolved	ICP-MS following APHA Online Edition method 3125 (modified).	0.03 g/m³
Iron - Dissolved	ICP-MS following APHA Online Edition method 3125 (modified).	0.01 g/m³
Lead - Dissolved	ICP-MS following APHA Online Edition method 3125 (modified).	0.0005 g/m³
Manganese - Dissolved	ICP-MS following APHA Online Edition method 3125 (modified).	0.0005 g/m³
Mercury - Dissolved	ICP-MS following APHA Online Edition method 3125 (modified).	0.0005 g/m³
Nickel - Dissolved	ICP-MS following APHA Online Edition method 3125 (modified).	0.0005 g/m³
Sodium - Dissolved	ICP-MS following APHA Online Edition method 3125 (modified)	0.01 g/m³
E. coli	APHA 9222I:Online Edition	1 cfu/100mL
Sample Filtration	Sample filtered through 0.45 micron filter following APHA Online Edition Method 3030B.	n/a

Unless otherwise stated, all tests are performed in Wellington.

The laboratory is not responsible for the information provided by the customer which can affect the validity of the results, for example: sampling information such as date/time, field data etc.

"<" means that no analyte was found in the sample at the level of detection shown. Detection limits are based on a clean matrix and may vary according to individual sample.

For liquid samples g/m3 is the equivalent to mg/L and ppm, solid samples are reported as mg/kg which is equivalent to ppm.

Samples will be retained for a period of time, in suitable conditions appropriate to the analyses requested.





Wellington 85 Port Road, Seaview Lower Hutt 5045 Phone: (04) 576-5016

Rolleston 43 Detroit Drive Rolleston 7675 Phone: (03) 343-5227 Dunedin 16 Lorne Street South Dunedin 9012 Phone: (03) 972-7963

Page 1 of 2 Report Number: 21/17699-1 ELS 27 July 2021 19:30:20

Email: reportselsnz@eurofins.com Website: http://www.eurofins.co.nz

Report Released By Rob Deacon This laboratory is accredited by International Accreditation New Zealand and its reports are recognised in all countries affiliated to the International Laboratory Accreditation Co-operation Mutual Recognition Arrangement (ILAC-MRA). The tests reported have been performed in accordance with our terms of accreditation, with the exception of tests marked "not an accredited test", which are outside the scope of this laboratory's accreditation.

This report may not be reproduced except in full without the written approval of this laboratory.







Downer EDI Levin - Landfill

Attention: Bruce Marshall

Eurofins ELS Limited

Analytical Report

P O Box 642 **LEVIN 5540**

Report Number: 21/17700 Issue: 1 27 July 2021

Sample 21/17700 Notes: 2°	Site 0-01 Levin D1 17271-0 Levin Landfill		Map Ref.	Date Sampled 19/07/2021 00:00		eceived 2021 07:46	Order No. 0
	Test	Result	Units		Test Date	Signatory	
0001	рН	7.8			20/07/2021	Gordon McA	thur KTP
0055	Conductivity at 25°C	44.3	mS/m		20/07/2021	Gordon McA	thur KTP
0081	Chemical Oxygen Demand	< 15	g/m³		20/07/2021	Gordon McA	thur KTP
0180	BOD5 - Soluble Carbonaceous	s < 6	g/m³		21/07/2021	Gordon McA	thur KTP
0602	Chloride	32.4	g/m³		22/07/2021	Divina Lagaz	on KTP
0605	Nitrate - Nitrogen	9.68	g/m³		22/07/2021	Divina Lagaz	on KTP
0760	Ammonia Nitrogen	< 0.01	g/m³		21/07/2021	Divina Lagaz	on KTP
6701	Aluminium - Dissolved	< 0.002	g/m³		21/07/2021	Sharon van S	Soest KTP
6707	Boron - Dissolved	0.05	g/m³		21/07/2021	Sharon van S	Soest KTP
6718	Lead - Dissolved	< 0.0005	g/m³		21/07/2021	Sharon van S	Soest KTP
6721	Manganese - Dissolved	< 0.0005	g/m³		21/07/2021	Sharon van S	Soest KTP
6722	Mercury - Dissolved	< 0.0005	g/m³		21/07/2021	Sharon van S	Soest KTP
6724	Nickel - Dissolved	< 0.0005	g/m³		21/07/2021	Sharon van S	Soest KTP
M0104	E. coli	< 4	cfu/100mL		20/07/2021	Yuemei Yu K	TP
P1859	Sample Filtration	Completed			20/07/2021	Emily Coupe	r.

Comments:

Sampled by customer using ELS approved containers.

All samples analysed as we receive them. Delivery was within the correct time and temperature conditions.

Test Methodology

Test	Methodology	Detection Limit
рН	Dedicated pH meter following APHA Online Edition Method 4500-H B.	0.1
Conductivity at 25°C	APHA Online Edition Method 2510 B.	0.1 mS/m
Chemical Oxygen Demand	APHA Online Edition Method 5220 D.	15 g/m³
BOD5 - Soluble Carbonaceous	APHA Online Edition Method 5210 B. The sample is filtered through Whatman GFC and treated with nitrification inhibitor.	1 g/m³
Chloride	Ion Chromatography following APHA 4110B.	0.02 g/m³
Nitrate - Nitrogen	Ion Chromatography following APHA 4110B.	0.01 g/m³
Ammonia Nitrogen	Flow Injection Autoanalyser following APHA Online Edition Method 4500 NH3-H.	0.01 g/m³
Aluminium - Dissolved	ICP-MS following APHA Online Edition method 3125 (modified).	0.002 g/m³
Boron - Dissolved	ICP-MS following APHA Online Edition method 3125 (modified).	0.03 g/m³
Lead - Dissolved	ICP-MS following APHA Online Edition method 3125 (modified).	0.0005 g/m³
Manganese - Dissolved	ICP-MS following APHA Online Edition method 3125 (modified).	0.0005 g/m³
Mercury - Dissolved	ICP-MS following APHA Online Edition method 3125 (modified).	0.0005 g/m³
Nickel - Dissolved	ICP-MS following APHA Online Edition method 3125 (modified).	0.0005 g/m³
E. coli	APHA 9222I:Online Edition	1 cfu/100mL
Sample Filtration	Sample filtered through 0.45 micron filter following APHA Online Edition Method 3030B.	n/a

Unless otherwise stated, all tests are performed in Wellington.

The laboratory is not responsible for the information provided by the customer which can affect the validity of the results, for example: sampling information such as date/time, field data etc.

"<" means that no analyte was found in the sample at the level of detection shown. Detection limits are based on a clean matrix and may vary according to individual sample.

For liquid samples g/m3 is the equivalent to mg/L and ppm, solid samples are reported as mg/kg which is equivalent to

Samples will be retained for a period of time, in suitable conditions appropriate to the analyses requested.

This laboratory is accredited by International Accreditation New Zealand and its reports are recognised in all countries affiliated to the International Laboratory Accreditation Co-operation Mutual Recognition Arrangement (ILAC-MRA). The tests reported have been performed in accordance with our terms of accreditation, with the exception of tests marked "not an accredited test", which are outside the scope of this laboratory's accreditation.

This report may not be reproduced except in full without the written approval of this laboratory.





Wellington 85 Port Road, Seaview Lower Hutt 5045 Phone: (04) 576-5016

43 Detroit Drive Rolleston 7675 Phone: (03) 343-5227

16 Lorne Street South Dunedin 9012 Phone: (03) 972-7963

Page 1 of 1 Report Number: 21/17700-1 ELS 27 July 2021 19:30:21

Email: reportselsnz@eurofins.com Website: http://www.eurofins.co.nz

Report Released By Rob Deacon



Eurofins ELS Limited

Analytical Report

Report Number: 21/17703

Issue: 1 27 July 2021

LEVIN 5540 Attention: Bruce Marshall

Downer EDI Levin - Landfill

Sample 21/17703 Notes: 21	Site -01 Levin D6 7274-0 Levin Landfill		Map Ref.	Date Sampled 19/07/2021 00:00		eceived 021 07:46	Order No. 0
	Test	Result	Units		Test Date	Signatory	
0001	pН	6.9			20/07/2021	Gordon McArt	hur KTP
0055	Conductivity at 25°C	40.4	mS/m		20/07/2021	Gordon McArt	hur KTP
0081	Chemical Oxygen Demand	< 15	g/m³		20/07/2021	Gordon McArt	hur KTP
0180	BOD5 - Soluble Carbonaceous	< 6	g/m³		21/07/2021	Gordon McArt	hur KTP
0602	Chloride	22.6	g/m³		22/07/2021	Divina Lagazo	n KTP
0605	Nitrate - Nitrogen	17.5	g/m³		22/07/2021	Divina Lagazo	n KTP
0760	Ammonia Nitrogen	< 0.01	g/m³		20/07/2021	Divina Lagazo	n KTP
6701	Aluminium - Dissolved	< 0.002	g/m³		21/07/2021	Sharon van S	oest KTP
6707	Boron - Dissolved	0.04	g/m³		21/07/2021	Sharon van S	oest KTP
6718	Lead - Dissolved	< 0.0005	g/m³		21/07/2021	Sharon van S	oest KTP
6721	Manganese - Dissolved	< 0.0005	g/m³		21/07/2021	Sharon van S	oest KTP
6722	Mercury - Dissolved	< 0.0005	g/m³		21/07/2021	Sharon van S	oest KTP
6724	Nickel - Dissolved	< 0.0005	g/m³		21/07/2021	Sharon van S	oest KTP
M0104	E. coli	< 4	cfu/100mL		20/07/2021	Yuemei Yu K	ГР
P1859	Sample Filtration	Completed			20/07/2021	Emily Couper	

Comments:

Sampled by customer using ELS approved containers.

All samples analysed as we receive them. Delivery was within the correct time and temperature conditions.

Test Methodology:

Test	Methodology	Detection Limit
рН	Dedicated pH meter following APHA Online Edition Method 4500-H B.	0.1
Conductivity at 25°C	APHA Online Edition Method 2510 B.	0.1 mS/m
Chemical Oxygen Demand	APHA Online Edition Method 5220 D.	15 g/m³
BOD5 - Soluble Carbonaceous	APHA Online Edition Method 5210 B. The sample is filtered through Whatman GFC and treated with nitrification	1 g/m³
	inhibitor.	
Chloride	Ion Chromatography following APHA 4110B.	0.02 g/m³
Nitrate - Nitrogen	Ion Chromatography following APHA 4110B.	0.01 g/m³
Ammonia Nitrogen	Flow Injection Autoanalyser following APHA Online Edition Method 4500 NH3-H.	0.01 g/m³
Aluminium - Dissolved	ICP-MS following APHA Online Edition method 3125 (modified).	0.002 g/m³
Boron - Dissolved	ICP-MS following APHA Online Edition method 3125 (modified).	0.03 g/m³
Lead - Dissolved	ICP-MS following APHA Online Edition method 3125 (modified).	0.0005 g/m³
Manganese - Dissolved	ICP-MS following APHA Online Edition method 3125 (modified).	0.0005 g/m³
Mercury - Dissolved	ICP-MS following APHA Online Edition method 3125 (modified).	0.0005 g/m³
Nickel - Dissolved	ICP-MS following APHA Online Edition method 3125 (modified).	0.0005 g/m³
E. coli	APHA 9222I:Online Edition	1 cfu/100mL
Sample Filtration	Sample filtered through 0.45 micron filter following APHA Online Edition Method 3030B.	n/a

Unless otherwise stated, all tests are performed in Wellington.

The laboratory is not responsible for the information provided by the customer which can affect the validity of the results, for example: sampling information such as date/time, field data etc.

"<" means that no analyte was found in the sample at the level of detection shown. Detection limits are based on a clean matrix and may vary according to individual sample.

For liquid samples g/m3 is the equivalent to mg/L and ppm, solid samples are reported as mg/kg which is equivalent to

Samples will be retained for a period of time, in suitable conditions appropriate to the analyses requested.

This laboratory is accredited by International Accreditation New Zealand and its reports are recognised in all countries affiliated to the International Laboratory Accreditation Co-operation Mutual Recognition Arrangement (ILAC-MRA). The tests reported have been performed in accordance with our terms of accreditation, with the exception of tests marked "not an accredited test", which are outside the scope of this laboratory's accreditation.

This report may not be reproduced except in full without the written approval of this laboratory.





Wellington 85 Port Road, Seaview Lower Hutt 5045 Phone: (04) 576-5016

43 Detroit Drive Rolleston 7675 Phone: (03) 343-5227

16 Lorne Street South Dunedin 9012 Phone: (03) 972-7963

Page 1 of 1 Report Number: 21/17703-1 ELS 27 July 2021 19:30:22

Email: reportselsnz@eurofins.com Website: http://www.eurofins.co.nz

Report Released By Rob Deacon



Eurofins ELS Limited

Analytical Report

Report Number: 21/17705 Issue: 1

21 July 2021

LEVIN 5540 Attention: Bruce Marshall

Downer EDI Levin - Landfill

Sample 21/17705 Notes: 21	Site -01 Levin G2s 7276-0 Levin Landfill		Map Ref.	Date Sampled 15/07/2021 00:00		eceived 021 08:56	Order No.
	Test	Result	Units		Test Date	Signatory	
0001	рН	6.7			16/07/2021	Jennifer Mont	KTP
0055	Conductivity at 25°C	222	mS/m		16/07/2021	Jennifer Mont	KTP
0081	Chemical Oxygen Demand	89	g/m³		16/07/2021	Gordon McArt	hur KTP
0180	BOD5 - Soluble Carbonaceous	< 6	g/m³		16/07/2021	Gordon McArt	hur KTP
0602	Chloride	481	g/m³		20/07/2021	Divina Lagazo	n KTP
0605	Nitrate - Nitrogen	< 0.10	g/m³		20/07/2021	Divina Lagazo	n KTP
0760	Ammonia Nitrogen	0.02	g/m³		16/07/2021	Divina Lagazo	n KTP
6701	Aluminium - Dissolved	0.005	g/m³		17/07/2021	Sharon van So	oest KTP
6707	Boron - Dissolved	1.05	g/m³		17/07/2021	Sharon van So	oest KTP
6718	Lead - Dissolved	< 0.0005	g/m³		17/07/2021	Sharon van So	oest KTP
6721	Manganese - Dissolved	0.272	g/m³		17/07/2021	Sharon van So	oest KTP
6722	Mercury - Dissolved	< 0.0005	g/m³		17/07/2021	Sharon van So	oest KTP
6724	Nickel - Dissolved	0.0035	g/m³		17/07/2021	Sharon van So	oest KTP
M0104	E. coli	< 4	cfu/100mL		16/07/2021	Sunita Raju K	TP
P1859	Sample Filtration	Completed			16/07/2021	Emily Couper	

Comments:

Sampled by customer using ELS approved containers.

All samples analysed as we receive them. Delivery was within the correct time and temperature conditions.

Test Methodology:

Test	Methodology	Detection Limit
рН	Dedicated pH meter following APHA Online Edition Method 4500-H B.	0.1
Conductivity at 25°C	APHA Online Edition Method 2510 B.	0.1 mS/m
Chemical Oxygen Demand	APHA Online Edition Method 5220 D.	15 g/m³
BOD5 - Soluble Carbonaceous	APHA Online Edition Method 5210 B. The sample is filtered through Whatman GFC and treated with nitrification	1 g/m³
	inhibitor.	
Chloride	Ion Chromatography following APHA 4110B.	0.02 g/m³
Nitrate - Nitrogen	Ion Chromatography following APHA 4110B.	0.01 g/m³
Ammonia Nitrogen	Flow Injection Autoanalyser following APHA Online Edition Method 4500 NH3-H.	0.01 g/m³
Aluminium - Dissolved	ICP-MS following APHA Online Edition method 3125 (modified).	0.002 g/m³
Boron - Dissolved	ICP-MS following APHA Online Edition method 3125 (modified).	0.03 g/m³
Lead - Dissolved	ICP-MS following APHA Online Edition method 3125 (modified).	0.0005 g/m³
Manganese - Dissolved	ICP-MS following APHA Online Edition method 3125 (modified).	0.0005 g/m³
Mercury - Dissolved	ICP-MS following APHA Online Edition method 3125 (modified).	0.0005 g/m³
Nickel - Dissolved	ICP-MS following APHA Online Edition method 3125 (modified).	0.0005 g/m³
E. coli	APHA 9222I:Online Edition	1 cfu/100mL
Sample Filtration	Sample filtered through 0.45 micron filter following APHA Online Edition Method 3030B.	n/a

Unless otherwise stated, all tests are performed in Wellington.

The laboratory is not responsible for the information provided by the customer which can affect the validity of the results, for example: sampling information such as date/time, field data etc.

"<" means that no analyte was found in the sample at the level of detection shown. Detection limits are based on a clean matrix and may vary according to individual sample.

For liquid samples g/m3 is the equivalent to mg/L and ppm, solid samples are reported as mg/kg which is equivalent to nom

Samples will be retained for a period of time, in suitable conditions appropriate to the analyses requested.

This laboratory is accredited by International Accreditation New Zealand and its reports are recognised in all countries affiliated to the International Laboratory Accreditation Co-operation Mutual Recognition Arrangement (ILAC-MRA). The tests reported have been performed in accordance with our terms of accreditation, with the exception of tests marked "not an accredited test", which are outside the scope of this laboratory's accreditation.

This report may not be reproduced except in full without the written approval of this laboratory.





Wellington 85 Port Road, Seaview Lower Hutt 5045 Phone: (04) 576-5016

Rolleston 43 Detroit Drive Rolleston 7675 Phone: (03) 343-5227 Dunedin 16 Lorne Street South Dunedin 9012 Phone: (03) 972-7963

Page 1 of 1
Report Number: 21/17705-1 ELS
21 July 2021 19:30:12

Report Released By

Rob Deacon

21 July 2021 15.50.12



Eurofins ELS Limited

Analytical Report

Report Number: 21/17706

Issue: 1 21 July 2021

LEVIN 5540 Attention: Bruce Marshall

Downer EDI Levin - Landfill

Sample 21/17706 Notes: 21	Site 6-01 Levin D5 7277-0 Levin Landfill		Map Ref.	Date Sampled 15/07/2021 00:00		eceived 021 08:56	Order No.
	Test	Result	Units		Test Date	Signatory	
0001	рН	7.0			16/07/2021	Jennifer Mont	KTP
0055	Conductivity at 25°C	30.5	mS/m		16/07/2021	Jennifer Mont	KTP
0081	Chemical Oxygen Demand	2,820	g/m³		16/07/2021	Gordon McArt	hur KTP
0180	BOD5 - Soluble Carbonaceous	< 6	g/m³		16/07/2021	Gordon McArt	hur KTP
0602	Chloride	29.4	g/m³		19/07/2021	Divina Lagazo	n KTP
0605	Nitrate - Nitrogen	1.34	g/m³		19/07/2021	Divina Lagazo	n KTP
0760	Ammonia Nitrogen	< 0.01	g/m³		16/07/2021	Divina Lagazo	n KTP
6701	Aluminium - Dissolved	0.004	g/m³		17/07/2021	Sharon van S	oest KTP
6707	Boron - Dissolved	0.04	g/m³		17/07/2021	Sharon van S	oest KTP
6718	Lead - Dissolved	< 0.0005	g/m³		17/07/2021	Sharon van S	oest KTP
6721	Manganese - Dissolved	0.0071	g/m³		17/07/2021	Sharon van S	oest KTP
6722	Mercury - Dissolved	< 0.0005	g/m³		17/07/2021	Sharon van S	oest KTP
6724	Nickel - Dissolved	< 0.0005	g/m³		17/07/2021	Sharon van S	oest KTP
M0104	E. coli	< 4	cfu/100mL		17/07/2021	Sunita Raju K	TP
P1859	Sample Filtration	Completed			16/07/2021	Emily Couper	•

Comments:

Sampled by customer using ELS approved containers.

All samples analysed as we receive them. Delivery was within the correct time and temperature conditions.

Test Methodology:

Test	Methodology	Detection Limit
рН	Dedicated pH meter following APHA Online Edition Method 4500-H B.	0.1
Conductivity at 25°C	APHA Online Edition Method 2510 B.	0.1 mS/m
Chemical Oxygen Demand	APHA Online Edition Method 5220 D.	15 g/m³
BOD5 - Soluble Carbonaceous	APHA Online Edition Method 5210 B. The sample is filtered through Whatman GFC and treated with nitrification	1 g/m³
	inhibitor.	
Chloride	Ion Chromatography following APHA 4110B.	0.02 g/m³
Nitrate - Nitrogen	Ion Chromatography following APHA 4110B.	0.01 g/m³
Ammonia Nitrogen	Flow Injection Autoanalyser following APHA Online Edition Method 4500 NH3-H.	0.01 g/m³
Aluminium - Dissolved	ICP-MS following APHA Online Edition method 3125 (modified).	0.002 g/m³
Boron - Dissolved	ICP-MS following APHA Online Edition method 3125 (modified).	0.03 g/m³
Lead - Dissolved	ICP-MS following APHA Online Edition method 3125 (modified).	0.0005 g/m³
Manganese - Dissolved	ICP-MS following APHA Online Edition method 3125 (modified).	0.0005 g/m³
Mercury - Dissolved	ICP-MS following APHA Online Edition method 3125 (modified).	0.0005 g/m³
Nickel - Dissolved	ICP-MS following APHA Online Edition method 3125 (modified).	0.0005 g/m³
E. coli	APHA 9222I:Online Edition	1 cfu/100mL
Sample Filtration	Sample filtered through 0.45 micron filter following APHA Online Edition Method 3030B.	n/a

Unless otherwise stated, all tests are performed in Wellington.

The laboratory is not responsible for the information provided by the customer which can affect the validity of the results, for example: sampling information such as date/time, field data etc.

"<" means that no analyte was found in the sample at the level of detection shown. Detection limits are based on a clean matrix and may vary according to individual sample.

For liquid samples g/m3 is the equivalent to mg/L and ppm, solid samples are reported as mg/kg which is equivalent to

Samples will be retained for a period of time, in suitable conditions appropriate to the analyses requested.

This laboratory is accredited by International Accreditation New Zealand and its reports are recognised in all countries affiliated to the International Laboratory Accreditation Co-operation Mutual Recognition Arrangement (ILAC-MRA). The tests reported have been performed in accordance with our terms of accreditation, with the exception of tests marked "not an accredited test", which are outside the scope of this laboratory's accreditation.

This report may not be reproduced except in full without the written approval of this laboratory.





Wellington 85 Port Road, Seaview Lower Hutt 5045 Phone: (04) 576-5016

43 Detroit Drive Rolleston 7675 Phone: (03) 343-5227

16 Lorne Street South Dunedin 9012 Phone: (03) 972-7963

Page 1 of 1 Report Number: 21/17706-1 ELS 21 July 2021 19:30:13

Report Released By

Rob Deacon



Eurofins ELS Limited

Analytical Report

Report Number: 21/17707

Issue: 1 21 July 2021

LEVIN 5540 Attention: Bruce Marshall

Downer EDI Levin - Landfill

Sample 21/17707 Notes: 21	Site 7-01 Levin F1 7278-0 Levin Landfill		Map Ref.	Date Sampled 15/07/2021 00:00	Date Re 16/07/2	e ceived 021 08:56	Order No.
	Test	Result	Units		Test Date	Signatory	
0001	рН	6.8			16/07/2021	Jennifer Mont	KTP
0055	Conductivity at 25°C	47.8	mS/m		16/07/2021	Jennifer Mont	KTP
0081	Chemical Oxygen Demand	28	g/m³		16/07/2021	Gordon McArtl	hur KTP
0180	BOD5 - Soluble Carbonaceous	< 6	g/m³		16/07/2021	Gordon McArtl	hur KTP
0602	Chloride	48.2	g/m³		19/07/2021	Divina Lagazo	n KTP
0605	Nitrate - Nitrogen	0.67	g/m³		19/07/2021	Divina Lagazo	n KTP
0760	Ammonia Nitrogen	< 0.01	g/m³		16/07/2021	Divina Lagazo	n KTP
6701	Aluminium - Dissolved	0.005	g/m³		17/07/2021	Sharon van So	est KTP
6707	Boron - Dissolved	0.03	g/m³		17/07/2021	Sharon van So	est KTP
6718	Lead - Dissolved	< 0.0005	g/m³		17/07/2021	Sharon van So	est KTP
6721	Manganese - Dissolved	0.0161	g/m³		17/07/2021	Sharon van So	est KTP
6722	Mercury - Dissolved	< 0.0005	g/m³		17/07/2021	Sharon van So	est KTP
6724	Nickel - Dissolved	0.0008	g/m³		17/07/2021	Sharon van So	est KTP
M0104	E. coli	< 4	cfu/100mL		16/07/2021	Sunita Raju K	ГР
P1859	Sample Filtration	Completed			16/07/2021	Emily Couper	

Comments:

Sampled by customer using ELS approved containers.

All samples analysed as we receive them. Delivery was within the correct time and temperature conditions.

Test Methodology:

Test	Methodology	Detection Limit
рН	Dedicated pH meter following APHA Online Edition Method 4500-H B.	0.1
Conductivity at 25°C	APHA Online Edition Method 2510 B.	0.1 mS/m
Chemical Oxygen Demand	APHA Online Edition Method 5220 D.	15 g/m³
BOD5 - Soluble Carbonaceous	APHA Online Edition Method 5210 B. The sample is filtered through Whatman GFC and treated with nitrification	1 g/m³
	inhibitor.	
Chloride	Ion Chromatography following APHA 4110B.	0.02 g/m³
Nitrate - Nitrogen	Ion Chromatography following APHA 4110B.	0.01 g/m³
Ammonia Nitrogen	Flow Injection Autoanalyser following APHA Online Edition Method 4500 NH3-H.	0.01 g/m³
Aluminium - Dissolved	ICP-MS following APHA Online Edition method 3125 (modified).	0.002 g/m³
Boron - Dissolved	ICP-MS following APHA Online Edition method 3125 (modified).	0.03 g/m³
Lead - Dissolved	ICP-MS following APHA Online Edition method 3125 (modified).	0.0005 g/m³
Manganese - Dissolved	ICP-MS following APHA Online Edition method 3125 (modified).	0.0005 g/m³
Mercury - Dissolved	ICP-MS following APHA Online Edition method 3125 (modified).	0.0005 g/m³
Nickel - Dissolved	ICP-MS following APHA Online Edition method 3125 (modified).	0.0005 g/m³
E. coli	APHA 9222I:Online Edition	1 cfu/100mL
Sample Filtration	Sample filtered through 0.45 micron filter following APHA Online Edition Method 3030B.	n/a

Unless otherwise stated, all tests are performed in Wellington.

The laboratory is not responsible for the information provided by the customer which can affect the validity of the results, for example: sampling information such as date/time, field data etc.

"<" means that no analyte was found in the sample at the level of detection shown. Detection limits are based on a clean matrix and may vary according to individual sample.

For liquid samples g/m3 is the equivalent to mg/L and ppm, solid samples are reported as mg/kg which is equivalent to nom

Samples will be retained for a period of time, in suitable conditions appropriate to the analyses requested.

This laboratory is accredited by International Accreditation New Zealand and its reports are recognised in all countries affiliated to the International Laboratory Accreditation Co-operation Mutual Recognition Arrangement (ILAC-MRA). The tests reported have been performed in accordance with our terms of accreditation, with the exception of tests marked "not an accredited test", which are outside the scope of this laboratory's accreditation.

This report may not be reproduced except in full without the written approval of this laboratory.





Wellington 85 Port Road, Seaview Lower Hutt 5045 Phone: (04) 576-5016

Rolleston 43 Detroit Drive Rolleston 7675 Phone: (03) 343-5227 Dunedin 16 Lorne Street South Dunedin 9012 Phone: (03) 972-7963

Page 1 of 1 Report Number: 21/17707-1 ELS 21 July 2021 19:30:13

Report Released By

Rob Deacon



Eurofins ELS Limited

Analytical Report

Report Number: 21/17709

Issue: 1 21 July 2021

LEVIN 5540 Attention: Bruce Marshall

Downer EDI Levin - Landfill

Sample 21/17709 Notes: 21	Site -01 Levin F3 7280-0 Levin Landfill		Map Ref.	Date Sampled 15/07/2021 00:00		eceived 021 08:56	Order No.
	Test	Result	Units		Test Date	Signatory	
0001	pH	7.9			16/07/2021	Jennifer Mont	KTP
0055	Conductivity at 25°C	21.8	mS/m		16/07/2021	Jennifer Mont	KTP
0081	Chemical Oxygen Demand	29	g/m³		16/07/2021	Gordon McArt	hur KTP
0180	BOD5 - Soluble Carbonaceous	s < 3	g/m³		16/07/2021	Gordon McArt	hur KTP
0602	Chloride	19.2	g/m³		19/07/2021	Divina Lagazo	n KTP
0605	Nitrate - Nitrogen	1.15	g/m³		19/07/2021	Divina Lagazo	n KTP
0760	Ammonia Nitrogen	< 0.01	g/m³		16/07/2021	Divina Lagazo	n KTP
6701	Aluminium - Dissolved	0.007	g/m³		17/07/2021	Sharon van S	oest KTP
6707	Boron - Dissolved	< 0.03	g/m³		17/07/2021	Sharon van S	oest KTP
6717	Iron - Dissolved	< 0.01	g/m³		17/07/2021	Sharon van S	oest KTP
6718	Lead - Dissolved	< 0.0005	g/m³		17/07/2021	Sharon van S	oest KTP
6721	Manganese - Dissolved	< 0.0005	g/m³		17/07/2021	Sharon van S	oest KTP
6722	Mercury - Dissolved	< 0.0005	g/m³		17/07/2021	Sharon van S	oest KTP
6724	Nickel - Dissolved	< 0.0005	g/m³		17/07/2021	Sharon van S	oest KTP
6731	Sodium - Dissolved	25.7	g/m³		17/07/2021	Sharon van S	oest KTP
M0104	E. coli	< 4	cfu/100mL		17/07/2021	Sunita Raju K	TP
P1859	Sample Filtration	Completed			16/07/2021	Emily Couper	

Comments:

Sampled by customer using ELS approved containers.

All samples analysed as we receive them. Delivery was within the correct time and temperature conditions.

Test Methodology:

Test	Methodology	Detection Limit
рН	Dedicated pH meter following APHA Online Edition Method 4500-H B.	0.1
Conductivity at 25°C	APHA Online Edition Method 2510 B.	0.1 mS/m
Chemical Oxygen Demand	APHA Online Edition Method 5220 D.	15 g/m³
BOD5 - Soluble Carbonaceous	APHA Online Edition Method 5210 B. The sample is filtered through Whatman GFC and treated with nitrification	1 g/m³
	inhibitor.	
Chloride	Ion Chromatography following APHA 4110B.	0.02 g/m³
Nitrate - Nitrogen	Ion Chromatography following APHA 4110B.	0.01 g/m³
Ammonia Nitrogen	Flow Injection Autoanalyser following APHA Online Edition Method 4500 NH3-H.	0.01 g/m³
Aluminium - Dissolved	ICP-MS following APHA Online Edition method 3125 (modified).	0.002 g/m³
Boron - Dissolved	ICP-MS following APHA Online Edition method 3125 (modified).	0.03 g/m³
Iron - Dissolved	ICP-MS following APHA Online Edition method 3125 (modified).	0.01 g/m³
Lead - Dissolved	ICP-MS following APHA Online Edition method 3125 (modified).	0.0005 g/m³
Manganese - Dissolved	ICP-MS following APHA Online Edition method 3125 (modified).	0.0005 g/m³
Mercury - Dissolved	ICP-MS following APHA Online Edition method 3125 (modified).	0.0005 g/m³
Nickel - Dissolved	ICP-MS following APHA Online Edition method 3125 (modified).	0.0005 g/m³
Sodium - Dissolved	ICP-MS following APHA Online Edition method 3125 (modified)	0.01 g/m³
E. coli	APHA 9222I:Online Edition	1 cfu/100mL
Sample Filtration	Sample filtered through 0.45 micron filter following APHA Online Edition Method 3030B.	n/a

Unless otherwise stated, all tests are performed in Wellington.

The laboratory is not responsible for the information provided by the customer which can affect the validity of the results, for example: sampling information such as date/time, field data etc.

"<" means that no analyte was found in the sample at the level of detection shown. Detection limits are based on a clean matrix and may vary according to individual sample.

For liquid samples g/m3 is the equivalent to mg/L and ppm, solid samples are reported as mg/kg which is equivalent to

Samples will be retained for a period of time, in suitable conditions appropriate to the analyses requested.





Wellington 85 Port Road, Seaview Lower Hutt 5045 Phone: (04) 576-5016

43 Detroit Drive Rolleston 7675 Phone: (03) 343-5227

16 Lorne Street South Dunedin 9012 Phone: (03) 972-7963

Page 1 of 2 Report Number: 21/17709-1 ELS 21 July 2021 19:30:14

Report Released By

Rob Deacon

This laboratory is accredited by International Accreditation New Zealand and its reports are recognised in all countries affiliated to the International Laboratory Accreditation Co-operation Mutual Recognition Arrangement (ILAC-MRA). The tests reported have been performed in accordance with our terms of accreditation, with the exception of tests marked "not an accredited test", which are outside the scope of this laboratory's accreditation.

This report may not be reproduced except in full without the written approval of this laboratory.







Eurofins ELS Limited

Analytical Report

Report Number: 21/17710 Issue: 1

30 July 2021

LEVIN 5540	
Attention: Bruce Marshall	

Downer EDI Levin - Landfill

Sample 21/17710 Notes: 21	Site I-01 Levin Xs1 I7281-0 Levin Landfill		Map Ref.	Date Sampled 21/07/2021 00:00		eceived 021 08:41	Order No.
	Test	Result	Units		Test Date	Signatory	
0001	рН	6.6			22/07/2021	Marylou Cabra	al KTP
0055	Conductivity at 25°C	91.4	mS/m		22/07/2021	Marylou Cabra	al KTP
0081	Chemical Oxygen Demand	64	g/m³		22/07/2021	Marylou Cabra	al KTP
0180	BOD5 - Soluble Carbonaceous	< 6	g/m³		22/07/2021	Gordon McArt	hur KTP
0602	Chloride	54.6	g/m³		23/07/2021	Divina Lagazo	n KTP
0605	Nitrate - Nitrogen	< 0.10	g/m³		23/07/2021	Divina Lagazo	n KTP
0760	Ammonia Nitrogen	10.5	g/m³		22/07/2021	Divina Lagazo	n KTP
6701	Aluminium - Dissolved	0.010	g/m³		23/07/2021	Sharon van So	oest KTP
6707	Boron - Dissolved	0.09	g/m³		23/07/2021	Sharon van So	oest KTP
6718	Lead - Dissolved	< 0.0005	g/m³		23/07/2021	Sharon van So	oest KTP
6721	Manganese - Dissolved	1.60	g/m³		28/07/2021	Sharon van So	oest KTP
6722	Mercury - Dissolved	< 0.0005	g/m³		23/07/2021	Sharon van So	oest KTP
6724	Nickel - Dissolved	0.0008	g/m³		23/07/2021	Sharon van So	oest KTP
M0104	E. coli	20	cfu/100mL		22/07/2021	Maria Norris K	TP
P1859	Sample Filtration	Completed			22/07/2021	Emily Couper	•

Comments:

Sampled by customer using ELS approved containers.

All samples analysed as we receive them. Delivery was within the correct time and temperature conditions.

Test Methodology:

Test	Methodology	Detection Limit
рН	Dedicated pH meter following APHA Online Edition Method 4500-H B.	0.1
Conductivity at 25°C	APHA Online Edition Method 2510 B.	0.1 mS/m
Chemical Oxygen Demand	APHA Online Edition Method 5220 D.	15 g/m³
BOD5 - Soluble Carbonaceous	APHA Online Edition Method 5210 B. The sample is filtered through Whatman GFC and treated with nitrification	1 g/m³
	inhibitor.	
Chloride	Ion Chromatography following APHA 4110B.	0.02 g/m³
Nitrate - Nitrogen	Ion Chromatography following APHA 4110B.	0.01 g/m³
Ammonia Nitrogen	Flow Injection Autoanalyser following APHA Online Edition Method 4500 NH3-H.	0.01 g/m³
Aluminium - Dissolved	ICP-MS following APHA Online Edition method 3125 (modified).	0.002 g/m³
Boron - Dissolved	ICP-MS following APHA Online Edition method 3125 (modified).	0.03 g/m³
Lead - Dissolved	ICP-MS following APHA Online Edition method 3125 (modified).	0.0005 g/m³
Manganese - Dissolved	ICP-MS following APHA Online Edition method 3125 (modified).	0.0005 g/m³
Mercury - Dissolved	ICP-MS following APHA Online Edition method 3125 (modified).	0.0005 g/m³
Nickel - Dissolved	ICP-MS following APHA Online Edition method 3125 (modified).	0.0005 g/m³
E. coli	APHA 9222I:Online Edition	1 cfu/100mL
Sample Filtration	Sample filtered through 0.45 micron filter following APHA Online Edition Method 3030B.	n/a

Unless otherwise stated, all tests are performed in Wellington.

The laboratory is not responsible for the information provided by the customer which can affect the validity of the results, for example: sampling information such as date/time, field data etc.

"<" means that no analyte was found in the sample at the level of detection shown. Detection limits are based on a clean matrix and may vary according to individual sample.

For liquid samples g/m3 is the equivalent to mg/L and ppm, solid samples are reported as mg/kg which is equivalent to nom

Samples will be retained for a period of time, in suitable conditions appropriate to the analyses requested.

This laboratory is accredited by International Accreditation New Zealand and its reports are recognised in all countries affiliated to the International Laboratory Accreditation Co-operation Mutual Recognition Arrangement (ILAC-MRA). The tests reported have been performed in accordance with our terms of accreditation, with the exception of tests marked "not an accredited test", which are outside the scope of this laboratory's accreditation.

This report may not be reproduced except in full without the written approval of this laboratory.





Wellington 85 Port Road, Seaview Lower Hutt 5045 Phone: (04) 576-5016 Rolleston 43 Detroit Drive Rolleston 7675 Phone: (03) 343-5227 Dunedin 16 Lorne Street South Dunedin 9012 Phone: (03) 972-7963

Page 1 of 1
Report Number: 21/17710-1 ELS
30 July 2021 16:00:37

Report Released By

Rob Deacon



Analytical Report

Downer EDI Levin - Landfill An P O Box 642 LEVIN 5540

Attention: Bruce Marshall

Report Number: 21/17711 Issue: 1 27 July 2021

Sample 21/17711 Notes: 21	Site I-01 Levin Xs2 17282-0 Levin Landfill		Map Ref.	Date Sampled 21/07/2021 00:00		eceived 2021 08:41	Order No. 0
140103. 21	Test	Result	Units		Test Date	Signatory	
0001	pH	6.8	· · · · · ·		22/07/2021	Marylou Cal	oral KTP
0055	Conductivity at 25°C	21.2	mS/m		22/07/2021	Marylou Cal	
0081	Chemical Oxygen Demand	< 15	g/m³		22/07/2021	Marylou Cal	
0180	BOD5 - Soluble Carbonaceous	< 6	g/m³		22/07/2021	Gordon McA	
0602	Chloride	18.0	g/m³		23/07/2021	Divina Laga	zon KTP
0605	Nitrate - Nitrogen	0.37	g/m³		23/07/2021	Divina Laga	zon KTP
0760	Ammonia Nitrogen	0.07	g/m³		22/07/2021	Divina Laga	zon KTP
6701	Aluminium - Dissolved	0.015	g/m³		23/07/2021	Sharon van	Soest KTP
6707	Boron - Dissolved	0.06	g/m³		23/07/2021	Sharon van	Soest KTP
6718	Lead - Dissolved	< 0.0005	g/m³		23/07/2021	Sharon van	Soest KTP
6721	Manganese - Dissolved	0.107	g/m³		23/07/2021	Sharon van	Soest KTP
6722	Mercury - Dissolved	< 0.0005	g/m³		23/07/2021	Sharon van	Soest KTP
6724	Nickel - Dissolved	< 0.0005	g/m³		23/07/2021	Sharon van	Soest KTP
M0104	E. coli	12	cfu/100mL		22/07/2021	Maria Norris	KTP
P1859	Sample Filtration	Completed			22/07/2021	Emily Coup	er.

Comments:

Sampled by customer using ELS approved containers.

All samples analysed as we receive them. Delivery was within the correct time and temperature conditions.

Test Methodology:

Test	Methodology	Detection Limit
рН	Dedicated pH meter following APHA Online Edition Method 4500-H B.	0.1
Conductivity at 25°C	APHA Online Edition Method 2510 B.	0.1 mS/m
Chemical Oxygen Demand	APHA Online Edition Method 5220 D.	15 g/m³
BOD5 - Soluble Carbonaceous	APHA Online Edition Method 5210 B. The sample is filtered through Whatman GFC and treated with nitrification	1 g/m³
	inhibitor.	
Chloride	Ion Chromatography following APHA 4110B.	0.02 g/m³
Nitrate - Nitrogen	Ion Chromatography following APHA 4110B.	0.01 g/m³
Ammonia Nitrogen	Flow Injection Autoanalyser following APHA Online Edition Method 4500 NH3-H.	0.01 g/m³
Aluminium - Dissolved	ICP-MS following APHA Online Edition method 3125 (modified).	0.002 g/m³
Boron - Dissolved	ICP-MS following APHA Online Edition method 3125 (modified).	0.03 g/m³
Lead - Dissolved	ICP-MS following APHA Online Edition method 3125 (modified).	0.0005 g/m³
Manganese - Dissolved	ICP-MS following APHA Online Edition method 3125 (modified).	0.0005 g/m³
Mercury - Dissolved	ICP-MS following APHA Online Edition method 3125 (modified).	0.0005 g/m³
Nickel - Dissolved	ICP-MS following APHA Online Edition method 3125 (modified).	0.0005 g/m³
E. coli	APHA 9222I:Online Edition	1 cfu/100mL
Sample Filtration	Sample filtered through 0.45 micron filter following APHA Online Edition Method 3030B.	n/a

Unless otherwise stated, all tests are performed in Wellington.

The laboratory is not responsible for the information provided by the customer which can affect the validity of the results, for example: sampling information such as date/time, field data etc.

"<" means that no analyte was found in the sample at the level of detection shown. Detection limits are based on a clean matrix and may vary according to individual sample.

For liquid samples g/m3 is the equivalent to mg/L and ppm, solid samples are reported as mg/kg which is equivalent to nom

Samples will be retained for a period of time, in suitable conditions appropriate to the analyses requested.

This laboratory is accredited by International Accreditation New Zealand and its reports are recognised in all countries affiliated to the International Laboratory Accreditation Co-operation Mutual Recognition Arrangement (ILAC-MRA). The tests reported have been performed in accordance with our terms of accreditation, with the exception of tests marked "not an accredited test", which are outside the scope of this laboratory's accreditation.

This report may not be reproduced except in full without the written approval of this laboratory.





Wellington 85 Port Road, Seaview Lower Hutt 5045 Phone: (04) 576-5016 Rolleston 43 Detroit Drive Rolleston 7675 Phone: (03) 343-5227 Dunedin 16 Lorne Street South Dunedin 9012 Phone: (03) 972-7963

Page 1 of 1 Report Number: 21/17711-1 ELS

Report Released By

Rob Deacon

27 July 2021 19:30:23



Analytical Report

Downer EDI Levin - Landfill P O Box 642 LEVIN 5540

Attention: Bruce Marshall

Report Number: 21/17712 Issue: 1 29 July 2021

Sample 21/17712 Notes: 21	Site 2-01 Levin TD1 17283-0 Levin Landfill		Map Ref.	Date Sampled 22/07/2021 00:00		eceived 2021 07:58	Order No.
. 10100. 2	Test	Result	Units		Test Date	Signatory	
0001	pH	7.1			23/07/2021	Marylou Cal	oral KTP
0055	Conductivity at 25°C	40.4	mS/m		23/07/2021	Marylou Cal	
0081	Chemical Oxygen Demand	81	g/m³		23/07/2021	Marylou Cal	oral KTP
0180	BOD5 - Soluble Carbonaceous	< 6	g/m³		23/07/2021	Marylou Cal	oral KTP
0602	Chloride	61.6	g/m³		26/07/2021	Divina Laga	zon KTP
0605	Nitrate - Nitrogen	0.08	g/m³		26/07/2021	Divina Laga	zon KTP
0760	Ammonia Nitrogen	0.63	g/m³		24/07/2021	Divina Laga	zon KTP
6701	Aluminium - Dissolved	0.064	g/m³		23/07/2021	Sharon van	Soest KTP
6707	Boron - Dissolved	0.11	g/m³		23/07/2021	Sharon van	Soest KTP
6718	Lead - Dissolved	< 0.0005	g/m³		23/07/2021	Sharon van	Soest KTP
6721	Manganese - Dissolved	0.0868	g/m³		23/07/2021	Sharon van	Soest KTP
6722	Mercury - Dissolved	< 0.0005	g/m³		23/07/2021	Sharon van	Soest KTP
6724	Nickel - Dissolved	0.0011	g/m³		23/07/2021	Sharon van	Soest KTP
M0104	E. coli	48	cfu/100mL		23/07/2021	Maria Norris	KTP
P1859	Sample Filtration	Completed			23/07/2021	Emily Coupe	er.

Comments:

Sampled by customer using ELS approved containers.

All samples analysed as we receive them. Delivery was within the correct time and temperature conditions.

Test Methodology:

Test	Methodology	Detection Limit
рН	Dedicated pH meter following APHA Online Edition Method 4500-H B.	0.1
Conductivity at 25°C	APHA Online Edition Method 2510 B.	0.1 mS/m
Chemical Oxygen Demand	APHA Online Edition Method 5220 D.	15 g/m³
BOD5 - Soluble Carbonaceous	APHA Online Edition Method 5210 B. The sample is filtered through Whatman GFC and treated with nitrification inhibitor.	1 g/m³
Chloride	Ion Chromatography following APHA 4110B.	0.02 g/m³
Nitrate - Nitrogen	Ion Chromatography following APHA 4110B.	0.01 g/m³
Ammonia Nitrogen	Flow Injection Autoanalyser following APHA Online Edition Method 4500 NH3-H.	0.01 g/m³
Aluminium - Dissolved	ICP-MS following APHA Online Edition method 3125 (modified).	0.002 g/m³
Boron - Dissolved	ICP-MS following APHA Online Edition method 3125 (modified).	0.03 g/m³
Lead - Dissolved	ICP-MS following APHA Online Edition method 3125 (modified).	0.0005 g/m³
Manganese - Dissolved	ICP-MS following APHA Online Edition method 3125 (modified).	0.0005 g/m³
Mercury - Dissolved	ICP-MS following APHA Online Edition method 3125 (modified).	0.0005 g/m³
Nickel - Dissolved	ICP-MS following APHA Online Edition method 3125 (modified).	0.0005 g/m³
E. coli	APHA 9222I:Online Edition	1 cfu/100mL
Sample Filtration	Sample filtered through 0.45 micron filter following APHA Online Edition Method 3030B.	n/a

Unless otherwise stated, all tests are performed in Wellington.

The laboratory is not responsible for the information provided by the customer which can affect the validity of the results, for example: sampling information such as date/time, field data etc.

"<" means that no analyte was found in the sample at the level of detection shown. Detection limits are based on a clean matrix and may vary according to individual sample.

For liquid samples g/m3 is the equivalent to mg/L and ppm, solid samples are reported as mg/kg which is equivalent to nom

Samples will be retained for a period of time, in suitable conditions appropriate to the analyses requested.

This laboratory is accredited by International Accreditation New Zealand and its reports are recognised in all countries affiliated to the International Laboratory Accreditation Co-operation Mutual Recognition Arrangement (ILAC-MRA). The tests reported have been performed in accordance with our terms of accreditation, with the exception of tests marked "not an accredited test", which are outside the scope of this laboratory's accreditation.

This report may not be reproduced except in full without the written approval of this laboratory.





Wellington 85 Port Road, Seaview Lower Hutt 5045 Phone: (04) 576-5016

Rolleston 43 Detroit Drive Rolleston 7675 Phone: (03) 343-5227 Dunedin 16 Lorne Street South Dunedin 9012 Phone: (03) 972-7963

Page 1 of 1 Report Number: 21/17712-1 ELS 29 July 2021 12:51:41

Report Released By

Rob Deacon

25 July 2021 12.5



LEVIN 5540

Downer EDI Levin - Landfill

Attention: Bruce Marshall

Eurofins ELS Limited

Analytical Report

Report Number: 21/17713

Issue: 1 30 July 2021

Sample 21/17713 Notes: 21	Site 3-01 Levin Leachate Pol 17284-0 Levin Landfill	ond	Map Ref.	Date Sampled 22/07/2021 00:00		eceived 021 07:58	Order No.
	Test	Result	Units		Test Date	Signatory	
0001	рН	7.6			23/07/2021	Jennifer Mont	KTP
0055	Conductivity at 25°C	930	mS/m		23/07/2021	Jennifer Mont	KTP
0081	Chemical Oxygen Demand	1,730	g/m³		23/07/2021	Marylou Cabra	al KTP
0180	BOD5 - Soluble Carbonaceous	70	g/m³		23/07/2021	Marylou Cabra	al KTP
0602	Chloride	876	g/m³		26/07/2021	Divina Lagazo	n KTP
0605	Nitrate - Nitrogen	17.1	g/m³		26/07/2021	Divina Lagazo	n KTP
0760	Ammonia Nitrogen	720	g/m³		24/07/2021	Divina Lagazo	n KTP
6701	Aluminium - Dissolved	0.327	g/m³		24/07/2021	Sharon van So	oest KTP
6707	Boron - Dissolved	4.57	g/m³		24/07/2021	Sharon van So	oest KTP
6718	Lead - Dissolved	0.0027	g/m³		24/07/2021	Sharon van So	oest KTP
6721	Manganese - Dissolved	1.08	g/m³		24/07/2021	Sharon van So	oest KTP
6722	Mercury - Dissolved	< 0.0005	g/m³		30/07/2021	Sharon van So	oest KTP
6724	Nickel - Dissolved	0.0743	g/m³		24/07/2021	Sharon van So	oest KTP
M0104	E. coli	500	cfu/100mL		23/07/2021	Maria Norris K	TP
P1859	Sample Filtration	Completed			23/07/2021	Emily Couper	

Comments:

Sampled by customer using ELS approved containers.

All samples analysed as we receive them. Delivery was within the correct time and temperature conditions.

Test Methodology:

Test	Methodology	Detection Limit
pH	Dedicated pH meter following APHA Online Edition Method 4500-H B.	0.1
Conductivity at 25°C	APHA Online Edition Method 2510 B.	0.1 mS/m
Chemical Oxygen Demand	APHA Online Edition Method 5220 D.	15 g/m³
BOD5 - Soluble Carbonaceous	APHA Online Edition Method 5210 B. The sample is filtered through Whatman GFC and treated with nitrification	1 g/m³
	inhibitor.	
Chloride	Ion Chromatography following APHA 4110B.	0.02 g/m ³
Nitrate - Nitrogen	Ion Chromatography following APHA 4110B.	0.01 g/m³
Ammonia Nitrogen	Flow Injection Autoanalyser following APHA Online Edition Method 4500 NH3-H.	0.01 g/m³
Aluminium - Dissolved	ICP-MS following APHA Online Edition method 3125 (modified).	0.002 g/m ³
Boron - Dissolved	ICP-MS following APHA Online Edition method 3125 (modified).	0.03 g/m³
Lead - Dissolved	ICP-MS following APHA Online Edition method 3125 (modified).	0.0005 g/m³
Manganese - Dissolved	ICP-MS following APHA Online Edition method 3125 (modified).	0.0005 g/m³
Mercury - Dissolved	ICP-MS following APHA Online Edition method 3125 (modified).	0.0005 g/m³
Nickel - Dissolved	ICP-MS following APHA Online Edition method 3125 (modified).	0.0005 g/m³
E. coli	APHA 9222I:Online Edition	1 cfu/100mL
Sample Filtration	Sample filtered through 0.45 micron filter following APHA Online Edition Method 3030B.	n/a

Unless otherwise stated, all tests are performed in Wellington.

The laboratory is not responsible for the information provided by the customer which can affect the validity of the results, for example: sampling information such as date/time, field data etc.

"<" means that no analyte was found in the sample at the level of detection shown. Detection limits are based on a clean matrix and may vary according to individual sample.

For liquid samples g/m3 is the equivalent to mg/L and ppm, solid samples are reported as mg/kg which is equivalent to

Samples will be retained for a period of time, in suitable conditions appropriate to the analyses requested.

This laboratory is accredited by International Accreditation New Zealand and its reports are recognised in all countries affiliated to the International Laboratory Accreditation Co-operation Mutual Recognition Arrangement (ILAC-MRA). The tests reported have been performed in accordance with our terms of accreditation, with the exception of tests marked "not an accredited test", which are outside the scope of this laboratory's accreditation.

This report may not be reproduced except in full without the written approval of this laboratory.





Wellington 85 Port Road, Seaview Lower Hutt 5045 Phone: (04) 576-5016

43 Detroit Drive Rolleston 7675 Phone: (03) 343-5227

16 Lorne Street South Dunedin 9012 Phone: (03) 972-7963

Page 1 of 1 Report Number: 21/17713-1 ELS 30 July 2021 16:00:39

Email: reportselsnz@eurofins.com Website: http://www.eurofins.co.nz

Report Released By Rob Deacon



Analytical Report

Downer EDI Levin - Landfill P O Box 642 LEVIN 5540

Attention: Bruce Marshall

Report Number: 21/17714 Issue: 1 29 July 2021

Sample 21/17714 Notes: 21	Site -01 Levin HS1A 7285-0 Levin Landfill		Map Ref.	Date Sampled 22/07/2021 00:00		eceived 2021 07:58	Order No.
	Test	Result	Units		Test Date	Signatory	
0001	pH	7.4			23/07/2021	Marylou Cal	oral KTP
0055	Conductivity at 25°C	20.6	mS/m		23/07/2021	Marylou Cal	oral KTP
0081	Chemical Oxygen Demand	18	g/m³		23/07/2021	Marylou Cal	oral KTP
0180	BOD5 - Soluble Carbonaceous	< 6	g/m³		23/07/2021	Marylou Cal	oral KTP
0602	Chloride	20.6	g/m³		26/07/2021	Divina Laga:	zon KTP
0605	Nitrate - Nitrogen	1.25	g/m³		26/07/2021	Divina Laga:	zon KTP
0760	Ammonia Nitrogen	0.09	g/m³		24/07/2021	Divina Laga:	zon KTP
6701	Aluminium - Dissolved	0.021	g/m³		24/07/2021	Sharon van	Soest KTP
6707	Boron - Dissolved	0.05	g/m³		24/07/2021	Sharon van	Soest KTP
6718	Lead - Dissolved	< 0.0005	g/m³		24/07/2021	Sharon van	Soest KTP
6721	Manganese - Dissolved	0.0112	g/m³		24/07/2021	Sharon van	Soest KTP
6722	Mercury - Dissolved	< 0.0005	g/m³		24/07/2021	Sharon van	Soest KTP
6724	Nickel - Dissolved	< 0.0005	g/m³		24/07/2021	Sharon van	Soest KTP
M0104	E. coli	180	cfu/100mL		23/07/2021	Maria Norris	KTP
P1859	Sample Filtration	Completed			23/07/2021	Emily Coupe	er.

Comments:

Sampled by customer using ELS approved containers.

All samples analysed as we receive them. Delivery was within the correct time and temperature conditions.

Test Methodology:

Test	Methodology	Detection Limit
рН	Dedicated pH meter following APHA Online Edition Method 4500-H B.	0.1
Conductivity at 25°C	APHA Online Edition Method 2510 B.	0.1 mS/m
Chemical Oxygen Demand	APHA Online Edition Method 5220 D.	15 g/m³
BOD5 - Soluble Carbonaceous	APHA Online Edition Method 5210 B. The sample is filtered through Whatman GFC and treated with nitrification inhibitor.	1 g/m³
Chloride	Ion Chromatography following APHA 4110B.	0.02 g/m³
Nitrate - Nitrogen	Ion Chromatography following APHA 4110B.	0.01 g/m³
Ammonia Nitrogen	Flow Injection Autoanalyser following APHA Online Edition Method 4500 NH3-H.	0.01 g/m³
Aluminium - Dissolved	ICP-MS following APHA Online Edition method 3125 (modified).	0.002 g/m³
Boron - Dissolved	ICP-MS following APHA Online Edition method 3125 (modified).	0.03 g/m³
Lead - Dissolved	ICP-MS following APHA Online Edition method 3125 (modified).	0.0005 g/m³
Manganese - Dissolved	ICP-MS following APHA Online Edition method 3125 (modified).	0.0005 g/m³
Mercury - Dissolved	ICP-MS following APHA Online Edition method 3125 (modified).	0.0005 g/m³
Nickel - Dissolved	ICP-MS following APHA Online Edition method 3125 (modified).	0.0005 g/m³
E. coli	APHA 9222I:Online Edition	1 cfu/100mL
Sample Filtration	Sample filtered through 0.45 micron filter following APHA Online Edition Method 3030B.	n/a

Unless otherwise stated, all tests are performed in Wellington.

The laboratory is not responsible for the information provided by the customer which can affect the validity of the results, for example: sampling information such as date/time, field data etc.

"<" means that no analyte was found in the sample at the level of detection shown. Detection limits are based on a clean matrix and may vary according to individual sample.

For liquid samples g/m3 is the equivalent to mg/L and ppm, solid samples are reported as mg/kg which is equivalent to nom

Samples will be retained for a period of time, in suitable conditions appropriate to the analyses requested.

This laboratory is accredited by International Accreditation New Zealand and its reports are recognised in all countries affiliated to the International Laboratory Accreditation Co-operation Mutual Recognition Arrangement (ILAC-MRA). The tests reported have been performed in accordance with our terms of accreditation, with the exception of tests marked "not an accredited test", which are outside the scope of this laboratory's accreditation.

This report may not be reproduced except in full without the written approval of this laboratory.





Wellington 85 Port Road, Seaview Lower Hutt 5045 Phone: (04) 576-5016 Rolleston 43 Detroit Drive Rolleston 7675 Phone: (03) 343-5227 Dunedin 16 Lorne Street South Dunedin 9012 Phone: (03) 972-7963

Page 1 of 1 Report Number: 21/17714-1 ELS 29 July 2021 12:51:42

Report Released By

Rob Deacon



Analytical Report

Downer EDI Levin - Landfill P O Box 642 LEVIN 5540

Attention: Bruce Marshall

Report Number: 21/17715 Issue: 1 29 July 2021

Sample Site 21/17715-01 Levin HS2 Notes: 217286-0 Levin Landfill			Map Ref. Date Sampled 22/07/2021 00:00		Date Received 23/07/2021 07:58		Order No.
	Test	Result	Units		Test Date	Signatory	
0001	рН	7.3			23/07/2021	Marylou Cab	ral KTP
0055	Conductivity at 25°C	20.8	mS/m		23/07/2021	Marylou Cab	ral KTP
0081	Chemical Oxygen Demand	16	g/m³		23/07/2021	Marylou Cab	ral KTP
0180	BOD5 - Soluble Carbonaceous	< 6	g/m³		23/07/2021	Marylou Cab	ral KTP
0602	Chloride	22.2	g/m³		26/07/2021	Divina Lagaz	on KTP
0605	Nitrate - Nitrogen	1.27	g/m³		26/07/2021	Divina Lagaz	on KTP
0760	Ammonia Nitrogen	0.17	g/m³		24/07/2021	Divina Lagaz	on KTP
6701	Aluminium - Dissolved	0.024	g/m³		24/07/2021	Sharon van	Soest KTP
6707	Boron - Dissolved	0.05	g/m³		24/07/2021	Sharon van Soest KTP	
6718	Lead - Dissolved	< 0.0005	g/m³		24/07/2021	Sharon van	Soest KTP
6721	Manganese - Dissolved	0.0083	g/m³		24/07/2021	Sharon van	Soest KTP
6722	Mercury - Dissolved	< 0.0005	g/m³		24/07/2021	Sharon van	Soest KTP
6724	Nickel - Dissolved	< 0.0005	g/m³		24/07/2021	Sharon van	Soest KTP
M0104	E. coli	210	cfu/100mL		23/07/2021	Maria Norris	KTP
P1859	Sample Filtration	Completed			23/07/2021	Emily Coupe	r.

Comments:

Sampled by customer using ELS approved containers.

All samples analysed as we receive them. Delivery was within the correct time and temperature conditions.

Test Methodology:

Test	Methodology	Detection Limit	
рН	Dedicated pH meter following APHA Online Edition Method 4500-H B.	0.1	
Conductivity at 25°C	APHA Online Edition Method 2510 B.	0.1 mS/m	
Chemical Oxygen Demand	APHA Online Edition Method 5220 D.	15 g/m³	
BOD5 - Soluble Carbonaceous	APHA Online Edition Method 5210 B. The sample is filtered through Whatman GFC and treated with nitrification inhibitor.		
Chloride	Ion Chromatography following APHA 4110B.	0.02 g/m³	
Nitrate - Nitrogen	Ion Chromatography following APHA 4110B.	0.01 g/m³	
Ammonia Nitrogen	Flow Injection Autoanalyser following APHA Online Edition Method 4500 NH3-H.	0.01 g/m³	
Aluminium - Dissolved	n - Dissolved ICP-MS following APHA Online Edition method 3125 (modified).		
Boron - Dissolved	Dissolved ICP-MS following APHA Online Edition method 3125 (modified).		
Lead - Dissolved	ICP-MS following APHA Online Edition method 3125 (modified).	0.0005 g/m ³	
Manganese - Dissolved	ICP-MS following APHA Online Edition method 3125 (modified).	0.0005 g/m³	
Mercury - Dissolved	ICP-MS following APHA Online Edition method 3125 (modified).	0.0005 g/m³	
Nickel - Dissolved	ICP-MS following APHA Online Edition method 3125 (modified).		
E. coli	APHA 9222I:Online Edition	1 cfu/100mL	
Sample Filtration	Sample filtered through 0.45 micron filter following APHA Online Edition Method 3030B.	n/a	

Unless otherwise stated, all tests are performed in Wellington.

The laboratory is not responsible for the information provided by the customer which can affect the validity of the results, for example: sampling information such as date/time, field data etc.

"<" means that no analyte was found in the sample at the level of detection shown. Detection limits are based on a clean matrix and may vary according to individual sample.

For liquid samples g/m3 is the equivalent to mg/L and ppm, solid samples are reported as mg/kg which is equivalent to nom

Samples will be retained for a period of time, in suitable conditions appropriate to the analyses requested.

This laboratory is accredited by International Accreditation New Zealand and its reports are recognised in all countries affiliated to the International Laboratory Accreditation Co-operation Mutual Recognition Arrangement (ILAC-MRA). The tests reported have been performed in accordance with our terms of accreditation, with the exception of tests marked "not an accredited test", which are outside the scope of this laboratory's accreditation.

This report may not be reproduced except in full without the written approval of this laboratory.





Wellington 85 Port Road, Seaview Lower Hutt 5045 Phone: (04) 576-5016

Rolleston 43 Detroit Drive Rolleston 7675 Phone: (03) 343-5227 Dunedin 16 Lorne Street South Dunedin 9012 Phone: (03) 972-7963

Page 1 of 1
Report Number: 21/17715-1 ELS
29 July 2021 12:51:42



P O Box 642

LEVIN 5540

Eurofins ELS Limited

Analytical Report

Report Number: 21/17716 Issue: 1

30 July 2021

Attention: Bruce Marshall

Downer EDI Levin - Landfill

Sample 21/17716 Notes: 21	Site 6-01 Levin HS3 17287-0 Levin Landfill		Map Ref.	Date Sampled 22/07/2021 00:00		eceived 021 07:58	Order No.
	Test	Result	Units		Test Date	Signatory	
0001	рН	7.4			23/07/2021	Marylou Cabra	al KTP
0055	Conductivity at 25°C	20.9	mS/m		23/07/2021	Marylou Cabra	al KTP
0081	Chemical Oxygen Demand	< 15	g/m³		23/07/2021	Marylou Cabra	al KTP
0180	BOD5 - Soluble Carbonaceous	s < 6	g/m³		23/07/2021	Marylou Cabra	al KTP
0602	Chloride	21.6	g/m³		26/07/2021	Divina Lagazo	n KTP
0605	Nitrate - Nitrogen	1.27	g/m³		26/07/2021	Divina Lagazo	n KTP
0760	Ammonia Nitrogen	0.12	g/m³		24/07/2021	Divina Lagazo	n KTP
6701	Aluminium - Dissolved	0.027	g/m³		24/07/2021	Sharon van So	oest KTP
6707	Boron - Dissolved	0.05	g/m³		24/07/2021	Sharon van So	oest KTP
6718	Lead - Dissolved	< 0.0005	g/m³		24/07/2021	Sharon van So	oest KTP
6721	Manganese - Dissolved	0.0123	g/m³		24/07/2021	Sharon van So	oest KTP
6722	Mercury - Dissolved	< 0.0005	g/m³		30/07/2021	Sharon van So	oest KTP
6724	Nickel - Dissolved	< 0.0005	g/m³		24/07/2021	Sharon van So	oest KTP
M0104	E. coli	190	cfu/100mL		23/07/2021	Maria Norris K	TP
P1859	Sample Filtration	Completed			23/07/2021	Emily Couper	

Comments:

Sampled by customer using ELS approved containers.

All samples analysed as we receive them. Delivery was within the correct time and temperature conditions.

Test Methodology:

Test	Methodology	Detection Limit	
pH	Dedicated pH meter following APHA Online Edition Method 4500-H B.	0.1	
Conductivity at 25°C	APHA Online Edition Method 2510 B.	0.1 mS/m	
Chemical Oxygen Demand	cal Oxygen Demand APHA Online Edition Method 5220 D.		
BOD5 - Soluble Carbonaceous	APHA Online Edition Method 5210 B. The sample is filtered through Whatman GFC and treated with nitrification	1 g/m³	
	inhibitor.		
Chloride	Ion Chromatography following APHA 4110B.	0.02 g/m ³	
Nitrate - Nitrogen	Ion Chromatography following APHA 4110B.	0.01 g/m³	
Ammonia Nitrogen	Flow Injection Autoanalyser following APHA Online Edition Method 4500 NH3-H.	0.01 g/m³	
Aluminium - Dissolved	ICP-MS following APHA Online Edition method 3125 (modified).	0.002 g/m ³	
Boron - Dissolved	ICP-MS following APHA Online Edition method 3125 (modified).	0.03 g/m³	
Lead - Dissolved	ICP-MS following APHA Online Edition method 3125 (modified).	0.0005 g/m³	
Manganese - Dissolved	ICP-MS following APHA Online Edition method 3125 (modified).	0.0005 g/m³	
Mercury - Dissolved	ICP-MS following APHA Online Edition method 3125 (modified).	0.0005 g/m³	
Nickel - Dissolved	ICP-MS following APHA Online Edition method 3125 (modified).	0.0005 g/m³	
E. coli	APHA 9222I:Online Edition	1 cfu/100mL	
Sample Filtration	Sample filtered through 0.45 micron filter following APHA Online Edition Method 3030B.	n/a	

Unless otherwise stated, all tests are performed in Wellington.

The laboratory is not responsible for the information provided by the customer which can affect the validity of the results, for example: sampling information such as date/time, field data etc.

"<" means that no analyte was found in the sample at the level of detection shown. Detection limits are based on a clean matrix and may vary according to individual sample.

For liquid samples g/m3 is the equivalent to mg/L and ppm, solid samples are reported as mg/kg which is equivalent to nom.

Samples will be retained for a period of time, in suitable conditions appropriate to the analyses requested.

This laboratory is accredited by International Accreditation New Zealand and its reports are recognised in all countries affiliated to the International Laboratory Accreditation Co-operation Mutual Recognition Arrangement (ILAC-MRA). The tests reported have been performed in accordance with our terms of accreditation, with the exception of tests marked "not an accredited test", which are outside the scope of this laboratory's accreditation.

This report may not be reproduced except in full without the written approval of this laboratory.





Wellington 85 Port Road, Seaview Lower Hutt 5045 Phone: (04) 576-5016

Rolleston 43 Detroit Drive Rolleston 7675 Phone: (03) 343-5227 Dunedin 16 Lorne Street South Dunedin 9012 Phone: (03) 972-7963

Page 1 of 1 Report Number: 21/17716-1 ELS 30 July 2021 16:00:40

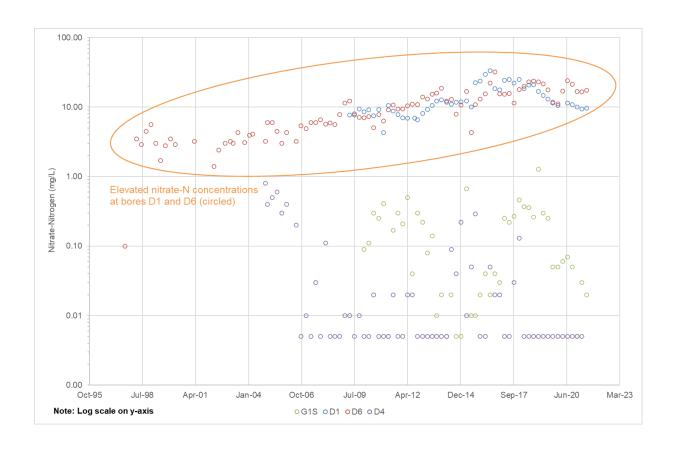
Email: reportselsnz@eurofins.com Website: http://www.eurofins.co.nz

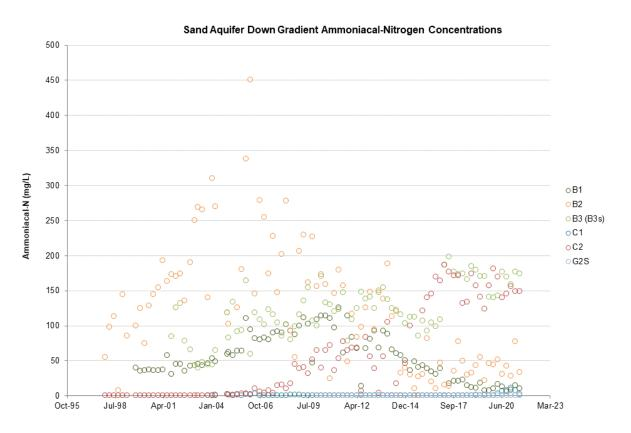
Report Released By Rob Deacon

		HS3	D2	F2	G1s
Unit:	Date	1/06/2021 0:00	19/07/2021 12:30	15/07/2021 12:55	15/07/2021 9:50
g CaCO3/m³	Alkalinity - Total	57			
g/m³	Aluminium - Dissolved	0.004	0.017	0.003	0.077
g/m³	Ammonia Nitrogen - Add P1859 Filtration	0.03	0.52	0	0.05
g/m³	Arsenic - Dissolved	0			
g/m³	BOD - Soluble Carbonaceous	0.9	5.9	5.9	5.9
g/m³	Boron - Dissolved	0.06	0.05	0.04	0.02
g/m³	Cadmium - Dissolved	0.0001			
g/m³	Calcium - Dissolved by OES	14.3			
g/m³	Chemical Oxygen Demand	14.99	16	14.99	63
g/m³	Chloride - Add P1859 Filtration	24.6	33.5	23.3	119
g/m³	Chromium - Dissolved	0			
mS/m	Conductivity at 25°C - mS/m unit	24.5	41.4	21.8	53.5
g/m³	Copper - Dissolved	0.001			
g/m³	Dissolved Reactive Phosphorus - Add P1859 Filtration	0.012			
cfu/100mL	E. coli by MF - Environmental Water	120	3.9	3.9	3.9
	IC - 3 Elements	Completed	Completed	Completed	Completed
	ICP-MS - 16 Elements	Completed	Completed	Completed	Completed
g/m³	Iron - Dissolved by OES	0.022	18		2.68
g/m³	Lead - Dissolved	0.0004	0.0008	0.0004	0.0004
g/m³	Magnesium - Dissolved by OES	6.95			
g/m³	Manganese - Dissolved	0.0217	0.41	0.0252	0.0546
g/m³	Mercury - Dissolved	0.0004	0.0004	0.0004	0.0004
g/m³	Nickel - Dissolved	0.0004	0.0004	0.0004	0.0007
g/m³	Nitrate - Nitrogen - Add P1859 Filtration	0.76	0	0.13	0.02
	pH	7.7	6.8	7	6.6
g/m³	Potassium - Dissolved	3.12			
	Sample Filtration	Completed	Completed	Completed	Completed
g/m³	Sodium - Dissolved by OES	21.5	36.6		80.5
g/m³	Sulphate - Add P1859 Filtration	18.2			
g/m³	Suspended Solids - Total	9			
g CaCO3/m³	Total Hardness by OES requires Ca and Mg by ICPOES	64			
g/m³	Total Non-Purgeable Organic Carbon	4.7			
g/m³	Total Phenolics	0.04			
g/m³	Volatile Fatty Acids	4.9			
g/m³	Zinc - Dissolved	0.002			
	Unscheduled tests (if present)				

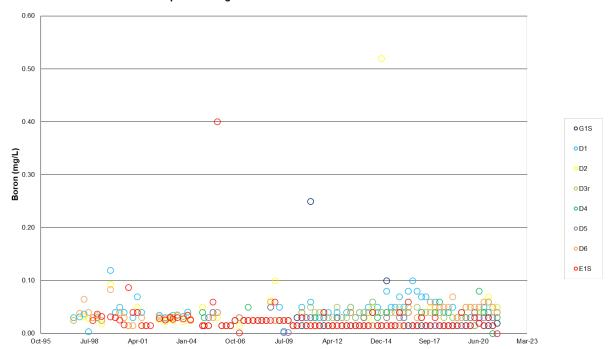
APPENDIX D HISTORICAL RESULTS GRAPHS



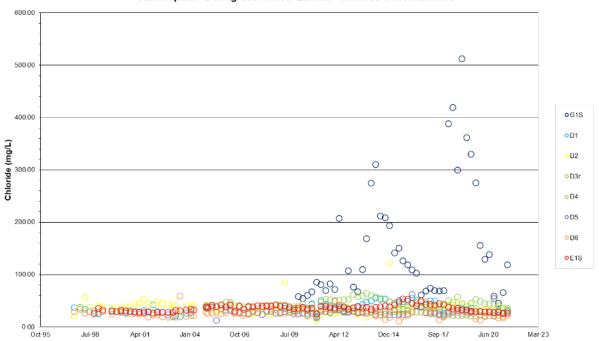




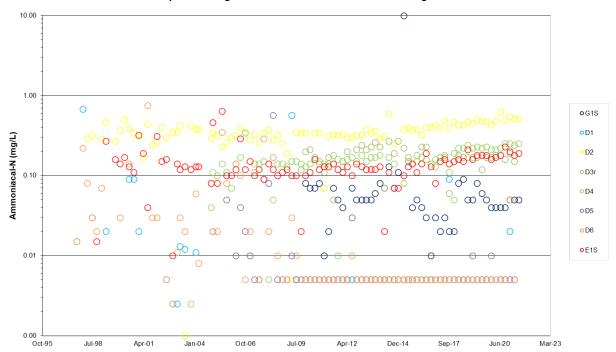
Sand Aquifer Downgrade of New Landfill - Boron Concentrations



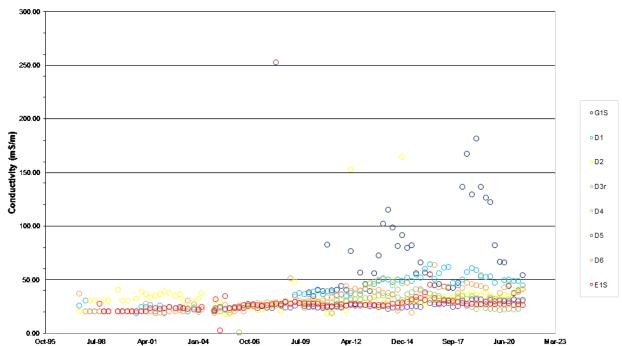
Sand Aquifer Downgrade of New Landfill - Chloride Concentrations



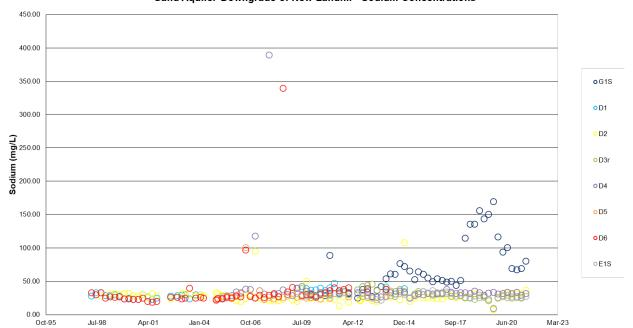
Sand Aquifer Downgrade of New Landfill - Ammoniacal-Nitrogen Concentrations



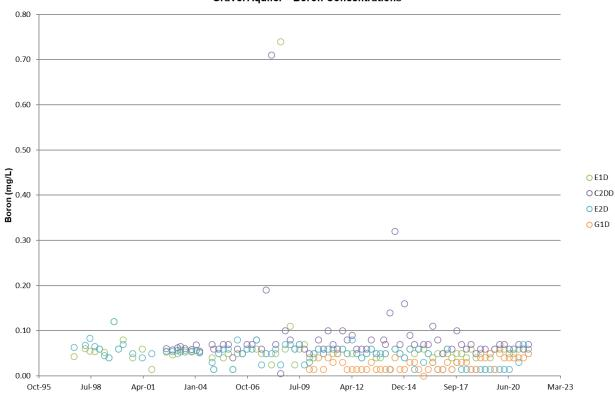
Sand Aquifer Downgrade of New Landfill - Conductivity Levels



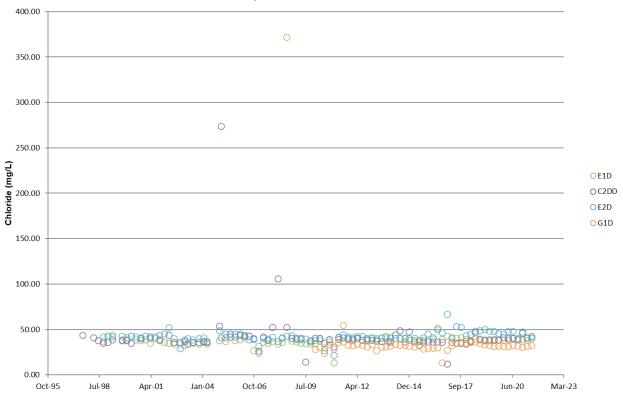
Sand Aquifer Downgrade of New Landfill - Sodium Concentrations

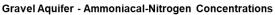


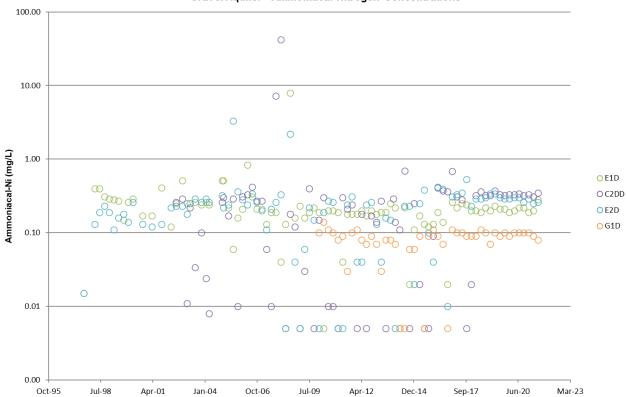
Gravel Aquifer - Boron Concentrations



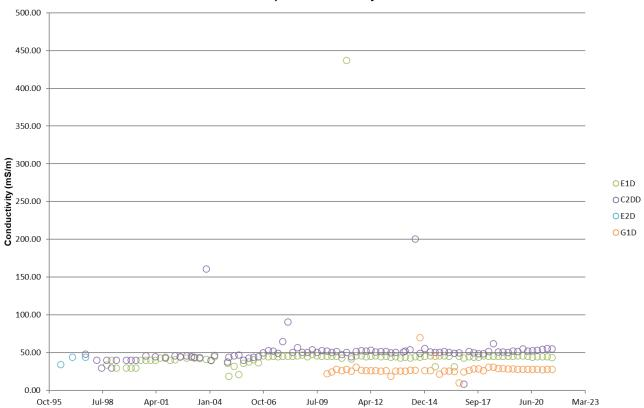
Gravel Aquifer - Chloride Concentrations



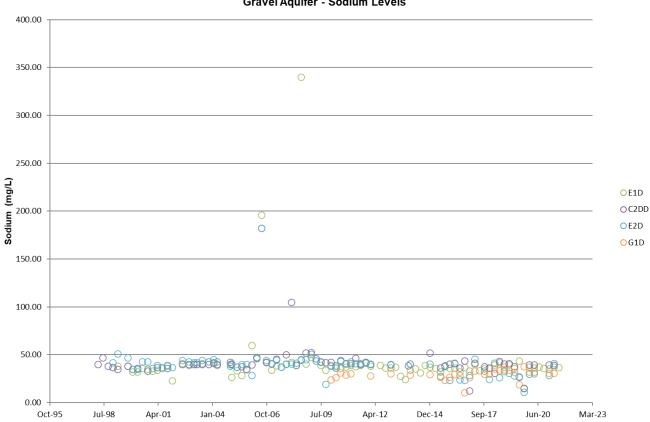




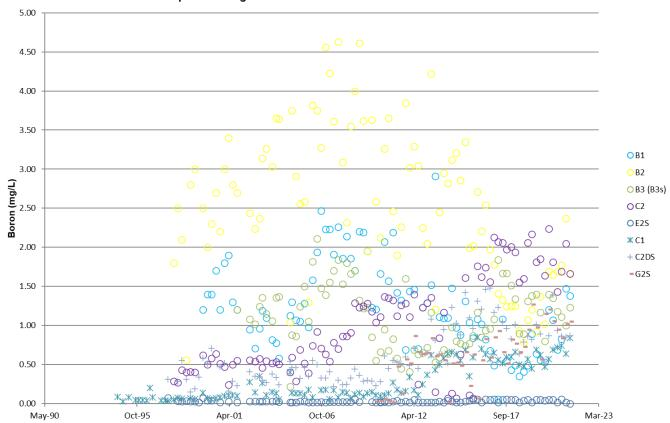
Gravel Aquifer - Conductivity Levels



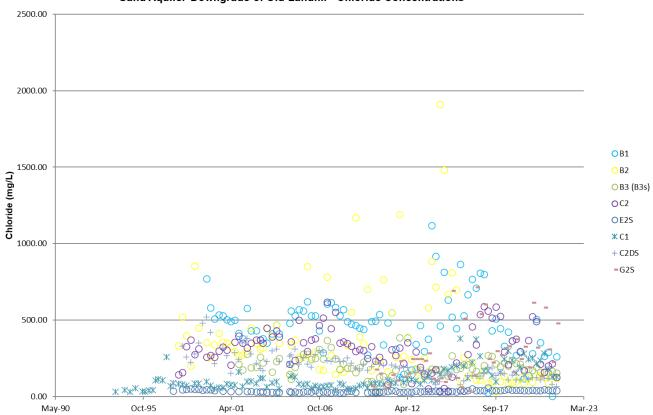
Gravel Aquifer - Sodium Levels



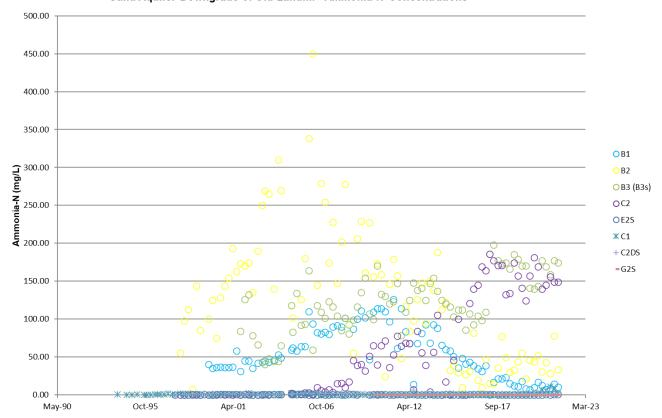
Sand Aquifer Downgrade of Old Landfill - Boron Concentrations



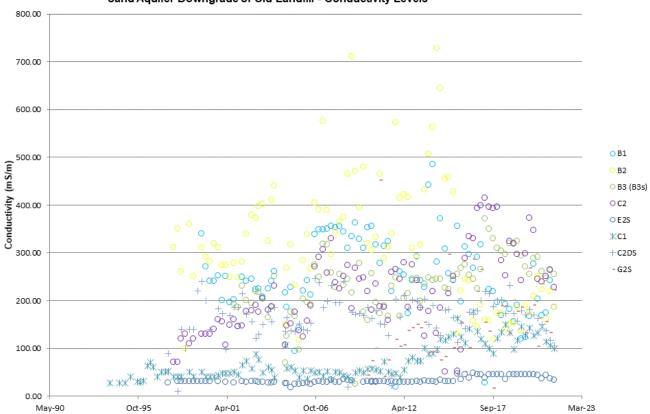




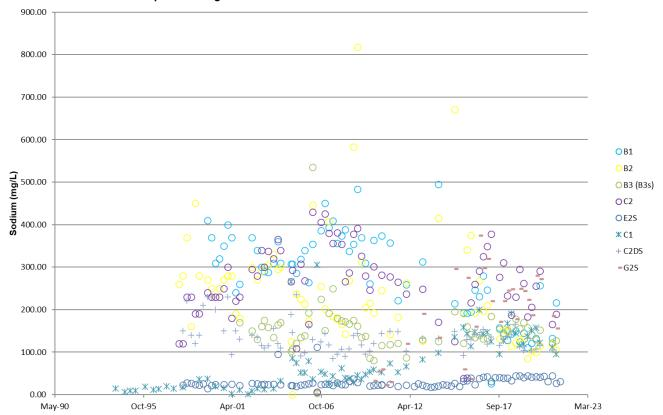
Sand Aquifer Downgrade of Old Landfill - Ammonia-N Concentrations



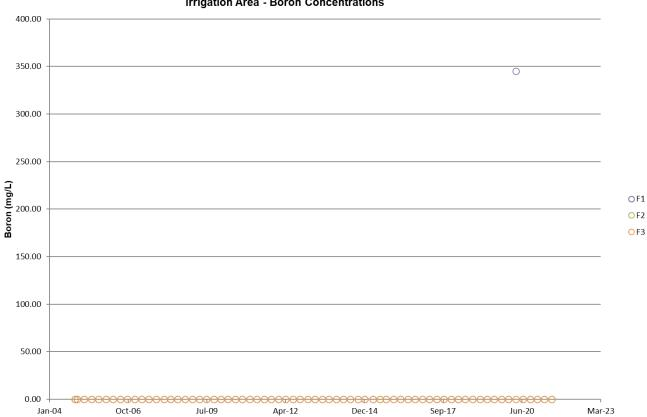




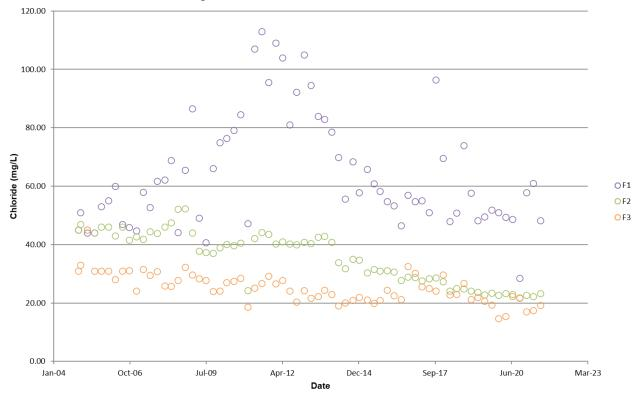
Sand Aquifer Downgrade of Old Landfill - Sodium Concentrations

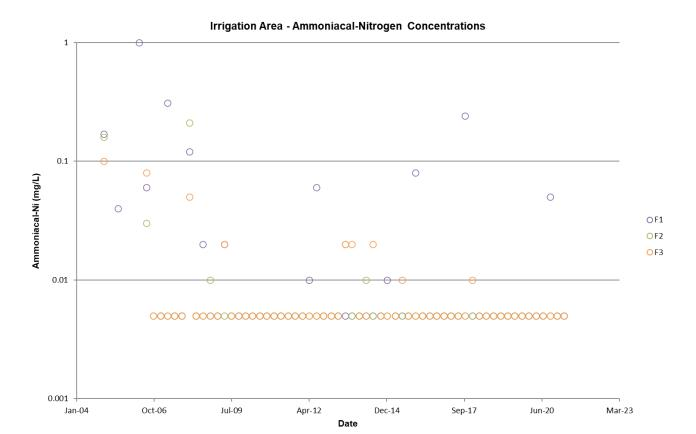


Irrigation Area - Boron Concentrations

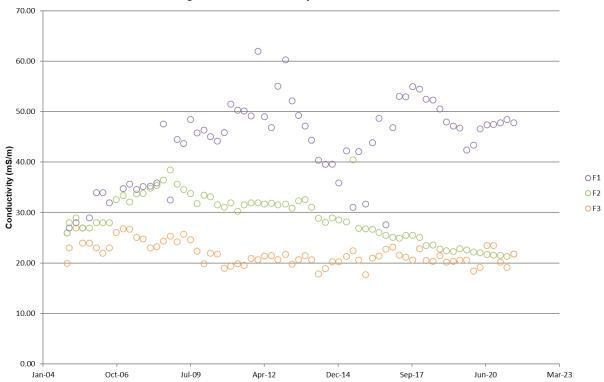




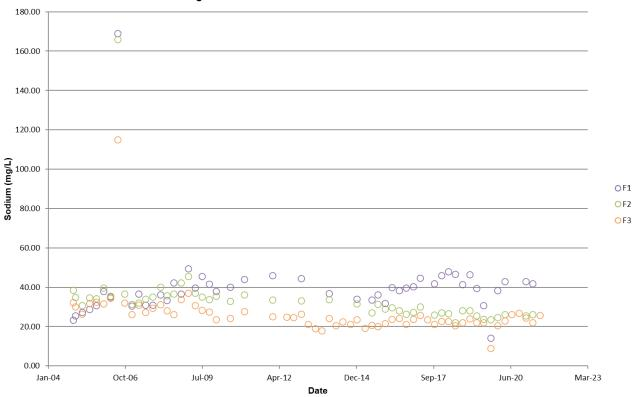




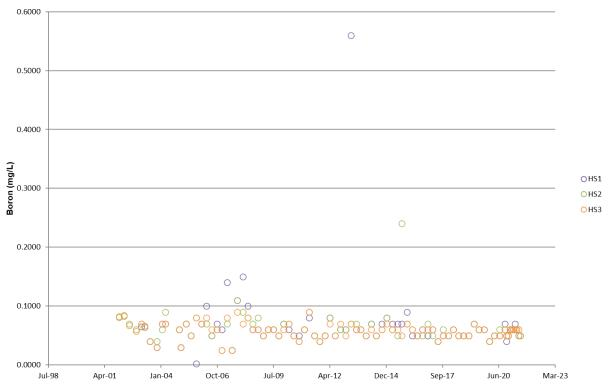




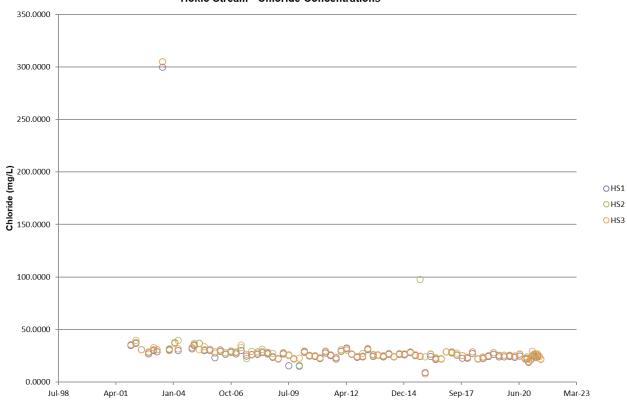
Irrigation Area - Sodium Concentrations



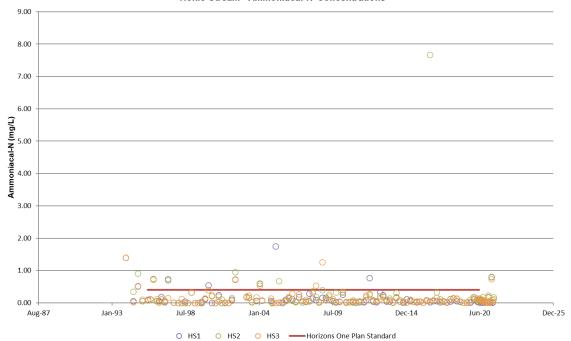
Hokio Stream - Boron Concentrations



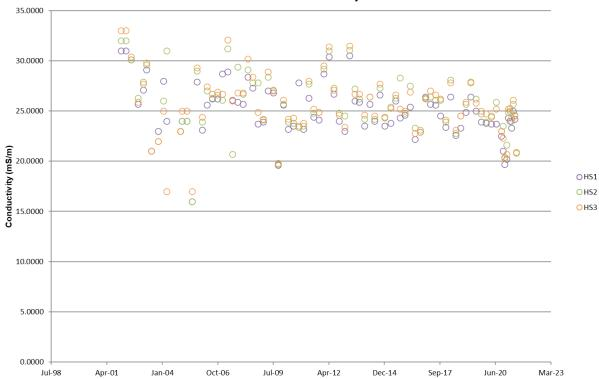




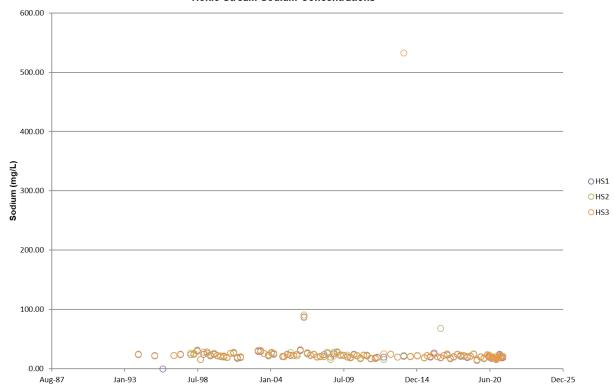




Hokio Stream - Conductivity







APPENDIX E GAS SAMPLING RESULTS AT GW BORES FOR JULY 2021

Date	Time	Bore	Methane (CH4)	Carbon Dioxide (CO2)	Hydrogen Sulphide (H2S)	Oxygen (O2)	Air temperature °C
9/06/2021	13:05	B3s	0	0	0	20.6	20
13/07/2021	9:34	B1	0.21	0.13	0	20.6	
13/07/2021	9:36	B2	0	0.08	0	17.7	7
13/07/2021	9:38	B3s	0.1	0.05	0	21	7
13/07/2021	9:39	C1	0.19	0.07	0	18.9	10
13/07/2021	9:41	C2	0.11	0.05	0	21	7
13/07/2021	9:42	C2dd	0.03	0.04	0	20.7	7
13/07/2021	9:43	C2ds	0	0.06	0	20.7	7
13/07/2021	9:44	D1	0.1	0.06	0	21.3	11
13/07/2021	9:46	D2	0.03	0.05	0	20.9	10
13/07/2021	9:51	D6	0.55	0	0	20.4	10
13/07/2021	9:55	E2s	0.05	0.11	0	20.9	6
13/07/2021	9:59	E2s	0.05	0.11	0	20.9	6
13/07/2021	10:00	E2d	0.05	0.11	0	20.9	6
13/07/2021	10:01	F3	0.03	0	0	21	10
13/07/2021	10:12	G2s	0.44	0.13	0	20.9	10
14/07/2021	9:49	D4	0	0.08	0	21	5
14/07/2021	9:50	D5	0	0	0.05	21.2	7
14/07/2021	9:53	E1d	0	0.02	0	20.1	5
14/07/2021	9:54	E1s	0	0.03	0	20.2	5
14/07/2021	10:05	F1	0	0.03	0	21.1	10
14/07/2021	10:07	F2	0	0.05	0	20.9	7
14/07/2021	10:09	G1d	0	0.02	0	20.7	5
14/07/2021	10:11	G1s	0	0.02	0	20.9	5
14/07/2021	10:14	Xs1	0	0.11	0	20.6	10
14/07/2021	10:15	Xs2	0.19	0.22	0	20.1	10
14/07/2021	10:16	Xd1	0	0.06	0	20.6	10



CREATING COMMUNITIES

Communities are fundamental. Whether around the corner or across the globe, they provide a foundation, a sense of belonging. That's why at Stantec, we always **design with community in mind**.

We care about the communities we serve—because they're our communities too. We're designers, engineers, scientists, and project managers, innovating together at the intersection of community, creativity, and client relationships. Balancing these priorities results in projects that advance the quality of life in communities across the globe.

New Zealand offices:

Alexandra, Auckland, Balclutha, Christchurch, Dunedin, Gisborne, Greymouth, Hamilton, Hastings, Napier, Nelson, Palmerston North, Queenstown, Tauranga, Wellington, Whangārei

Stantec

118 Fitzherbert Avenue, Palmerston North 4410
PO Box 13-052, Armagh, Christchurch, 8141
New Zealand: +64 6 357 4034 | www.stantec.com

